F. No. N-11011/11/2019-HFA-III-UD (E. File 9060138) Government of India Ministry of Housing & Urban Affairs (HFA Directorate)

Nirman Bhawan, New Delhi, Dated: 8th March, 2019

OFFICE MEMORANDUM

Subject: Minutes of the 43rd meeting of the Central Sanctioning and Monitoring Committee (CSMC) for Pradhan Mantri Awas Yojana (Urban) -Housing for All.

The undersigned is directed to forward herewith a copy of the minutes of the 43rd meeting of the Central Sanctioning and Monitoring Committee (CSMC) for Pradhan Mantri Awas Yojana (Urban) -Housing for All Mission held on 25.02.2019 at New Delhi with Secretary, Ministry of Housing & Urban Affairs in chair, for information and necessary action.

Encl: As above

(S.C. Jana) Dy. Secretary to the Govt. of India Tel: 011- 23061206

Τo,

Members of the CSMC as follows:

- 1. Secretary, Ministry of Housing & Urban Affairs, Nirman Bhavan, New Delhi
- 2. Secretary, Department of Expenditure, Ministry of Finance, North Block, New Delhi.
- 3. Secretary, Ministry of Social Justice and Empowerment Shastri Bhavan, New Delhi.
- 4. Secretary, Department of Health and Family Welfare, Nirman Bhawan, New Delhi.
- 5. Secretary, Department of Financial Services, Ministry of Finance.
- 6. Secretary, Ministry of Labour & Employment, Shram Shakti Bhawan, New Delhi
- 7. Secretary, Ministry of Minority Affairs, Paryavaran Bhawan, New Delhi
- 8. Addl. Secretary (Housing), M/o HUA, Nirman Bhawan, New Delhi
- 9. Joint Secretary (NULM), MoHUA. Nirman Bhawan, New Delhi
- 10. Joint Secretary and Financial Adviser, Ministry of HUA, Nirman Bhavan, New Delhi.
- 11. Mission Director (Smart Cities), MoHUA.
- 12. Joint Secretary & Mission Director -in charge of HFA, MoHUA

Copy to:

- i. The Principal Secretary, Municipal Administration & UD, Govt of Andhra Pradesh, Room 105, L- Block AP Secretariat, Hyderabad, 500022
- ii. The Secretary, Deptt of LSG(UA), Govt. of Kerala, Room No 127, 1st floor, North Block, Govt Secretariat, Thiruvananthapuram.
- iii. The Principal Secretary, Urban Development and Housing Department, State Government of Bihar, Vikash Bhavan, Mailey Road, New Sectt. Patna-15
- iv. The Principal Secretary, Deptt of Urban Development, Govt. of Chhatisgarh, Block-D, 4th Floor, Nai Raipur 492002, Chhatisgarh.
- v. The Principal Secretary(UD), Govt. of Jharkhand, HEC Project Bldg. Room No.412, 4th Floor, Dhurva Ranchi-834004, Jharkhand.

- vi. The Principal Secretary Urban Local Bodies Department, New Civil Secretariat, Government of Haryana, Sector 17, Chandigarh 160017.
- vii. The Principal Secretary (UD), Govt. of Manipur, Secretariat, Imphal 795001, Manipur.
- viii. The Principal Secretary (Urban Development & Environment), Government of Madhya Pradesh, Ballabh Bhawan, Mantralaya, Bhopal -462016.
- ix. The Commissioner & Secretary, Urban Affairs Department, Government of Meghalaya, Secretariat, Shillong 793001.
- x. The Principal Secretary, Deptt of Urban Development, UT Govt. of Puducherry, Secretariat, Puducherry 605001.
- xi. The Additional Chief Secretary & Mission Director (HFA), Govt of Rajasthan, Department of Urban Development, Housing and Local Self Government, Room No. 2207, IInd Floor, Main Building, State Secretariat, Jaipur-302005
- xii. The Additional Chief Secretary, Department of Housing & Urban Development, Government of Gujarat, 14th Block, 9th Floor, Sachivalaya, Gandhinagar.382010, Gujarat.
- xiii. The Secretary (Housing), Govt. of Karnataka, Room No.213, 2nd Floor, Vikas Sauda, Dr. B.R. Ambedkar Road, Bangalore -560001
- xiv.The Director(Housing) Ex-officio Director (Housing) cum Joint Secretary to Govt. Housing and Urban Development Department, Government of Odisha, State Secretariat, Annex – B, Bhubaneswar-751001.
- xv. The Secretary, Urban Development 10, Ashoka Marg, Lucknow- 226001 Government of UP Navchetna Kendra,
- xvi.The Secretary to Government, H &UD Department, Govt. of Tamil Nadu, Secretariat, Chennai-600009
- xvii. The Principal Secretary (Housing, Government of Maharashtra Room No 425, 4th Floor, Mantralaya, Mumbai-400032.

Copy also to:

- 1. CCA, M/o (HUA)
- 2. General Manager (Projects), HUDCO, India Habitat Centre, Lodhi Road, New Delhi 110003
- Executive Director, BMTPC, Core 5A, India Habitat Centre, Lodhi Road, New Delhi 110003
- 4. Director-(HFA-I)/ Director (HFA-IV)/Director (HFA-V), M/o HUA
- 5. Director (IFD), M/o HUA
- 6. Director, NBO.
- Dy. Chief MIS, HFA Mission Directorate, New Delhi with a request to upload it on M/o HUA website immediately.
- 8. PMU, HFA Mission Directorate, New Delhi
- 9. Under Secretary-HFA-1/HFA-4/HFA-5
- 10. Section Officer-HFA-1/HFA-3/HFA-4/HFA-5
- 11. Asst. Accounts Officer (JNNURM/RAY/HFA).

(S.C. Jana) Dy. Secretary to the Govt. of India Tel: 011- 23061205

Table of Contents

Sr No.	Contents	Page Number					
1	Confirmation of the minutes of the 42 nd meeting of CSMC under PMAY (U) held on 30.1.2019 (Agenda 1)						
2	Consideration for Central Assistance for 09 BLC (New) and 07 AHP projects submitted by Andhra Pradesh (Agenda-2)						
3	Consideration for Central Assistance for 19 BLC (New) projects submitted by the State of Kerala (Agenda 3)	4					
4	Consideration for Central Assistance for 10 BLC (New) projects submitted by State of Assam (Agenda 4)	5					
5	Consideration for Central Assistance for 18 BLC (New) projects submitted by the State of Bihar (Agenda 5)	7					
6	Consideration for Central Assistance for 65 BLC (New) (46 on valid Patta land and 19 on Abadi Land) and 01 AHP projects submitted by State of Chhattisgarh (Agenda 3)	8					
7	Consideration for Central Assistance for 02 AHP projects submitted by State of Jharkhand (Agenda-7)						
8	Proposal for revision of AHP projects sanctioned earlier by CSMC for the State Government of Jharkhand						
9	Consideration for Central Assistance for 05 AHP, 02 ISSR, 05 BLC (New) and 05 BLC (Enhancement), projects submitted by the State of Haryana (Agenda 9)						
10	Consideration for Central Assistance for 1 BLC (New) project submitted by the State of Manipur (Agenda 10)						
11	Consideration for Central Assistance for 47 BLC (New) projects submitted by the State of Madhya Pradesh (Agenda 11)	16					
12	Consideration for Central Assistance for 6 BLC (New) and 7 BLC (Enhancement) projects submitted by the State of Meghalaya (Agenda 12)	17					
13	Consideration for Central Assistance for 7 BLC (New) projects submitted by UT of Puducherry (Agenda 13 & 14)	18					
14	Consideration for Central Assistance for 26 BLC (New), 18 BLC (Enhancement) projects and 03 AHP projects submitted by State of Rajasthan (Agenda 15)	19					
15	Consideration for Central Assistance for 28 AHP and 122 BLC projects submitted by the State of Gujarat (Agenda 16)	21					
16	Revision/modification in project parameters (number of houses/project cost/central assistance) in respect of 2 AHP projects and 1 BLC project submitted by the State of Gujarat (Agenda 17)						
17	Consideration for Central Assistance for 42 BLC(New) and 63 AHP projects submitted by State of Karnataka (Agenda 18)	24					

18	Consideration for Central Assistance for 38 BLC(N) projects submitted by State of Odisha (Agenda 19)	25
19	Consideration for Central Assistance for 354 BLC (N), 60 BLC (E) and 4 AHP (2 AHP on Govt land and 2 AHP on Private land) projects submitted by State of Uttar Pradesh (Agenda 20 & 25)	27
20	Consideration for Central Assistance for 10 AHP and 34 BLC (New) projects submitted by the State of Tamil Nadu (Agenda 21)	29
21	Proposal for Revision of DUs curtailed in 103 BLC (New Construction) projects under PMAY(U) as approved by CSMC in its 38 th meeting for the State of Jharkhand -	31
22	Proposal for consideration of HFAPoAs for Andhra Pradesh, Bihar and Uttar Pradesh (Agenda 23)	31
23	Consideration for Central Assistance for 03 ISSR, 20 AHP, 26 AHP (PPP) and 199 BLC (New) projects submitted by State of Maharashtra (Agenda 24)	34
24	Consideration of Central Assistance for 02 AHP (PPP) projects submitted by State of Maharashtra (Agenda 26)	36
25	Ratification of compliances for 11 AHP (PPP) projects of Maharashtra approved in-principle in 34 th , 35 th , 36 th , 38 th and 39 th CSMC (Agenda 27)	36
26	Compliance to the observations made by the CSMC for AHP projects for 30,000 houses at Solapur, Maharashtra sanctioned in 24 th CSMC meeting held on 24 th July 2017 (Agenda 28)	38
27	GENERAL OBSERVATIONS	

Minutes of the 43rd meeting of the Central Sanctioning and Monitoring Committee (CSMC) under Pradhan Mantri Awas Yojana (Urban) - Housing for All Mission held on 25thFebruary, 2019.

The 43rdmeeting of the Central Sanctioning and Monitoring Committee (CSMC) under Pradhan Mantri Awas Yojana (Urban) [PMAY (U)] was held on 25th February, 2019 at 02.30 p.m. in the Conference Room, Nirman Bhawan, New Delhi, with Secretary, Ministry of Housing and Urban Affairs in Chair. The list of participants is at **Annexure-I**.

2. At the outset, the Secretary, Ministry of Housing & Urban Affairs (MoHUA) welcomed the participants/representatives from the State Governments, participants/officers of the Ministry and other Departments. Following observations were reiterated for compliance by all State/UTs Governments.

- i. Many State/UTGovernments are still not furnishing the Monthly Progress Reports (MPRs) through online mode. It was reiterated that only Online Monthly Progress Reports of all projects sanctioned under PMAY (U) should be uploaded on the PMAY(U)-MIS by 10th of every month.
- ii. CSMC is an apex Committee under Chairmanship of Secretary, MoHUA. The Principal Secretary/Secretary/Mission Director looking after the PMAY(U) matters in the State/UT Governments should participate in the CSMC meetings. States/UTs should avoid deputing only Junior officials/Consultants etc.to attend CSMC meeting(s) as they may not have required information on policy level decisions and interventions required at the State/UT Government level.Henceforth, no project proposals will be considered in the absence of concerned Principal Secretary/Secretary/Mission Director in charge of PMAY (U) in the States/UTs.
- iii. With regard to unspent balance available with the State Governments, it was reiterated that para 14.7 of the PMAY (U) scheme guidelines allow State Governments to utilize the fund for other ongoing sanctioned projects of PMAY(U). Similarly, in spite of the fact that fund is available with a State Government in respect of a sanctioned project, each project may be taken as a standalone project and thus Central Assistance may be released accordingly.
- iv. With respect to SLTC and CLTCs, States/UTs were advised to engage qualified and efficient professionals as per the capacity building financial guidelines and norms. This will help States/UTs deliver quality output in PMAY (U) activities and monitoring.
- v. Logo of the PMAY (U) scheme may suitably be displayed in all houses constructed with Central Assistance under PMAY (U).
- vi. The role of Banks/financial institutions is extremely useful in extending benefit of CLSS scheme to the beneficiaries. The developers have also been requesting for continuous support of the CLSS component under PMAY (U) to encourage beneficiaries to own their houses. National Housing Bank and HUDCO may formulate a plan and take appropriate timely action in order to extend CLSS benefits to the intended beneficiaries.

Integration of CLSS progress in NHB and HUDCO with PMAY (U)-MIS may be explored.

vii. Due to enforcement of Model Code of Conduct likely to be enforced in March 2019 till the General Election is over, there will not be any new sanction of houses/projects under PMAY (U). However, proposal for rectification, modification, change in number etc. will be taken up as per proposals received from the State/UT Governments

3. Thereafter, Joint Secretary and Mission Director (HFA) introduced the agenda for the meeting. The agenda items also form part of the minutes. The item-wise minutes are recorded as follows:

1 Confirmation of the minutes of the 42ndmeeting of CSMC under PMAY (U) held on 30.1.2019 (Agenda 1)

The minutes of the **42nd meeting of CSMC** under PMAY (U) held on 30.1.2019 were confirmed with slight amendments suggested in **Annexure-II-B**(in respect of BLC projects of Andhra Pradesh) of the Minutes.

2	Consideration	for	Central	Assistance	for	09	BLC	(New)	and	07	AHP
2	projects submi	tted l	by Andhr	a Pradesh (A	geno	da-2))				

A. Basic Information:

The proposal for consideration of CSMC was for Central Assistance for 09 BLC (New) and 07AHP projects under PMAY(U) submitted by State Government of Andhra Pradesh. The salient details of the proposal are as under:

	No. of Total No. No. of Central State and Bonoficiary Appraisal						
	Projects (cities)	of houses proposed			ULB share	contribution	by SLAC / approval of SLSMC
BLC (N)	09(06 & 03 UDAs)	5,050	5,050	7,575.00	4,629.50	4,629.50	19.02.2019/
АНР	07(04 & 03 UDAs)	105,568	105,568	158,352.00	384,515.59 incl infra	378,596.85	23.02.2019

B. Additional information given by the State:

i.	The demand survey is complete in all the 111 HFA Mission Cities. The total demand of
	houses is 13.81 lakh.
 11.	2,76,250 BLC beneficiaries and 3,57,806 AHP beneficiaries have been attached in
	PMAY(U)-MIS. Further, 158 projects under AHP and 1,19,351 houses under BLC have

	been geo-tagged.
 111.	Progress:
	BLC: Out of 5,25,705 houses approved, work order has been issued for 2,61,467
	houses. 78,688 houses have been completed and 54,850 houses are in progress.
	AHP: Out of 5,95,913 houses approved, 88,760 houses have been completed and
	2,79,165 houses are in progress.
iv.	The Government has fixed a target of 4.00 lakh houses for completion by the end of FY
	2018-19. About 2.5 lakh more houses will be completed by March, 2019
v.	State Government has fixed a target for sanctioning 7.10 lakh houses in the FY 2018-19
	with budgetary provision of Rs. 7599.30 crore for PMAY (U).
vi.	SLTC is fully functional. CLTCs for all ULBs are operational.
vii.	Out of the six mandatory conditions, three have been complied with and the
	remaining three are in active consideration by the State Government.
viii.	Shearwall technology using modular formwork will be used in AHP projects.
ix.	All the JnNURM houses will be occupied by March, 2019

C. **CSMC observations:**

i.	As per Desk Scrutiny report, proposed designs and dimension of AHP houses are not in
	conformity of the National Building Code (NBC) norms. The State must ensure that
	NBC norms about size of rooms for all projects are complied with. For villages under
	UDAs, State Government's notifications are to be submitted.
 11.	State Government should ensure land ownership rights and clear patta title of the eligible
	beneficiaries under BLC component of PMAY (U). Beneficiary participation through
	their contribution must be ensured in all projects.
 111.	Geo-tagging of houses is very slow. State government may ensure that all houses in
	progress are geo-tagged at the earliest.
iv.	In case of AHP project at Machilipatnam, it was advised that the Government Order
	notifying the area under the ULB may be sent.
v.	The HFAPoAs for all theremaining cities should be submitted by the State after
	validation by SLNA and approval of SLSMC at the earliest.
vi.	Utilization Certificates for Rs 9.30 crore under JNNRUM and Rs 16.44 crore under RAY
	are pending. State should expedite submission of pending UCs without any further
	delay.Refund of Rs. 31.82 crore excess funds under JnNURM may also be expedited.
vii.	State Government must ensure allotment of 5,203 unoccupied houses under JnNURM
	and 204 houses under RAY without any further delay. Allotment of DHP houses at
	Nellore as per modified guidelines may be done without any further delay.
V111.	Out of 11,21,619 houses sanctioned earlier, beneficiaries attached with valid Aadhaar are
	6,31,836. State should expedite all MIS entries and beneficiaries attachment. In no case
	second instalment of Central Assistance will be considered for release unless
	beneficiaries are attached in PMAY(U)-MIS.
ix.	First instalment for AHP projects will be released on confirmation by State
	Government about selection of Developer for the projects and that the work order has
	been issued.

D. CSMC Decision:

After deliberations, the CSMC approved Central Assistance in the proposed projects submitted by the State of Andhra Pradesh and recommended for release of first instalment of the Central Assistance as under:

					Rs. in lakh
Component	No. of Projects	No. of EWS houses	Central Assistance	1 st instalment (40 %) of Central	Condition(s), if any, for release of 1 st instalment
	110jeets	nouses	11001010100	Assistance	Telease of T histainent
BLC (New)	09	5,050	7,575.00	3,030.00	Aadhaar seeded beneficiary entries in MIS of PMAY (U).
AHP	07	105,568	158,352.00	63,340.80	On receipt of compliance as per para 2C (ix)

Project-wise details are given at Annexure II A and II B.

3 Consideration for Central Assistance for 19 BLC (New) projects submitted by the State of Kerala (Agenda 3)

A. Basic Information:

The proposal under consideration of CSMC was for Central Assistance for 19 BLC (New) projects submitted by the State of Kerala. The salient details of the proposal are as under:

	Projects			Assistance (Rs. in lakh)	and	contribution (Rs. in lakh)	
BLC (New)	19(19)	4194	4194	6291.00	10,485	N11	14.02.2019/ 22.02.2019

B. Additional information given by the State:

1.	The demand for housing is 2.20lakh houses.
ii.	53,342 houses have been Geo-tagged under PMAY (U).
 111.	Social audit has been started in 9 ULBS.
iv.	Progress: BLC: Out of 82,487 houses sanctioned, 36,483 houses are in various stages of construction and 13,253 houses have been completed. 35,000 more houses will be completed by March, 2019.
v.	Houses constructed under the JnNURM and RAY projects will be occupied by March, 2019.
vi.	Out of total 411 projects, 330 projects have been uploaded on PMAY(U)-MIS.
vii.	UCs for about Rs. 85 crore under PMAY (U) will be submitted soon.

C. CSMC observations:

•	HI 0 1 11	11 1		
1.	The State should	expedite the cons	truction of already	sanctioned houses.

ii.	Infrastructure services such as individual water, sanitation and electricity connections				
	needs to be ensured by the State.				
 111.	State Government should ensure timely uploading of online monthly progress report(s)				
	of all projects under PMAY (U).				
iv.	The State should ensure that the design and construction of houses are disaster resilient				
	and the specifications conform to IS/ NBC norms.				
v.	Out of 1,07,642 houses sanctioned earlier, beneficiaries attached with valid Aadhaar are				
	70,538. State to expedite all MIS entries and beneficiary attachment.				
vi.	Utilization Certificates for Rs.48.94 crore under PMAY (U), Rs. 84.81 crore under				
	JnNURM and Rs. 14.28 crore under RAY are pending. State should				
	expedite submission of pending UCs. Excess ACA of Rs. 38.56 crore under JnNURM				
	lying with the State Government may be refunded at the earliest.				

After deliberations, the CSMC approved Central Assistance in the proposed projects submitted by the State of Kerala and recommended for release of first instalment of the Central Assistance as under:

					Rs. in lakh
Component	No. of Projects	No. of EWS houses	Central Assistance	1 st instalment (40 %) of Central Assistance	Condition(s), if any, for release of 1 st instalment
BLC (New)	19	4,194	6291.00	2516.40	Aadhaar seeded beneficiary entries in MIS of PMAY (U).

Project-wise details are given at Annexure III.

1	Consideration for Central Assistance for 10 BLC (New) projects submitted
4	by State of Assam (Agenda 4)

A. Basic Information:

The proposal for consideration for CSMC was for Central Assistance for 10 BLC (New) projects submitted by the State of Assam. The salient details of the proposal are as under:

Component	Projects	of houses	No. of EWS houses	Assistance (Rs. in lakh)	share	Beneficiary contribution (Rs. in lakh)	Appraisal SLAC	of by / of
BLC (N)	10(10)	1419	1419	2128.50	0.00	993.06	14.11.2018/ 17.11.2018	

B. Additional information by the State:

i.	Demand Assessment has been completed in 97 approved cities under HFA
 11.	The total housing demand in the State is around 2,18,780. Validation is in progress.
 111.	23 numbers of HFAPoAs and AIPs are being submitted for approval by the Ministry.

	Preparation for the remaining HFAPoA is in progress and these will be submitted soon.
iv.	Locally available materials and Assam type design house construction will be done which
	is prevalent in north-eastern region.
v.	Out of 57,154 BLC (N) houses approved, 55,870 beneficiaries have been attached in PMAY(U)-
	MIS. It was informed that exemption for Aadhaar for BLC beneficiaries may be considered.
vi.	Mandatory conditions except non-agriculture land permission have been achieved.
vii.	100% payment through DBT/PFMS is being done.
viii.	Progress:
	BLC(N): Out of 57,154 houses approved, work order has been issued for 43,537 houses,
	25,453 houses are in progress and 36 houses are completed.
ix.	JNNURM: There are 108 non-occupied houses which will be allotted soon.

C. CSMC observations:

i.	The participation of Guwahati Municipal Corporation in the implementation of PMAY
	(U) is not encouraging. There should be pro-active role of the municipality in execution
	of sanctioned projects.
ii.	The progress of completion of sanctioned projects is very poor. The projects sanctioned
	in the years 2016 and 2017 should have been completed by now. State to expedite
	completion of houses and report to the Mission Directorate at the earliest.
 111.	The progress of CLSS in the State is very less. HUDCO and NHB to pursue with the
	banks in the State and sort out the issue.
iv.	The NBC norms for construction of houses must be ensured keeping in view the
	disaster vulnerable region.
v.	State Government may ensure clear land title of the beneficiary under PMAY (U). State
	Government may also consider contributing its share in the projects.
vi.	Utilization Certificates of Rs. 65.02 crore is pending under PMAY (U). State to expedite
	submission of pending UCs.
vii.	Out of 57,154 houses sanctioned earlier, beneficiaries attached with valid Aadhaar are
	only 245 and rest are attached with any other ID proof. State Government may consider
	organising camps for Aadhaar enrolment in the State at the earliest.
viii.	JNNURM: The State should expedite allotment of un-occupied houses to the eligible
	beneficiaries by March, 2019 and also furnish pending UCs immediately.

D. CSMC Decisions:

In view of the above, the CSMC approved Central Assistance and recommended for release of first instalment of the Central Assistance for the State of Assam as under:

Component	No. of	No. of	Central	1st instalment (40	Condition(s), if any, for release
-	Projects	EWS	Assistance	%) of Central	of 1 st instalment
		houses	(Rs. in lakh)	Assistance	
				(Rs. in lakh)	
BLC (New)	10	1,419	2,128.50	851.40	Aadhaar/Aadhar Enrolment seeded
					beneficiary entries in MIS of
					PMAY (U).

Project-wise details are given at **Annexure IV.**

5 Consideration for Central Assistance for 18 BLC (New) projects submitted by the State of Bihar (Agenda 5)

A. Basic Information:

The proposal under consideration of CSMC was for Central Assistance for 18 BLC (New) projects submitted by the State of Bihar. The salient details of the proposal are as under:

(Rs. in lakh)

Component	Projects		Assistance	State	contribution	Date of Appraisal by SLAC / approval of SLSMC
BLC (New)	18(18)	10,084	15,126.00	5,042.00	36 9/16 2017	20.02.2019/ 27.02.2019

B. Additional information given by the State:

i.	Demand survey in 140 approved HFA cities/towns is in progress. As on date, validated
	demand is 5,04,893 houses.
 11.	Out of 2,29,454 BLC houses approved, 1,54,088 beneficiaries have been attached in
	PMAY (U)-MIS. Further, 51,815 houses have been geo-tagged.
iii.	Except Model Tenancy law, all mandatory reforms have been achieved.
iv.	HFAPoAs for 41 ULBS have been submitted, rest are in progress.
v.	Progress: Out of 2,29,454 houses sanctioned, work order has been issued for 86,947
	houses, 56,264 houses are at different stages of construction and 8,575 houses have been
	completed.
vi.	CLSS: 2192 beneficiaries have availed interest subsidy.
vii.	All the houses under JnNURM and RAY will be completed and occupied by March,
	2019.
viii.	About 25-30 thousand more houses will be completed by March, 2019.

C. CSMC observations:

i.	The State needs to develop housing projects under AHP and ISSR verticals of PMAY(U)
	as well. Further, houses construction may be expedited.
 11.	Online Monthly Progress Report(s) is not being uploaded on time. The State should
	ensure timely uploading of MPR online.
iii.	It was clarified that para 14.7 of the PMAY (U) scheme guidelines allow State
	Governments to utilize the fund for other ongoing sanctioned projects of PMAY(U) in
	case of unspent balance available with the State Governments.
iv.	The focus of State Government should now be execution of sanctioned projects so as to
	avoid cost overrun. Further geo-tagging of houses may be ensured for all sanctioned
	projects.
v.	Adequate infrastructure such as individual water, sanitation and electricity connections

needs to be ensured by the State.
vi. Utilization Certificates for Rs 26.73 cr. is pending under PMAY (U). State should
expedite submission of pending UCs.
vii. MIS entry of all beneficiaries with valid Aadhaar be expedited to enable the Ministry to
release balance of first instalment of Central Assistance to the State Government.
State Government may also ensure that MIS entry is complete before seeking
2 nd instalment of Central Assistance in respect of sanctioned projects.
viii. JnNURM and RAY: 213 houses under JnNURM and 3,936 houses under RAY are
reported as not-started. Further, all unoccupied houses may be occupied by March,
2019. UCs of Rs. 28.84 crore under JnNURM and Rs. 80.94 crore under RAY may be
submitted immediately.Excess Central Assistanceof Rs. 43.13 crore under JnNURM
may be refunded immediately.
ix. The State Government is to submit the copy of the SLSMC Minutes at the earliest.

After deliberations, the CSMC approved Central Assistance and recommended for release of first instalment of Central Assistance for the State of Bihar as under:

Componen	t No. of Projects	EWS)of Central Assistance	Condition(s), if any, for release of 1 st instalment of Central Assistance
BLC (New)	18(18)	10,084	15,126.00		Aadhaar seeded beneficiary entries in MIS of PMAY (U) and compliance of 5C(ix) above

Project-wise details are given at Annexure V.

Consideration for Central Assistance for 65 BLC (New) (46 on valid Patta land and 19 on Abadi Land) and 01 AHP projects submitted by State of Chhattisgarh (Agenda 6)

A. Basic Information:

The proposal for consideration of CSMC was for Central Assistance for 65 BLC (New) (46 on valid Patta land and 19 on Abadi Land) and 01 AHP projects under PMAY (U) submitted by State of Chhattisgarh. The salient details of the proposal are as under:

Component	No. of Projects (cities)		No. of EWS houses proposed	Central Assistance (Rs. in lakh)	State share (Rs. in lakh)	ULB share	Beneficiary contribution (Rs. in lakh)	,
BLC (N)	65(65)	7114	7114(4856 on patta land and 2258 on	10,671.00	5811.38	0.00	5516.68	13.02.2019/ 23.02.2019

			abadi land)				
AHP	01(01)	58	58	87.00	144.80	0.00	43.50

B. Additional information given by the State:

1.	Progress:
1.	6
	ISSR- Of the 8 projects for 5,946 houses approved earlier, no houses have been
	grounded so far.
	AHP- Out of the 75,442 houses approved in 137 projects, 14,473 have been grounded
	of which 3602 are complete.
	BLC- Out of the 125,145 houses approved in 1047 projects, 13,308 houses have been
	completed, 54,772 houses are at different stages of construction and remaining 57,065
	houses are yet to start.
ii.	About 54,000 houses under BLC vertical will be completed by June, 2019.
 111.	BLC (N): Out of 7,114 houses proposed for sanction,4,856 beneficiaries have valid patta
	land and remaining 2,258 beneficiaries are residing in abadi land, wherein beneficiaries
	are eligible under PMAY(U) but ownership document are not available. Distribution of
	abadi patta to the identified beneficiaries is in progress. All the identified beneficiaries
	have valid Aadhaar seeded Bank account.
iv.	CLSS: 1427 beneficiaries have availed interest subsidy
v.	SLTC and CLTCs are fully functional. 13 SLTC professionals and 107 (out of 134
	sanctioned) have been appointed. 27 CLTC professionals are yet to be appointed.
vi.	64% of the beneficiaries have been attached in MIS-PMAY (U).54% of BLC projects
	and 47% of AHP and ISSR-PPP projects have been geo-tagged.
vii.	All the mandatory reforms under PMAY (U) have been implemented
viii.	JNNURM/RAY: About 4,172 houses under JNNURM and 130 houses under RAY are
	unoccupied which will be allotted soon.

C. CSMC observations:

1.	In case of AHP project (58 houses) at Raipur, SLSMC approval has not been furnished.
	Similarly, entry of one BLC project at Saja for 47 houses has been repeated in the list of
	proposed projects. Both projects having a total of 105 houses have been excluded from
	the proposal for consideration of CSMC.
ii	The State has proposed 2,258 houses on Abadi land under BLC (N) vertical. State is to
	ensure that funds will be released to these beneficiaries once the valid patta is issued.
	Further, State Government will ensure clear land title to all eligible beneficiaries in the
	BLC (N) projects considered in this meeting and sanctioned so far in BLC vertical.
 111.	The State should expedite all MIS entries and beneficiary attachment.
iv.	Utilization Certificates for Rs. 96.56 crore are pending under PMAY (U). The State
	should expedite submission of the pending UCs.
v.	Out of 2,05,803 houses sanctioned earlier, beneficiaries attached with valid Aadhaar are

	1,30,650. State to expedite all MIS entries and beneficiary attachment.
vi.	The State should submit HFAPoAs for all the cities approved under the Mission at the
	earliest.
vii.	State Government should ensure that ownership of house is either in the name of
	woman or jointly with spouse in all projects under PMAY (U).
viii.	The State Government is to submit the copy of the SLSMC Minutes at the earliest.

In view of the above, CSMC approved Central Assistance and recommended for release of first instalment of the Central Assistance for the State of Chhattisgarh as under:

(Rs. in lakh)

Component	Projects		Assistance		Condition(s), if any, for release of 1 st instalment of Central Assistance
BLC (N)	64	7,067	10,600.50	4,240.20	Aadhaar seeded beneficiary entries in MIS of PMAY (U) and compliance at para 6C(viii).

Project-wise details are given at Annexure VI.

7 Consideration for Central Assistance for 02 AHP projects submitted by State of Jharkhand (Agenda-7)

A. Basic Information:

The proposal for consideration of CSMC was for Central Assistance for 02 Affordable Housing in Partnership (AHP) projects submitted by the State of Jharkhand. The salient details of the proposal are as under:

	Projects		houses proposed	Assistance (Rs. in lakh)	ULB	contribution (Rs. in lakh)	
AHP	02(02)	2,165	2,165	3247.50	2165.00	0032.07	04.02.2019/ 05.02.2019

B. Additional information given by the State:

i.	Out of the approved 51 towns, demand survey is complete in 45 towns. Demand
	assessed is 2.48 lakh houses.
ii.	For SLTC, out of the approved 10 experts, 8 are deployed. For CLTC, out of the
	approved 74 experts, 26 are deployed. Recruitment of the remaining experts is in
	process.
iii.	State Government has made a budgetary provision of Rs. 182.50 crore for the F.Y. 2019-
	20 for PMAY (U).
iv.	All the beneficiaries of BLC vertical have been attached in the PMAY(U)-MIS.
v.	All the mandatory conditions required under PMAY (U) have been implemented.
vi.	Progress:

vii.	BLC(N): Out of 1,00,386 houses approved, 39,842 houses have been completed and
	45,767 houses are in progress. 70,773 houses have been Geo-tagged.
	AHP & ISSR: Construction of houses is yet to start.
viii.	Rs. 1157.51 crore has been released to the beneficiaries through DBT mode.
ix.	Infrastructure facilities through convergence of centrally sponsored scheme such as
	AMRUT, Swachch Bharat etc. will be made.
х.	About 1.00 lakh houses will be completed by March, 2019.

C. CSMC observations:

i.	The progress of construction of houses is very poor. The State needs to expedite the
	grounding of projects so that they are completed within the scheduled timeline.
ii.	The State Government may ensure clear land title of all beneficiaries in case of BLC
	projects. Aadhar linked authenticated beneficiaries shold be entered in MIS-PMAY (U)
	before seeking 2 nd instalment in case of all projects.
 111.	The funds (1st installment of Central Assistance) for AHP projects shall be released on
	confirmation by State Government that the developer has been selected and land has
	been identified for the projects.
iv.	Out of 1,58,396 houses sanctioned earlier, beneficiaries attached with valid Aadhaar
	are 97,104. State to expedite all MIS entries and beneficiary attachment immediately.
v.	Utilization Certificates of Rs.55.61 cr. under PMAY (U) and Rs. 38.64 crore under RAY
	is pending. State to expedite submission of the pending UCs.
vi.	Revised HFAPoAs to be submitted for all cities.
vii.	Online Monthly Progess Reports are not being uploaded. State Government to make
	necessary action in this regard.

D. Decision by CSMC

In view of the above, the CSMC approved Central Assistance and recommended for release of first instalment of the Central Assistance for the State of Jharkhand as under:

Component	No. of Projects	No. of EWS houses	Central Assistance (Rs. in lakh)	1 st instalment (40 %) of Central Assistance (Rs. in lakh)	Condition(s), if any, for release of 1 st instalment
AHP	02	2,165	3,247.50	1 799 00	On receipt of compliance as per para 4C (iii).

Project-wise details are given at AnnexureVII.

8 Proposal for revision of AHP projects sanctioned earlier by CSMC for the State Government of Jharkhand (Agenda 8)

A. Basic Information:

The Committee was informed that in 28th,29th and 34th meetings of the CSMC, AHP projects for State Govt. of Jharkhand were approved. The State Government has informed that due to increase/decrease in plot sizes identified for taking up construction in AHP houses, it has

been decided to modify the number of houses, project cost, Central Assistance etc. along with G+3/G+6 or G+8 structures instead of earlier approved G+4 structures. The proposal for revision of projects has been approved by SLAC & SLSMC and revised Annexure 7B has also been submitted to the Mission Directorate.

B. CSMC Observations:

The Committee observed that there has already been considerable delay in execution of AHP projects in the State. The State Government may ensure issuing of work order for these projects at an early date

C: CSMC Decision:

After deliberations, the Committee approved the following proposal of the State Government of Jharkhand:

- i. revision of 15,216 EWS houses to 17,589 EWS houses under AHP at Aadityapur, Ranchi and Jamshedpur as approved in 28th CSMC meeting held on 29.09.2017.
- revision of 4,757 EWS houses to 3,725EWS houses at Hazaribag, Chas, Dumka, Garwah, Bundu, Lohardaga, Madhupur, Medininagar, Mihizam, Jamtara, Ramgarh and Ranchi as approved in 29th CSMC meeting held on 27.12.2017
- iii. revision of 6807 EWS houses to 5550 houses at Giridih, Adityapur, Chaibasa, Chakradharpur, Jhumaritilaya, Kunti, Koderma, Pakur, Ranchi, Sahebganj, Saraikela and Sahebganj approved in 34th CSMC meeting held on 30.05.2018.
- iv. Construction of EWS houses either G+3 or G+6/G+8 structure.

Project-wise revision are given at Annexure VIII.

9 Consideration for Central Assistance for 05 AHP, 02 ISSR, 05 BLC (New) and 05 BLC (Enhancement), projects submitted by the State of Haryana (Agenda 9)

A. Basic Information:

The proposal under consideration of CSMC was for Central Assistance for 05 AHP, 02 ISSR, 05 BLC (New) and 05 BLC (Enhancement) projects submitted by the State of Haryana. The salient details of the proposal are as under:

Component	Projects (cities)	NO. OI houses		(Rs. in lakh)	share	(Rs. in lakh)	Date Appraisal SLAC approval SLSMC	of by / of
АНР	05(05)	2036	2036	3054.00	2036.00	18830.96	14.12.2018/	
ISSR	02(02)	367	367	367.00	248.34	155.00	20.12.2018	
BLC (N)	05(05)	1142	1142	1713.00	1142.00	1564.54		

BLC (Enhancement)	05(05)	481	481	721.50	0.00	418.07
Tota	al		4026	5855.50	3426.34	20968.57

B. Additional information given by the State:

i.	Demand survey is complete in all the 80 towns and a total of 3.61 lakh applications
	received including CLSS.
 11.	80 HFAPoAs have already been submitted and approved by CSMC in its 31st and 37th
	meeting.
 111.	The State Government has received 67 applications/bids for seeking license for
	construction of flats in case of AHP vertical. For 13 AHP (PPP) projects, licenses have
	been issued for land development.
iv.	JNNURM: 2564 houses are complete but unoccupied which will be allotted soon.
v.	RAY: Out of 3,226 houses, 1838 houses are in progress and 307 non-started yet.
vi.	Out of 65,788 sanctioned BLC houses, 52,417 houses have been geo-tagged.
vii.	56,308 beneficiaries out of 65,788 beneficiaries of BLC (N)have been attached in PMAY-
	MIS.
viii.	At a number of locations, the number of houses is less than 250 houses mandated under
	AHP vertical of PMAY (U), for AHP projects. These are part of the demand of the city
	under AHP vertical. The State has requested CSMC to relax the condition as per para
	6.4 of the PMAY (U) guidelines to facilitate construction of houses.

C. CSMC observations:

i.	Out of 2,40,823 houses sanctioned, only 18,347 are grounded. State to take necessary
	measures to ground the remaining houses.
 11.	Under AHP vertical, 1,75,035 houses have been approved so far. However none of the
	projects/houses have been grounded. State to review the progress at highest level so
	that projects approved in 2016-17 & 2017-18 may be grounded at the earliest.
 111.	Out of 2,40,823 houses sanctioned, only 56,302 beneficiaries have been attached in
	PMAY(U)-MIS. Similarly, the progress of geo-tagging is also very slow. State to complete
	geo-tagging of the remaining houses expeditiously.
iv.	Completed houses/flats proposed by Housing Board, Haryana under AHP vertical
	cannot be considered due to the fact that monitoring and release of Central Assistance
	is based on actual construction of projects in the ratio of 40:40:20. Further, as per
	PMAY (U) guidelines, completed houses can be acquired only under CLSS
	vertical. Therefore, the completed houses/flats may be taken up under CLSS vertical.
v.	Utilization Certificates for Rs. 0.58 crore in PMAY (U), Rs 73.20 crore under JNNRUM
	and Rs 51.16 crore under RAY are pending. State should expedite submission of
	pending UCs.
vi.	State Government may push for technology neutral tender in case of AHP and ISSR
	projects.
vii.	The funds for AHP and ISSR projects shall be released on confirmation by State
	Government that the Developer has been selected and work order has been issued for

		the projects.
v	viii.	JNNURM: The State should expedite allotment of un-occupied houses to the eligible
		beneficiaries immediately.

D. Decision by CSMC

In view of the above, CSMC

- i. accorded relaxation as per the provision at para 6.4 of PMAY (U)-HFA guidelines in respect of the AHP projects having less than 250 houses to be merged with existing AHP projects in the respective cities; and
- ii. approved Central Assistance and recommended for release of first instalment of the Central Assistance for the State of Haryana as under:

Component	No. of Projects	No. of EWS houses	Central Assistance (Rs. in lakh)	1 st instalment (40 %) of Central Assistance (Rs. in lakh)	Condition(s), if any, for release of 1 st instalment
AHP	05(05)	2036	3054.00	1221.60	On receipt of compliance as
ISSR	02(02)	367	367.00	146.80	per para 9C (vii)
BLC (New)	05(05)	1142	1713.00	685.20	Aadhaar seeded beneficiary entries in MIS of PMAY (U).
BLC (Enhancement)	05(05)	481	721.50	288.60	Aadhaar seeded beneficiary entries in MIS of PMAY (U).

Project wise details are given at Annexure IX A, IX B, IX C and IX-D.

10 Consideration for Central Assistance for 1 BLC (New) project submitted by the State of Manipur (Agenda 10)

A. Basic Information:

The proposal under consideration of CSMC was for Central Assistance for 1 BLC (New) project submitted by the State of Manipur. The salient details of the proposal are as under:

Rs. in lakh

(Component	No. of Projects (cities)	No. of EWS houses proposed	Central Assistance	State share		Beneficiary contribution	Date of Appraisal by SLAC / approval of SLSMC
]	BLC (New)	01(01)	13,715	20,572.50	0.00	0.00	13,989.30	18.02.2019/ 19.02.2019

B. Additional information given by the State:

- i. The Demand survey is complete in all the 26 cities approved under PMAY (U). The total demand assessed is 46,360.
- ii. 28 HFAPoAs had been submitted. The revised copy as suggested will be submitted soon.

 111.	24,787 beneficiaries have been attached in PMAY-MIS. 19,147 (66%) houses have been geo-tagged. Rs. 7117.20 lakhs has been transferred through PFMS/DBT in Aadhaar
	linked accounts of the beneficiaries.
iv.	Progress:
	BLC- Out of 28,936 houses approved, 417 houses have been completed and 13,341
	houses are at different stages of construction.
v.	5 SLTC & 14 CLTC experts have been hired.
vi.	State Government has fixed a target for construction of 16,303 houses for the year 2018-
	19.
vii.	There are some land issue due to which progress of completion of houses is slow, which
	is being resolved. It was requested that balance Central Assistance in respect of
	sanctioned houses may be released.

C. CSMC observations:

i.	Out of 28,936 houses sanctioned earlier, beneficiaries attached with valid Aadhaar are 24,062. The State should expedite all MIS entries and beneficiary attachment immediately.
 11.	There is considerable delay in grounding of sanctioned BLC projects. State Government should expedite construction of these sanctioned projects.
111.	It was clarified that unspent balance available with the State Government can be utilized for other ongoing sanctioned projects as per para 14.7 of the PMAY (U) scheme guidelines. Efforts are being made to release balance Central Assistance of sanctioned projects provided MIS entries have been made in the PMAY(U)-MIS.
iv.	Utilization Certificates for Rs. 23.02 crore are pending under PMAY (U). State should expedite submission of the pending UCs.

D. CSMC Decision:

In view of the above, CSMC approved Central Assistance and recommended for release of first instalment of the Central Assistance for the State of Manipur as under:

(Rs. in lakh)

Component	No. o Projects	EWS	Assistance	(40%) of Central	Condition(s), if any, for release of 1 st instalment of Central Assistance
BLC (N)	01	houses 13,715	20,572.50	,	Aadhaar seeded beneficiary entries in MIS of PMAY (U)

Project-wise details are given at Annexure XI.

11 Consideration for Central Assistance for 47 BLC (New) projects submitted by the State of Madhya Pradesh (Agenda 11)

A. Basic Information:

The proposal under consideration of CSMC was for Central Assistance for 47 BLC (New) projects submitted by the State of Madhya Pradesh. The salient details of the proposal are as under:

Rs. in lak.hs

Component		IEW/S	Assistance	State share		Beneficiary contribution	Date of Appraisal by SLAC / approval of SLSMC
BLC (New)	47(47)	26,587	39,880.50	26,587.00	251.21	38,545.70	11.02.2019/ 21.02.2019

B. Additional information given by the State:

i.	The Demand survey is complete in all the 378 cities approved under PMAY (U). The
	total demand assessed is 11.52 lakh.
ii.	3,99,329 BLC beneficiaries (out of 4,73,227 houses sanctioned) have been attached in
	PMAY(U)-MIS which is 84%. Further, 3,13,865 houses have been geo-tagged.
iii.	Progress:
	ISSR- Out of 2,172 houses approved in 4 projects, 960 houses are at tendering stage.
	AHP- Out of 1,41,954 houses approved, 12,929 houses have been completed and
	82,938houses are at different stages of construction.
	BLC- Out of 4,73,227houses approved, 122,036 houses have been completed and
	1,81,444 houses are at different stages of construction.
iv.	CLSS: Subsidy has been availed by 21,509 beneficiaries.
v.	10 SLTC&454 CLTC professionals have been hired.
vi.	State Government has fixed a target of 2.47 lakh houses for sanction and 2 lakh houses
	for completion in the year 2018-19.
vii.	About 2 lakh houses both in AHP and BLC vertical will be completed by March, 2019.
viii.	JNNURM and RAY completed houses will be handed over by March, 2019

C. CSMC observations:

i.	Online MPRs are not being submitted by the State Government. The State should
	ensure this from now on.
ii.	There is considerable delay in grounding of sanctioned ISSR projects. State
	Government may expedite construction of these sanctioned projects.
 111.	Utilization Certificates for Rs. 198.75 crore are pending under PMAY (U). State should expedite submission of the pending UCs.
iv.	The State should submit UCs pending under JnNURM and also allot 444 vacant houses

	under JnNURM and 2705 vacant houses under RAY without any further delay. Further
	Central Assistance against not-started JnNURM projects may be refunded immediately.
v.	Out of 6,17,353 houses sanctioned earlier, beneficiaries attached with valid Aadhaar are
	4,46,646. The State should expedite all MIS entries and beneficiary attachment
	immediately.

After deliberations, the CSMC approved Central Assistance and recommended for release of first instalment of Central Assistance for the State of Madhya Pradesh as under:

(Rs. in lakh)

Component	No. of Projects		Central Assistance	1 st instalment (40 %) of Central Assistance	Condition(s), if any, for release of 1 st instalment
BLC (New)	47	26,587	39,880.50	15,952.20	Aadhaar seeded beneficiary entries in MIS-PMAY (U).

Project wise details are given at Annexure XII.

12 Consideration for Central Assistance for 6 BLC (New) and 7 BLC (Enhancement) projects submitted by the State of Meghalaya (Agenda 12)

A. Basic Information:

The proposal under consideration of CSMC was for Central Assistance for 6 BLC (New) and 7 BLC (Enhancement) projects submitted by the State of Meghalaya. The salient details of the proposal are as under:

Rs. in lakh

Component	No. of Projects (cities)	No. of EWS houses proposed	Assistance			Beneficiary contribution	Date of Appraisal by SLAC / approval of SLSMC
BLC (New)	06(06)	978	1467.00	0.00	0.00	2361.59	30.08.2018/
BLC (E)	07(07)	419	628.50	0.00	0.00	166.88	28.09.2018

B. Additional information given by the State:

1.	The Demand survey is complete in all the 9 cities approved under PMAY (U). The total beneficiaries found eligible is 5,152.
	Progress:
11.	BLC- Out of 735 houses approved, 502 have been grounded, 61 houses have been completed and rest are at different stages of construction. 200 houses will be completed by March, 2019.
iii.	Beneficiaries have lack of financial resources to initiate construction. Further financial assistance provided is very less whereas beneficiary contribution is on higher side.
iv.	JNNURM: About 522 houses are lying vacant; these will be allotted soon.

C. CSMC observations:

1.	Out of 735 houses sanctioned earlier, beneficiaries attached with valid Aadhaar are only 72. The State should expedite all MIS entries and beneficiary attachment immediately.
 11.	There is considerable delay in grounding of sanctioned BLC projects. State Government should expedite construction of these sanctioned projects and also consider contributing its share in the projects to extend financial benefits.
 111.	Utilization Certificates for Rs. 0.19 crore under PMAY (U) and Rs. 7.9 crore under JNNURM are pending. State should expedite submission of the pending UCs.
iv.	HFAPoAs should be submitted for remaining cities at the earliest.

D. CSMC Decision:

In view of the above, CSMC approved Central Assistance and recommended for release of first instalment of the Central Assistance for the State of Meghalaya as under:

(Rs. in lakh)

Component	No. of	No. of	Central	1 st instalment	Condition(s), if any, for release of
	Projects	EWS	Assistance	(40%) of Central	1st instalment of Central Assistance
		houses		Assistance	
BLC (N)	06	978	1467.00	586.80	Aadhaar seeded beneficiary entries in
BLC (E)	07	419	628.50	251.40	MIS of PMAY (U)

Project-wise details are given at Annexure XII-A and Annexure XII-B.

13 Consideration for Central Assistance for 7 BLC(New) projects submitted by UT of Puducherry (Agenda 13& 14)

A. Basic Information:

The proposal under consideration of CSMC was for Central Assistance for 7 BLC (New) projects submitted by UT of Puducherry. The salient details of the proposal are as under:

Component	No. of	Total No. of	No. of EWS	Central	UT	Beneficiary	Date	of
	Projects	houses	houses	Assistance	share	contribution	Appraisal	by
	(cities)	proposed	proposed	(Rs. in	(Rs. in	(Rs. in lakh)	SLAC	/
				lakh)	lakh)		approval	of
							SLSMC	
							20.09.2018,	
BLC (New)	7(7)	1755	1755	2632.50	2071.50	2667.00	21.02.2019/	
BLC (New)							04.10.2018	
							22.02.2019	

B. Additional information given by the UT:

1.	The UT Administration is in the process of deploying experts under SLTC and CLTC.
 11.	As per assessment, there is a total demand of 71,465 houses. The genuine demand
	anticipated is only 20,000 houses in BLC.

- iii. 10,143 beneficiaries have been attached in MIS-PMAY (U) including that of projects now proposed in the meeting. Further, 6,628 houses have been geo-tagged.
- iv. So far, 220 loans under CLSS have been sanctioned.
- v. **Progress:** BLC (N): Out of total 9,346 houses, work order for 5573 houses have been issued, 2850 houses are in different stages of completion and 237 houses have been completed so far.

C. CSMC observations:

i.	The progress of completion of sanctioned houses under PMAY (U) needs to be
	expedited.
ii.	The UT Administration should expedite validation of the total demand of houses and
	also prepare HFAPoAs and submit to the Ministry.
iii.	Under JnNURM, 481 houses are yet to be occupied. UT Administration should take
	appropriate steps for occupancy of these houses by the beneficiaries.
iv.	Utilization Certificates for Rs. 4.32 crore are pending under PMAY (U). UT should
	expedite submission of pending UCs.
v.	Relevant provisions of NBC norms should be ensured in all sanctioned projects under
	PMAY (U).

D.CSMC Decision:

In view of the above, the CSMC approved Central Assistance and recommended release of first instalment for the UT of Puducherry as under:

					(Rs. in lakh)
Component	No. of	No. of	Central	1 st instalment (40 %	Condition(s), if any,
	Projects	EWS	Assistance	of Centra	lfor release of
		houses		Assistance)	1 st instalment
					Aadhaar seeded
BLC (New)	7	1755	2632.50	1053.00	beneficiary entries in
					MIS-PMAY (U).

Project-wise details are given at Annexure XIII.

¹⁴ Consideration for Central Assistance for 26 BLC (New), 18 BLC (Enhancement) projects and 03 AHP projects submitted by State of Rajasthan (Agenda 15)

A. Basic Information:

The proposal under consideration of CSMC was for Central Assistance for 26 BLC (New), 18 BLC (Enhancement) and 03 AHP projects submitted by State of Rajasthan. The salient details of the proposal are as under:

Component	Projects		No. of EWS houses	Assistance (Rs. in lakh)	ULB share	Beneficiary contribution (Rs. in lakh)	Date Appraisal SLAC approval SLSMC	of by / of
BLC(New)	26(26)	1524	1524	2286.00	0.00	4110.71	25.09.2018	
BLC (Enhancement)	18(18)	420	420	624.57	0.00	714.52	12.02.2019/ 27.02.2019	
АНР	03(03)	2,536	1720	2580.00	1079.00	5148.00		
		Total	3664	5490.57	1079.00	9973.23		

B. Additional information given by the State:

i.	Out of 183 HFA cities, the Demand survey is completed in 176 cities under PMAY (U).
	The total demand assessed so far is 6.15 lakh (including demand for CLSS which is 2.00
	lakh). Demand validation for 3,59,488 houses has so far been done in 164 ULBs.
	Demand survey in7 ULBs is in progress.
ii.	Progress:
	AHP- Out of 44,231 houses approved, work has commenced for 28,397 houses.
	BLC (N): Out of 83,481 sanctioned houses in 204 projects, work commenced in 2 BLC
	projects and work in 202 projects is yet to start.
 111.	Out of 288 AHP and BLC projects sanctioned, 215 projects have been entered in
	PMAY (U)-MIS. Further, 26,877beneficiaries with valid adhaar have been attached.
iv.	The State Government is giving additional 5% FAR in case of green building
	construction.
v.	Process for allotment of houses to the beneficiaries with respect to the houses
	constructed under JnNURM and RAY scheme is in progress.

C. CSMC observations:

i.	The Mission is in the fourth year of its Implementation and the State has taken
	sanctions for only 1,27,712 houses so far against a demand of 6.15 lakh houses. State to
	review and submit proposals to saturate their demand at the earliest.
ii.	The progress of construction of BLC houses is very very poor. Out of 83,481 houses
	sanctioned, work started only in 136 houses. The State should expedite the progress of
	construction for approved projects. It was directed that a thorough review of all
	sanctioned projects at the level of Chief Secretary/Principal Secretary in the State may
	be carried out in order to expedite construction of houses.
 111.	The State should submit HFAPoAs for all the cities approved under the Mission at the
	earliest.
iv.	The single digit houses proposed under BLC (N) and BLC (E) cannot be considered,

	hence these houses stands excluded from the present proposal.							
v.	The State should come up with more ISSR and BLC projects in order to complete the							
	housing demand.							
vi.	JnNURM & RAY: The progress of completion of sanctioned RAY projects at Jaipur and							
	other cities is very slow. The State Government should expedite completion and							
	allotment of houses to the beneficiaries. Further, 5,602 houses in JnNURM and 3386							
	houses in RAY completed but unoccupied, which should be allotted by March, 2019.							
vii.	Utilization Certificates for Rs.53.17 crore under PMAY (U), Rs. 89.04 crore under RAY							
	and Rs. 58.54 crore under JnNURM are pending. The State should expedite submission							
	of the pending UCs.							
viii.	Out of 1,27,712 houses sanctioned earlier, beneficiaries attached with valid Aadhaar are							
	26,877 only. The State should expedite all MIS entries and beneficiary attachment							
	immediately.							
ix.	1 st intallment of Central Assistance for AHP projects will be released on confirmation by							
	State Government that Developer has been identified and that work order has been							
	issued.							
х.	State to immediately mobilize experts under SLTC and CLTCs for fast							
	tracking implementation of PMAY (U) in the State.							

In view of the above, the CSMC approved Central Assistance and recommended for release of first instalment of Central Assistance for the State of Rajasthan as under:

Component	Projects	IEWS	Central	(40%) of Central	Condition(s), if any, for release of 1 st instalment
BLC(New)	20	1494	2241.00	896.40	Aadhaar seeded beneficiary entries in MIS- PMAY (U).
BLC (Enhancement)	7	387	577.21	230.88	
АНР	03	1720	2580.00	1032.00	Compliance to the observations at 15C(ix) above.

Project-wise details are given at Annexure XIV-A, XIV-B and XIV-C.

¹⁵ Consideration for Central Assistance for 28 AHP and 122 BLC projects submitted by the State of Gujarat (Agenda 16)

A. Basic Information:

The proposal under consideration of CSMC was for Central Assistance for 28 AHP and 122 BLC projects submitted by the State of Gujarat. The salient details of the proposal are as under:

(Rs. in lakh)

Component	No. of Projects (cities)	No. of houses	EWS	Central Assistance		III.R	Beneficiary contribution	Date of Appraisal by SLAC / approval of SLSMC
AHP	28(05)	14,578	14,578	21,867.00	22,062.00	25,282.71		15.02.2019/
BLC	122(91)	11,283	11,283	16,924.50	23,248.68	0.00	6048.14	awaited
Total		25,861	25,861	38,791.50	45,310.68	25,282.71	75,242.16	

B. Additional information given by the State:

1.	Against total demand of 4,49,985 houses, the 2,75,672 houses have been sanctioned and
	25,861 houses have now been proposed. Similarly, against total demand of 3,14,941
	under CLSS, approval for 1,24,999 beneficiaries have been granted for interest subsidy.

ii. Progress:

AHP: Out of 1,69,014 houses approved, 1,15,057 houses are at tender stage, 90,431 houses are in different stages of construction, 24,636 houses have been completed. ISSR: Out of 56,126 houses approved, work order has been issued for 32,451 houses,

2,458 houses have been completed and 29,993 houses are in progress.

BLC: Out of 50,532 houses approved, 525 houses have been completed and 24,111 houses are in progress.

At a number of locations, the number of houses is less than 250 houses mandated under AHP vertical of PMAY (U), which are part of the demand of the city under AHP vertical. The CSMC has been requested to relax the condition as per para 6.4 of the PMAY (U) guidelines to facilitate construction of houses.

iv. JNNURM/RAY: About4,898 houses under JNNURM and 9,025 houses under RAY are unoccupied which will be allotted by March, 2019.

C. CSMC observations:

i.	It was clarified that para 14.7 of the PMAY (U) scheme guidelines allow State
	Governments to utilize the fund for other ongoing sanctioned projects of PMAY(U) in
	case of unspent balance available with the State Governments.
 11.	The State should complete construction of 1 lakh houses (other than CLSS) by March,
	2019.
 111.	NBC norms in respect of size of rooms, and disaster resilient feature for all projects must
	be ensured.
iv.	Technology neutral tenders should be floated for AHP and ISSR projects.
v.	First instalment of Central Assistance for AHP projects will be released on confirmation
	by State Government about selection of Developer for the projects and that work order
	has been issued.
vi.	Out of 2,75,672 houses sanctioned earlier, beneficiaries attached with valid Aadhaar are
	95,613. The State should expedite all MIS entries and beneficiary attachment.

vii.	Utilization Certificates for Rs 301.18 cr. under PMAY (U), Rs. 6.64 crore under
	JNNURM and Rs. 41.01 crore under RAY is pending. State should expedite submission
	of the pending UCs.
viii.	There is considerable delay in allotment of houses constructed under JNNURM. The
	State should expedite allotment of un-occupied houses to the eligible beneficiaries
	immediately.
ix.	The State Government is to submit the copy of the SLSMC Minutes at the earliest.

In view of the above, CSMC

- i. accorded relaxation as per the provision at para 6.4 of PMAY (U)-HFA guidelines in respect of the AHP projects having less than 250 houses; and
- ii. approved Central Assistance and recommended for release of first instalment of the Central Assistance for the State of Gujarat as under:

Component	No. of	No. of	Central	1 st instalment	Condition(s), if any, for
	Projects	EWS	Assistance	(40%) of Central	release of 1st instalment of
		houses	(Rs. in lakh)	Assistance	Central Assistance
				(Rs. in lakh)	
	28	14,578	21,867.00	8746.80	Compliance to the
AHP					observations at Para 16C(v)
					and (ix).
	122	11,283	16,924.50	6769.80	Aadhaar seeded beneficiary
BLC					entries in MIS of PMAY (U)
					and compliance on 16C(ix).

Project-wise details are given at Annexure XV-A and XV-B.

Revision/modification in project parameters (number of houses/project cost/Central Assistance) in respect of 2 AHP projects and 1 BLC project submitted by the State of Gujarat (Agenda 17)

A. Basic Information:

The Committee was informed that the State Government of Gujarat has proposed revision/modification in project parameters (number of houses/project cost/Central Assistance) in respect of 2 AHP projects and 1 BLC project approved in 15th, 32nd and 38th CSMC meeting held on 22.11.2016, 23.03.2018 and 26.09.2018 respectively.

B. CSMC Decision:

The Committee directed that all proposals for modification/changes/dropping of houses etc. may be taken up in the next meeting(s) as there will not be any new approval of projects during the MCC in force in the month of March – May 2019. **Subsequently, the proposal was deferred.**

17 Consideration for Central Assistance for 42 BLC(New) and 63 AHP projects submitted by State of Karnataka (Agenda 18)

A. Basic Information:

The proposal under consideration of CSMC was for Central Assistance for 42 BLC(New) and 63 AHP projects submitted by State of Karnataka. The salient details of the proposal are as under:

						(Rs. in lakh)
Component	Projects		Central Assistance		contribution	Date of Appraisal by SLAC / approval of SLSMC
BLC (New)	42(36)	1944	2916.00	1981.70	2,652.30	24.12.2018, 30.01.2019,
АНР	63(58)	46,785	70,177.50	85,998.35	1,52,933.57	18.02.2019/ 31.01.2019, 21.02.2019
Total		48,729	73,093.50	87,980.05	1,55,585.87	

B. Additional information given by the State:

2.110	
1.	The demand survey is complete in all 271 towns/cities. The validated demand is around
	13.00 lakh.
ii.	Out of 1,72,193 houses under BLC, 80,923 houses have been geo-tagged. Similarly, out
	of 308,676 houses under AHP, 169 houses have been geo-tagged.
iii.	About 50,000 more houses will be completed by March 2019.
iv.	In SLTC, out of the sanctioned 10 experts, 6 have been deployed. In CLTCs out of the
	sanctioned 128 experts, 113 have been deployed.
v.	Progress:
	BLC: 67,270 houses have been completed and 40,304 houses are in progress.
	AHP: Out of 3,08,676 houses approved, 4027 houses have been completed and 19,399
	houses are in progress.
vi.	CLSS: 15,479 beneficiaries have availed of interest subsidy.
vii.	Rs. 607.36crorehas been transferred through DBT mode.
viii.	In some AHP projects, the number of houses is less than 250 houses mandated under
	AHP vertical of PMAY (U), which are part of the demand of the city under AHP
	vertical. The CSMC has been requested to relax the condition as per para 6.4 of the
	PMAY (U) guidelines to facilitate construction of houses.
ix.	Implementation of mandatory reforms under PMAY (U) is in progress

C. CSMC observations:

i.	The State should submit HFAPoAs for all the cities at the earliest.
ii.	The progress of construction of sanctioned houses may be expedited. The State should
	complete 1.5 lakh houses by March, 2019.
 111.	Under JNNURM, large number of houses are still unoccupied. The State should take
	appropriate steps for allotment of these houses to the beneficiaies without any further
	delay.

iv.	Infrastructure services such as individual water, sanitation and electricity connections
	needs to be ensured by the State.
v.	Only eligible beneficiaries should be selected as per PMAY(U) guidelines and there
	should be no duplication/change in the identified beneficiaries.
vi.	Utilization Certificates for Rs. 181.74 crore under PMAY (U), Rs. 0.73 crore under
	JNNURM and Rs. 92.72 crore under RAY are pending. State should expedite
	submission of the pending UCs.
vii.	Out of 4,80,869 houses sanctioned earlier, beneficiaries attached with valid Aadhaar are
	2,57,090. The State should expedite all MIS entries and beneficiary attachment .
viii.	The first instalment of Central Assistance for funds for AHP projects shall be released
	on confirmation by State Government that land has been identified for the projects, the
	Developer has been selected and the work order has been placed.

In view of the above, CSMC

- i. accorded relaxation as per the provision at para 6.4 of PMAY (U)-HFA guidelines in respect of the AHP projects having less than 250 houses submitted by the State of Karnataka; and
- ii. approved Central Assistance and recommended for release of first instalment of the Central Assistance for the State of Karnataka as under:

(Rs. in lakh)			
	Rc	in	labb)

Component		No. of EWS houses		```	Condition(s), if any, for release of 1 st instalment
BLC (New)	42(36)	1944	2916.00		Aadhaar seeded beneficiary entries in PMAY (U)-MIS.
АНР	63(58)	46,785	70,177.50	28,071.00	On receipt of compliance at 18C(viii).

Project-wise details are given at Annexure XVI- A, XVI-B.

19	Consideration for Central Assistance for 38 BLC(N) projects submitted
18	by State of Odisha (Agenda 19)

A. Basic Information:

The proposal for consideration of CSMC was for Central Assistance for 38 Beneficiary Led Construction (New) projects submitted by State Government of Odisha. The salient details of the proposal are as under:

	o. of Total rojects houses ities) propos	No. of No. of EW houses ed proposed	Assistance (Rs. in lakh)	ULB	contribution (Rs. in lakh)	Date o Appraisal by SLAC approval o SLSMC	of / of
--	--	---	--------------------------------	-----	-------------------------------	---	---------------

BLC (New)	38(36)	7,472	7,472	11,208.00	3736.00	741077	22.02.2019/ 22.02.2019
-----------	--------	-------	-------	-----------	---------	--------	---------------------------

B. Additional information given by the State:

i.	Demand survey is complete in 78 ULBs out of 114 mission cities and the total housing
	shortage enumerated so far is 1.72 lakhs houses.
ii.	Out of 479 projects approved, data of 287 projects have been entered in PMAY(U)-
	MIS. Out of 1,06,726 BLC houses, 61,391 beneficiaries have been attached. Further,
	44,646 houses have been geo-tagged
 111.	Progress:
	ISSR:Out of 7,300 approved houses, work order has been issued for 2,500 houses.
	AHP: Out of 12,010 approved houses, work order has been issued for 5,262 houses.
	BLC: Out of 1,06,726 houses approved, work order has been issued for 53,260 houses,
	whereas 20,303 houses have been completed.
iv.	4 SLTCand 72 CLTC experts have been selected and are in place.
v.	In addition to completed houses so far about 25,000 more houses will be completed by
	March, 2019.
vi.	JnNURM: About 272 houses under BSUP and 798 houses under IHSDP projects will
	be surrendered.
	RAY: 4,112 houses are in progress and 3,812 houses have been completed which will be
	allotted soon.
vii.	Visit in 33 ULBs have been undertaken by TPQM agency and reports submitted for
	seeking next instalment of Central Assistance under PMAY (U).

C. CSMC observations:

i.	The State Government may expedite the progress of construction of approved projects.
ii.	There is a huge gap of demand anticipated and houses sanctioned under PMAY (U).
	State Government is to expedite submission of more proposals to saturate the demand at
	the earliest.
 111.	The State Government may ensure ownership right of the identified beneficiaries in BLC
	projects.
iv.	NBC norms with regard to size of rooms must be ensured.
v.	Out of 1,20,488 houses sanctioned earlier, beneficiaries attached with valid Aadhaar are
	58,224 (48%). The State should expedite all MIS entries and beneficiary attachment
	within a month.
vi.	Utilization Certificates for Rs. 15.10 crore under PMAY (U), Rs. 59 crore under
	JnNURM and Rs. 46.39 crore under RAY are pending. The State should expedite
	submission of thepending UCs.
vii.	All the completed houses under JnNURM and RAY should be allotted immediately.

After deliberations, the CSMC approved Central Assistance and recommended for release of first instalment for the State of Odisha as under:

Component	No. of Projects	No. of EWS houses	Central Assistance	1 st instalment (40 %) of Central Assistance (Rs. in lakh)	Condition(s), if any, for release of 1 st instalment
BLC (New)	38(36)	7,472	11,208.00		Aadhaar seeded beneficiary entries in PMAY (U)-MIS.

Project wise details are given at Annexure XVII.

Consideration for Central Assistance for 354 BLC (N), 60 BLC (E) and 4 AHP (2 AHP on Govt land and 2 AHP on Private land) projects submitted by State of Uttar Pradesh (Agenda 20& 25)

A. Basic Information:

The proposal under consideration of CSMC was for Central Assistance for 354 BLC (N), 60 BLC (E) and 4 AHP (2 AHP on Govt land and 2 AHP on Private land) projects submitted by State of Uttar Pradesh. The salient details of the proposal are as under:

(Rs. in lakh)

1	Projects (cities)	No. of	EWS houses	Assistance		contribution	Date of Appraisal by SLAC / approval of SLSMC
BLC(New)	354(354)	170178	170,178	2,55,267.00	170,178.00	199,207.11	
BLC (Enhancement)	60(60)	7281	7281	10921.50	6540.07	33.06	22.02.2019/
AHP (Private Land)	2(2)	1036	1036	1,554.00	1036.00		22.02.2019
AHP (Govt Land	2(2)	720	720	1080.00	720.00	1,440.00	

B. Additional information given by the State:

i.	Out of 7,99,598 BLC sanctioned houses, 6,56,121 beneficiaries have been attached in
	PMAY (U)-MIS and 3,16,813 houses have been geo-tagged.
ii.	6 SLTC and 75 CLTC professionals have been placed.
 111.	The State has made a provision for giving fund to the tune of Rs. 0.50 lakh to each
	beneficiary of BLC vertical in 1st instalment even at zero level of grounding for
	construction of their house.

iv.	Progress:
	BLC: Out of 7,99,598 houses sanctioned, 3,16,813 houseshave been grounded, and
	78,399 houses have been completed.
	AHP: Out of 128,093 sanctioned houses, work order for 26,256 has been issued. Work
	on 18,624 houses has been started and 110 houses have been completed.
v.	CLSS: Till 24.02.2019, upfront subsidy of Rs 483.28 cr. released to 23,102 beneficiaries.
vi.	Rs. 2,84,956.00 lakh of Central Assistance has been transferred through DBT mode.
vii.	Completed JNNURM and RAY houses will be allotted soon
viii.	About 2.00 lakh houses will be completed by March 2019.
ix.	State Government has submitted 197 HFAPoAs.

C. CSMC observations:

i.	Geo-tagging of all houses under construction must be ensured.
ii.	The State should expedite the construction of approved projects/houses and monitor
	the quality of construction.
 111.	JNNURM/RAY: Completed 11,916 houses under JNNURM and 134 houses under
	RAY are still unoccupied. State Government should hand over the completed houses to
	the beneficiaries immediately. It was also directed that an official from PMU-MHUA
	may visit Agra and submit report on BSUP project completion status and difficulties in
	allotment of such houses to the beneficiaries.
iv.	There could be a huge demand in NOIDA, Greater NOIDA and Yamuna Industrial
	Development Authorities for houses. State Government may explore and submit
	projects in four verticals. Similarly houses being constructed by State Housing
	Development Agencies like Awas Vikas Parishad etc. may be taken under PMAY (U) so
	as to receive admissible Central Assistance/interest subsidy under CLSS.
v.	Out of 9,27,691 houses sanctioned earlier, beneficiaries attached with valid Aadhaar are
	6,56,121. The State should expedite all MIS entries and beneficiary attachment
	immediately.
vi.	Utilization Certificates for Rs. 3.65 cr. under PMAY (U), Rs. 91.38 crore under
	JNNURM and Rs. 95.67 crore under RAY are pending. The State should expedite
	submission of the pending UCs immediately.
vii.	First instalment of Central Assistance for AHP projects will be released on confirmation
	by State Government about selection of Developer for the projects and that work order
	has been issued.
viii.	The State should submit HFAPoAs for remaining cities approved under the Mission at
	the earliest.
ix.	State Government may propose more DHP projects at various locations so as to
	demonstrate innovative housing technologies.

D. CSMC Decision:

In view of the above, the CSMC approved Central Assistance and recommended for release of first instalment for the State of Uttar Pradesh as under:

(Rs. in lakh)

Component	No of	EWS	Assistance	1 st instalm) of Assistance		Condition(s), if any, for release of 1 st instalment
BLC(New)	354(354)	170178	255,267.00			Aadhaar seeded beneficiary entries in PMAY (U)-MIS
BLC (Enhancement)	60(60)	7281	10921.50		4368.60	
AHP (Private Land)	2(2)	1036	1,554.00		621.60	Compliance to the observations at
AHP (Govt Land	2(2)	720	1080.00		432.00	para 20C(vii) above.
Total		179215	268,822.50	1	07,528.40	

Project-wise details are given at Annexure XVIII-A, XVIII-B and XVIII-C.

20 Consideration for Central Assistance for 10 AHP and 34 BLC (New) projects submitted by the State of Tamil Nadu (Agenda 21)

A. Basic Information:

The proposal under consideration of CSMC was for Central 10 AHP and 34 BLC (New) projects submitted by the State of Tamil Nadu. The salient details of the proposal are as under:

	-					Ĩ	(Rs. in lakh)	
Component	Projects (cities)	houses	No. of EWS houses proposed	Assistance		contribution	Date of Appraisal by nSLAC / approval of SLSMC	
AHP	10(7)	7376	7376	11064.00	51632.00	18500.33	20.02.2019/	
BLC(New)	34(31)	4798	4798	7197.00	2878.80	4318.20	21.02.2019	
Total		12174	12,174	18,261	54,510.8	22818.53		

B. Additional information given by the State:

i.	The demand survey is complete in all the 666 HFA towns. Total demand as per demand										
	survey is 13,91,609 houses (ISSR :47,309, CLSS:484,105, AHP:341,832 and										
	BLC:518,363).										
ii.	Against the total demand of 13,91,609 houses in 4 verticals, 5,84,851 houses have been										
	approved in BLC and AHP vertical.										
 111.	Progress:										
	AHP- Out of 1,21,897 houses approved, 9,900 houses have been completed; 32,000										
	houses are in progress and tender for 31,109 housesis yet to be called. 29,198										
	beneficiaries have been attached in MIS. BLC: Out of 4,62,954 sanctioned houses, 72,701 houses have been completed; 1,86,560										
	houses are in progress. 3,74,847 beneficiaries have been attached in MIS.										
iv.	60% houses under AHP and 57% houses under BLC (N) have been geo-tagged.										

v. CLSS: Number of loans sanctioned under CLSS is 15,684. Rs. 2418.96 Cr has been disbursed and Rs. 310.11 crore as subsidy amount under CLSS vertical has been transferred to the beneficiaries.

vi. About 52,000 more houses will be completed by March, 2019.

- vii. At a number of locations, the number of houses are less than 250 houses mandated under AHP vertical of PMAY (U), which are part of the demand of the city under AHP vertical. The CSMC has been requested to relax the condition as per para 6.4 of the PMAY (U) guidelines to facilitate construction of houses.
- viii. TPQM reports have been submitted. The State has requested for early release of fund to complete the houses.

C. CSMC observations:

- i. State Government should ensure online submission of MPRs of all sanctioned projects under PMAY (U).
- ii. Beneficiary contribution is on higher side. The State should ensure consent of the beneficiaries in this regard. State should also tie up with banks/FIs for access to credible institutional credit to the needy.
- iii. Logo of the PMAY (U) scheme may suitably be displayed in all houses constructed with Central Assistance under PMAY (U).
- iv. JnNURM & RAY: In spite of repeated assurances, 2004 houses in JnNURM and 98 houses in RAY are lying vacant. The State should take necessary action immediately so that vacant houses are occupied without any further delay. Further Central Assistance of non-started houses under JnNURM should be refunded with applicable interest immediately.
- v. The State is required to take necessary measures to ground all the non-started projects immediately.
- vi. Out of 5,84,851 houses sanctioned earlier, beneficiaries attached with valid Aadhaar are 4,04,045. The State should expedite all MIS entries and beneficiary attachment.

vii. Utilization Certificates for Rs.149.16 crore under PMAY (U), Rs. 0.98 crore under JnNURM and Rs. 23.02 crore under RAY are pending. The State should expedite submission of the pending UCs.

viii. 1st instalment of Central Assistance for AHP projects will be released on confirmation by State Government about selection of Developer for the projects and that work order has been issued.

D. CSMC Decision:

After deliberations, the CSMC

- i. accorded relaxation as per the provision at para 6.4 of PMAY (U)-HFA guidelines in respect of the AHP project having less than 250 houses; and
- ii. approved Central Assistance and recommended for release of first instalment of the Central Assistance for the State of Tamil Nadu as under:

Component No.		No. of	Central	1st instalment (40 %)	Condition(s), if any, for release			
	Projects EWS A		Assistance	of Central Assistance	of 1 st instalment of Central			
		houses	(Rs. in lakh)	(Rs. in lakh)	Assistance			
АНР	10	7,376	11,064.00	,	Compliance to the observations at 21C(viii).			
BLC (New)	34	4,798	7,197.00	2,878.80	Aadhaar seeded beneficiary entries in MIS of PMAY (U).			

Project-wise details are given at Annexure XIX A, XIX B.

Proposal for Revision of DUs curtailed in 103 BLC (New Construction) projects under PMAY(U) as approved by CSMC in its 38th meeting for the State of Jharkhand (Agenda 22)

A. Basic Information:

The Committee was informed that in the 38th meeting, the CSMC had approved curtailment of 6,798 houses in 103 projects for State of Jharkhand. Now, the State Government of Jharkhand has proposed revision in 37 projects out of 103 projects curtailed earlier. In the remaining 66 projects curtailment shall be as per the approval given in 38th CSMC meeting. Thus, out of 6,798 DUs surrendered earlier in 103 BLC projects, only 6,613 DUs in 103 BLC projects is now actually required to be surrendered. As per the minutes of SLSMC meeting held on 05.02.2019, the change of surrendered dwelling units is due to availability of land documents from beneficiaries and settlement of land disputes. The net effect of the revised surrender proposal is an addition of 185 dwelling units.

B. CSMC Decision:

After deliberations, the committee approved the change in surrendered houses from 3,235 houses to 3,050 houses in 37 projects as approved in 38th CSMC meeting. The adjustment of Central Assistance as per city wise/CSMC wise projects is placed at **Annexure XX**.

//	Proposal i	for	consideration	of	HFAPoAs	for	Andhra	Pradesh,	Bihar	and	Uttar
	Pradesh (A	Age	nda 23)								

A. Basic Information

The Committee was informed that HFAPoAs for the States of Andhra Pradesh, Bihar and Uttar Pradesh have been submitted to the Ministry after approval from State Level Sanctioning and Monitoring Committee (SLSMC) as per PMAY (U) guidelines. The details are as under:

I. Uttar Pradesh:

Adhering to para 8.3 & 8.8 of the PMAY (U) guidelines, the State government of UP has conducted demand survey as per Annexure 4 and subsequently submitted a total of 197

HFAPoAs(out of 635 HFA towns) in phases to the Ministry, after approval of SLSMC. A total of 197 HFAPoAs has been placed before the CSMC for information and record. The appraisal of HFAPoAs has been carried out as per the approved Appraisal Format under the Mission. The assessment of the HFAPoAs has recorded a total demand in 197 towns to be 1,96,137across 4 verticals of the Mission, with a total projected *Central Assistance ofRs. 3402.98 crore*. The *State share is 1334.60 crore* as Government of U.P. contributes Rs. 1.0 lakhs for AHP and Rs. 1 lakh for BLC (N) and Rs. 0.50 lakh for BLC (E) components of the Mission. The highest demand is received under BLC component of the Mission.

The break-up of total demand is as under: ISSR: 0 CLSS: 39,396 (20.08%) AHP: 31,932 (16.28%) BLC (N): 78,248(39.9%) BLC (E): 46,561(23.75%)

The State of UP has phased out majority of the housing demand between 2017-18 and 2018-19 and major part of its demand will be completed by the year 2019 for these towns. Though Census of India reports few slums but the ULB has given the certificate that all slum listed has been improved and presently there is no slum in the town. The details of city-wise assessment of demand with estimated Central Assistance and city-wise phasing plan has also been recorded and placed at*Annexure XXI-A*.

II. Bihar

As per PMAY (U) guidelines, the State government of Bihar has conducted ULB wise demand survey and subsequently submitted 41 HFAPoAs *(out of 140 approved towns)* to the Ministry with the SLSMC approval. This agenda is proposed to place 25 HFAPoAs before CSMC for information and records.

The appraisal of HFAPoAs has been carried out as per the approved Appraisal Format of the Mission. The assessment of the HFAPoAs has recorded a total demand in 25 towns to be **43,916 under** 4 verticals of the Mission with a total projected **Central Assistance ofRs. 66,867 lakh**. The **State share** is estimated to be**Rs.21,042 lakh** as Government of Bihar contributes Rs. 0.5 lakh for AHP and Rs. 0.43 to 0.50 lakh for BLC component as unit cost. The highest demand is received under BLC followed by AHP component of the Mission. There is no demand under ISSR component as State has declared that there are no slums in these towns. The break-up of total demand is as under: **ISSR**: 0 (0.0%)

CLSS: 1,283 (2.95 %) AHP: 7,482 (17.22 %) & BLC: 35,151 (80.90 %)

The State has declared that these cities don't have slums. At the time of enumeration by Census of India, there could have been slums but over the time development has taken place and resultantly it has lost the slum character. The details of city-wise assessment of demand and Central financial assistance and city-wise phasing plan has also been recorded and placed at*Annexure XXI-B*.

III. Andhra Pradesh

As per PMAY (U) guidelines, the State government of Andhra Pradesh has conducted ULB wise demand survey and subsequently submitted 52 HFAPoAs (out of 111 approved towns) to the Ministry with the approval of SLSMC held on 19-07-2017. This agenda is proposed to place 52 HFAPoAs before CSMC for information and records.

It has been observed that the **52** HFAPoAs submitted have been revised by the ULBs/SLNA based on the observations *on 67 HFAPoAs has submitted earlier*) of the Ministry and the observations communicated to the State vide Letter No: N-11011/23/2017-HFA-UDE-9037159, N-11011/172/2017-HFA-1(FTS-90201980) Dated: 30/10/2018&Lr.No: 11015/1/2019-HFAs-UD/FTS-9058089 dated: 28-01-2019.

The appraisal of revised 52 HFAPoAs has been carried out as per the approved Appraisal Format of the Mission. The assessment of the above HFAPoAs has recorded a total demand in 52towns to be **5,15,930under** 4 verticals of the Mission with a total projected **Central Assistance ofRs. 8052.8142 crore**. The **State share is Rs.6,511.705crore** as Government of Andhra Pradesh contributes Rs.1.5 lakh for AHP and Rs. 1.0 lakh for BLC component as unit cost. The details of city-wise assessment of demand and Central financial assistance and city-wise phasing plan has also been recorded and placed at **Annexure XXI-C**

- The highest demand is received under AHP component of the Mission. The break-up of total demand is as under: ISSR: (0.0%)
 CLSS: 26,826(5.2%)
 AHP: 3,24,133(62.82%)
 BLC: 1,64,971 (31.97%)
- The State has phased the entire housing demand from 2015-16 to 2018-19. The highest number of houses is proposed in the year 2017-18 (2,20,551) followed by2018-19 (2,03,466) across all verticals.
- As per HFAPoAs, there are 1,934slumsin 52 cities/ towns comprising of 1,818 tenable &116 untenable slums with 4,13,567households. Out of this, eligible households as per PMAY(U) guidelines are 1,26,756. In this, 89,885 households (70.91%) are coveredunder the vertical AHP, 33,660 households (26.55%) underBLC and 3,211 (2.53%) households under CLSS.

CSMC Decision:

The Committee took note of the HFAPoAs submitted by the **State Government of Andhra Pradesh, Bihar and Uttar Pradesh**. It was also directed that State may enter and upload the details of HFAPoAs in PMAY(U)-MIS so that centralised database may be maintained in PMAY(U)-MIS.

²³ Consideration for Central Assistance for 03 ISSR, 20 AHP, 26 AHP (PPP) and ²³ 199 BLC (New) projects submitted by State of Maharashtra (Agenda 24)

A. Basic Information:

The proposal under consideration of CSMC was for Central Assistance for 03 ISSR, 20 AHP, 26 AHP (PPP) and 199 BLC (New) projects submitted by State of Maharashtra. The salient details of the proposal are as under:

Component	No. of Projects (cities)	Total No. of houses proposed	No. of EWS houses proposed	Assistance	State share	ULB share	contribution	(Rs. in lakh) Date of Appraisal by SLAC / approval of SLSMC
ISSR	03(03)	934	934	934.00	934.00	5197.56	2063.89	
АНР	20(17)	23,806	21781	32671.50	21781.00	2774.11	95459.75	08.02.2019, 21.02.2019/
AHP (PPP)	26(14)	28,276	25255	37882.50	25255.00	0.00	336798.66	22.02.2019 Minutes awaited
BLC(New)	199(171)	53250	53250	79875.00	53250.00	2537.41	213799.96	
	Total	106,266	101220	151363.00	101220.00	10509.08	648122.26	

B. Additional information given by the State:

i.	No information on progress was furnished by the State
 11.	At a number of locations, the number of houses are less than 250 houses mandated
	under AHP vertical of PMAY (U), which are part of the demand of the city under AHP
	vertical. The CSMC has been requested to relax the condition as per para 6.4 of the
	PMAY (U) guidelines to facilitate construction of houses.
iii.	The State Government is yet to submit the copy of SLAC and SLSMC Minutes

C. CSMC observations:

i.	The State needs to expedite the demand survey process and submit HFAPoAs for all
	the approved cities under the Mission at the earliest.
 11.	Grounding of houses in approved projects is very poor it needs to be expedited so that

Minutes of the 43rd CSMC/25.02.2019

the construction can be completed as per schedule timeline.

- iii. Out of 691,498 houses sanctioned earlier, beneficiaries attached with valid Aadhaar are 1,38389 (20%)only. The State should expedite all MIS entries and beneficiary attachment. Utilization Certificates for Rs.334.63 cr. under PMAY (U) and Rs. 442.53 crore under iv. InNURM are pending. State should expedite submission of the pending UCs.Rs. 43.97 crore of excess fund under JnNURM is also lying with the State Government, which should be refunded at the earliest. Release of fund under PMAY (U) will be affected for non submission of the UCs. JnNURM: More than 36,000 completed houses constructed under JnNURM are v. remaining vacant. These houses may be allotted expeditiously to the beneficiaries of PMAY (U) after following due procedure. Beneficiaries already identified under InNURM must be given priority. For ISSR and AHP projects, State Government may place on record all required vi. approvals from the concerned authorities in a time bound manner. Similarly, BIS
- approvals from the concerned authorities in a time bound manner. Similarly, BIS standard and relevant provisions of NBC should be ensured in all projects. 1st instalment of Central Assistance for AHP projects will be released on confirmation by State Government about selection of Developer for the project and that work order has been placed.
- vii. SLAC and SLSMC Minutes for the proposal should be submitted immediately.

D. CSMC Decision:

In view of the above and after deliberations, CSMC

- i. accorded relaxation as per the provision at para 6.4 of PMAY (U)-HFA guidelines in respect of the AHP projects having less than 250 houses; and
- ii. approved Central Assistance and recommended for release of first instalment of the Central Assistance for the State of Maharashtra as under:

Component ⁺ F	Projects	houses	(Rs. in lakh)	(40%) Central Assistance (Rs. in lakh)	of Condition(s), if any, for release of 1 st instalment		
ISSR 0	03(03)	934	934.00	373.60	(i) subject to compliance to the observations at para 23		
AHP 2	20(17)	21,781	32,671.50	13,068.60	C(vi)&(vii) above. (ii) 2 AHP projects listed at S.		
AHP (PPP) 2	26(14)	25,255	37,882.50	15,153.00	No. 18-19 of Annexure XXII- B are approved 'in-principal'		
BLC(New) 1	199(171)	53,250	79,875.00	31,950.00	Compliance to the observations at para 23C(vii) and Aadhaar seeded beneficiary entries in MIS of PMAY (U).		

Project-wise details are given at Annexure XXII-A, XXII-B, XXII-C, XXII-D.

	Consideration of Central Assistance for 02 AHP (PPP)projectssubmitted by State of	
24	Maharashtra (Agenda 26)	

A. Basic Information:

The proposal under consideration of CSMC was for Central Assistance for 02 AHP (PPP)projects submitted by State of Maharashtra. The salient details of the proposal are as under:

	Projects (cities)		Assistance			contribution	Date of Appraisal by SLAC / approval of SLSMC
AHP (PPP)	2(1)	360	540.00	360.00	0.00	4636.80	21.02.2019/ 22.02.2019

B. CSMC observations:

For AHP projects, State Government may place on record all required approvals from the concerned authorities in a time bound manner. Similarly, BIS standard and relevant provisions of NBC should be ensured in all projects. 1st instalment of Central Assistance for AHP projects will be released on confirmation by State Government about selection of Developer for the project and that work order has been placed.

C: CSMC Decision:

After deliberations, the CSMC approved Central Assistance and recommended for release of first instalment of the Central Assistance for the State of Maharashtra as under:

Component	No. of Projects	No. of EWS houses		1 st instalment (40%) Central Assistance (Rs. in lakh)	of Condition(s), if any, for release of 1 st instalment
AHP (PPP)	2	360	540.00	216.00	Compliance to the observations at para 24B above.

Project-wise details are given at Annexure XXIII.

	Ratification of compliances for 11AHP (PPP) projects of Maharashtra approved in-principle in 34 th , 35 th , 36 th , 38 th and 39 th CSMC (Agenda 27)
--	--

A. Basic Information:

The CSMC was informed that the above projects have been approved in-principle in 34^{th} , 35^{th} , 36^{th} , 38^{th} and 39^{th} CSMC dated 30/05/2018, 25/6/2018, 24/07/2018, 26/09/2018 and Minutes of the 43^{rd} CSMC/25.02.2019

30/10/2018 respectively, for Central Assistance, under PMAY (Urban) subjected to compliance of following conditions:

- DPRs/Project Details (including project cost etc.) to be submitted
- Scrutiny report for the projects
- Release of Central Assistance will be subjected to ratification by CSMC

The State government has forwarded the DPR for scrutiny and ratification by the CSMC. There is change in number of of houses, thereby revising central share etc. as under:

Component	Projects	proposed		Assistance			contribution	Date of Appraisal by SLAC / approval of SLSMC
AHP (PPP) approved earlier	11 (4)	21813 (9734 EWS + 12079 LIG)	9734	14601.00	9734.00	0.00		SLAC and SLSMC minutes awaited
AHP (PPP) revised proposal	11 (4)	20209 (14652 EWS + 5557 LIG)	14652	21978.00	14652.00	0.00	468,878.80	minutes awarted

B. CSMC Observations:

For AHP projects, State Government may place on record all required approvals from the concerned authorities in a time bound manner. Similarly, BIS standard and relevant provisions of NBC should be ensured in all projects. 1st instalment of Central Assistance for AHP projects will be released on confirmation by State Government about selection of Developer for the project and that work order has been placed.

C: CSMC Decision:

After deliberations, the CSMC approved Central Assistance and recommended for release of first instalment of the Central Assistance for the State of Maharashtra as under:

Component	No. oi Projects	No. of EWS houses		1 st instalment (40%) Central Assistance (Rs. in lakh)	of Condition(s), if any, for release of 1 st instalment
AHP (PPP)	2	360	540.00	216.00	Compliance to the observations at para 25B and receipt of SLAC and SLSMC minutes.

Project-wise details are given at Annexure XXIV.

	Compliance to the observations made by the CSMC for AHP projects for 30,000
26	houses at Solapur, Maharashtra sanctioned in 24 th CSMC meeting held on 24 th
	July 2017 (Agenda 28)

A. Basic Information:

The Committee was informed that AHP project for 30,000 houses at Solapur has been sanctioned in 24th CSMC on 24th July 2017.Government of Maharashtra videletter no PMAY-2018/CR-166/GND-2 dated 25th February 2019 requested that considering the progress on the project on ground, Government of Maharashtra gave an exception to the condition of bank guarantee and issued a GR dated 16th October2018 to release its 1st instalment of Rs. 120 Crore from the state share to Ray Nagar Federation. Accordingly, it was requested that the Central Assistance may kindly be released. MHADA, SLNA of State Government of Maharashtra shall take the responsibility to release funds as per progress of project and its completion.

B. CSMC observations:

The assurance through the above letter was discussed in CSMC meeting and it was desired that the assurance of Government of Maharashtra need to be confirmed up by ensuring that MHADA shall undertake the responsibility for getting these houses completed and funds will be released to Government of Maharashtra which will be further released to MHADA.The proposal of waiver of bank guarantee for Central Assistance is agreed to provided that the State Government of Maharashtra is assuring this through a letter as stated above.

Subsequently, Government of Maharashtra through its letter No. PMAY-2018/CR-166/GND-2 dated 26 February 2019, clarified that "Government of Maharashtra ensures that MHADA shall undertake the responsibility for getting these houses completed. The funds may be released to Government of Maharashtra which will be further released to MHADA."

C: CSMC Decision:

In the view of above, the proposal for release of 1stinstalment of Central Assistance for the AHP project of Solapur is considered as per the commitment by the State Government to ensure completion of the project through MHADA and a Local Level Committee (constituted vide letter no. 473/17 dated 04/12/2017)which is formed for its physical and financial monitoring. The first instalment of central assistance recommended for release to State Government, in proportion to dwelling units taken up in phased manner.

27	GENERAL OBSERVATIONS
----	----------------------

i. It was directed that all States/UTs should saturate their total demand for sanction in the year 2018-19 itself, which would enable them to complete all the houses by 2021-22 along with UCs and completion certificates etc.

- ii. States/UTs should ensure that the PMAY (U) logo is displayed in front of all housing units constructed under funding support of the Government of India. However, State/UTs should not display any such information which may amount to violation of Model Code of Conduct (MCC) as per instruction issued by the Election Commission of India/State Election Commissions from time to time.
- iii. State Governments may prepare short films, printed literature/documents on projects undertaken under PMAY (U) to showcase how lives of beneficiaries have transformed. It should be widely circulated both in print and electronic media and also in various social media platforms for generating awareness. The State Government should also share with the Ministry high resolution photographs and video testimonials of beneficiaries whose houses have been completed.
- iv. The State/UT Governments should consider ISSR component of PMAY (U) for rehabilitation of slums by using land as a resource and which is available with the State/UT/ULBs.
- v. The Government of India has released Rs. 8000 crore under Extra Budgetary Resource (EBR), over and above budgetary allocation, to the State/UT Governments/CNAs in the FY 2017-18. The EBR fund is an interest bearing fund and it is important that the funds so released to the State do not remain parked with SLNA/State Government, but is utilized on fast pace for the purpose it has been released. Any interest earned on the parked fund will be adjusted/ recovered against subsequent instalments in the sanctioned projects under PMAY (U).
- vi. The Central funds in general and EBR funds in particular released under PMAY(U) mission should be passed on to the ULBs/Implementing Agencies within the time frame stipulated in the respective sanction orders and registration of all ULBs on PFMS may be ensured by all State/UT Governments. This is a very important matter hence appropriate arrangements and safeguards must be built in.
- vii. With regard to the vacant houses, if any, under JnNURM, the State Governments/UTs should look for realistic, pragmatic options so as to allot these houses to eligible beneficiaries in urban areas without any further delay.
- viii. The Secretary (MoHUA) desired the States/UTs to collect data with respect to houses of EWS/LIG category being constructed through State sponsored schemes, Development Authorities, Housing Boards, Private Developers and Individual constructions in all statutory towns. Director, NBO will coordinate the efforts and will update regularly the progress made.
- ix. A robust MIS System being critical for PMAY (U) Mission. States need to constantly monitor the linking of beneficiaries to sanctioned projects in PMAY (U)-MIS. All States/UTs to ensure that the Aadhaar details of beneficiaries with regards to their number and name is accurate while updating in MIS.
- x. Under PFMS/DBT process, the funds would have to be transferred at every stage only through electronic mode for Beneficiary Led individual house Construction (BLC) under PMAY (U).The bank account details of the beneficiaries should necessarily be mapped so that the funds can flow to the beneficiaries' bank account directly. There should also be 100% Aadhaar linkages of beneficiaries in all AHP, BLC, ISSR and CLSS cases.

- xi. State/UTs to expedite finalisation of agencies for TPQM and Social Audit as per the guidelines.
- xii. Since Rajiv Awas Yojana (RAY) is subsumed in Pradhan Mantri Awas Yojana PMAY (U), Third Party Quality and Monitoring Agencies (TPQMA) appointed for PMAY (U) may also certify quality aspects of RAY projects.
- xiii. States/UTs need to expedite grounding of approved projects so that they are completed within the timeline.
- xiv. The States/UTs should submit project proposals for consideration of CSMC by <u>15th of</u> <u>each month</u> so that site scrutiny/desk scrutiny in respect of identified DPRs can be done before the CSMC holds meeting.
- xv. HFAPoA should have been submitted prior to bringing project proposals for that city. If not, justification for delay should be provided.
- xvi. The State/UT Governments may make provision of cistern in toilet, two platforms in kitchen, cemented almirah/slab, storage space in living room, loft, etc. which are basic requirement for a family. Similarly, plantation drive may be organised on completion of construction work especially in AHP and ISSR projects to increase green cover at the locality. In BLC projects, houses should be constructed little away from the existing road, wherever possible, for better planning and ease of traffic movement. It was reiterated that PMAY (U) addresses the aspiration of human being for a better and dignified life. All out efforts should be made to provide maximum facilities.
- xvii. Housing demand along with infrastructure in aspirational districts to be prioritised and completed immediately.
- xviii. The State/UT governments may consider G+7 units under AHP and ISSR projects with lift facility as land is a scarce resource. The maintenance cost of the lift can be managed by the resident welfare society once houses are occupied.
- xix. States/UTs may prefer arranging rent to the beneficiaries during the interim period of construction of houses under ISSR projects for its speedy completion.
- xx. States/UTs should implement innovative, cost effective and high quality construction technologies for constructing the housing units under PMAY (U) and document the same. The tender documents should preferably be technology neutral and a clause of quality assurance for the potential bidders should be included.
- xxi. First instalment of Central Assistance in case of BLC/ISSR projects shall be released on the basis of Aadhaar seeded beneficiaries in PMAY (U)-MIS.
- xxii. Further, the first instalment of Central Assistance in respect of ISSR and AHP projects shall be released on confirmation from the State/UT Government(s) about selection of Developer and issuance of work order. With respect to AHP projects, the 2nd instalment of Central Assistance shall be released after Aadhaar seeding of all beneficiaries is captured in the project and entered in PMAY (U)-MIS by the State/UT Governments.
- xxiii. State Level Appraisal Committee is expected to thoroughly appraise the DPRs before submitting the same to State Level Sanctioning & Monitoring Committee for approval. Combining SLAC and SLSMC meeting is not permissible as the mandate of the two bodies is distinct.

- xxiv. Allotment of houses in AHP and ISSR vertical of PMAY (U) should be Aadhaar enabled, provision for which has already been made in PMAY (U)-MIS.
- xxv. State/UT Governments may offer incentives through additional FAR for rehabilitation of slums on private land through ISSR. Increase of FAR upto 50% can be considered which will incentivise developers to undertake construction work on privately owned land for meeting the "Housing for All" goal.
- xxvi. State/UT Governments should exempt sanctioning of building plan on plot size less than 100 sq. metre. States/UTs may also prepare and circulate standard building plan designs for a plot size up to 100 sq. metre.
- xxvii. State/UT Governments are advised to ensure that:
 - a. Adequate infrastructure is provided including individual water, sanitation and electricity connections.
 - b. There should be no duplication/change in the identified beneficiaries
 - c. Demarcation of land and mutation is carried out before implementation
 - d. The design and construction of houses is disaster resilient and the specifications conform to IS/ NBC norms.
- xxviii. The MoHUA has formulated 'PPP Models for Affordable Housing' to enable States/ UTs to facilitate private sector participation, in order to meet the growing need of affordable housing in the country. The States/UTs are advised to make use of these guidelines suitably for PPP projects on affordable housing.
- xxix. It has come to notice that some individual/organizations are collecting registration money etc. from potential beneficiaries seeking dwelling units in PMAY (U) fraudulently. The Ministry of Housing and Urban Affairs has not authorized any individual/organization/agency to collect application/registration fee for applying for houses in PMAY (U). Thus, no individual/agency/organization can collect any money/application fee from the beneficiary for enrolment under PMAY (U). All State/UT Governments may also issue disclaimer to this effect in their relevant websites/advertisements etc. to stop this kind of fraudulent activity.
- xxx. Affordable Housing Fund of Rs. 16,000 crore has been created under National Housing Bank (NHB) for refinancing purpose. State/UT governments may consider facilitating beneficiary contribution out of this fund. NHB may circulate the eligibility guidelines to all States/UT Governments urgently.
- xxxi. The Ministry has launched a PMAY (U) Mobile App to enable beneficiaries to upload their photos with their house and a vedio clip where beneficiaries share experience of owning a house under PMAY (U) as testimonials. The App can be downloaded from Google Play Store. The State/UTs may inform their beneficiaries to upload the same using this Mobile App.

The meeting ended with a vote of thanks to the Chair.

List of participants in the 43rd meeting of Central Sanctioning & Monitoring Committee CSMC) of PMAY (U) held under the chairmanship of Secretary (HUA) on 25.02.2019

1	Shri Durga Shanker Mishra, Secretary, M/o HUAin Chair
2	Ms. Jhanja Tripathy, JS &FA, M/o HUA, Nirman Bhawan, New Delhi.
3	Shri Amrit Abhijat, JS & MD (HFA), M/o HUA, Nirman Bhawan, New Delhi.
4	Dr. Chandramani Sharma, Dy. Director General, (HFA-IV), M/o HUA, Nirman Bhawan, New Delhi.
5	Shri R.K. Gautam, Director (HFA-V), M/o HUA, Nirman Bhawan, New Delhi.
6	Shri R.S. Singh, Director (HFA-I), M/o HUA, Nirman Bhavan, New Delhi
7	Shri Shailendra Vikram Singh, Director IFD-II, M/o HUA, Nirman Bhavan , New Delhi.
8	Shri Umraw Singh, Director, NBO, Nirman Bhavan, New Delhi.
9	Shri S.C. Jana, Dy Secretary, (HFA-III), M/o HUA, Nirman Bhavan, New Delhi
10	Ms. Anita Sirohiwal, Deputy Director (HFA-I), M/o HUA, Nirman Bhawan, New Delhi.
11	Shri Rahul Mahana, US (HFA-IV), M/o HUA , Nirman Bhawan, New Delhi.
12	Shri Jagdish Gupta, US (HFA-I), M/o HUA , Nirman Bhawan, New Delhi.
13	Shri Vinod Gupta, US (HFA-III), M/o HUA , Nirman Bhawan, New Delhi.
14	Shri B.K. Mandal, US (HFA-V) , M/o HUA , Nirman Bhawan, New Delhi.
15	Ms. Usha P Mahavir, ED (Project) HUDCO New Delhi.
16	Shri H.T. Suresh, ED (P), HUDCO, New Delhi.
17	Dr. Shailesh Kr. Agrawal, ED, BMTPC, Lodhi Road, New Delhi
18	Shri D.P. Singh, D.O., BMTPC, M/o HUA , Nirman Bhawan,New Delhi.
19	Shri Arvind Kumar, DC-MIS, BMTPC, M/o HUA, Nirman Bhavan, New Delhi.
20	Shri Akash Mathur, D.O., BMTPC, M/o HUA , Nirman Bhawan,New Delhi.
21	Shri Praveen Suri, S. Analyst, BMTPC, M/o HUA , Nirman Bhawan,New Delhi.
22	Shri Binoda Nand Jha, UD & Housing Deptt., Bihar.
23	Shri Vikas Mishra, Add. Commissioner, UD & Housing Deptt., Madhya Pradesh.
24	Shri Harikishore, Mission Director, Kerala.
25	Shri Suvasish Das, Mission Director PMAY)(U), Assam.
26	Shri S. Rama Chandra, Chief Executive Officer, Slum Clearance Board, Puducherry.
27	Shri V. Sathyamurthy, C.T.P, Puducherry.
28	Shri Moonis Ahmed Ansari, UAD, Madhya Pradesh.
29	Shri Suresh Chandra Dalai, Mission Director, H & UD, Odisha.
30	Ms. Nidhi Satokar, Directorate of Urban Local Bodies, Haryana.
31	Shri Aman Godhara, SLTC, Haryana.
32	Shri Lochan Sehra, AHM, Gujarat.
33	Shri Bhavin Patel, AHM, Gujarat.
34	Ms. W. Syrein, Urban Deptt. Authority, Meghalaya.
35	Shri Anuj Shirvastava, SUDA, Chattisgarh.
36	Shri Keshia Sangma, Deptt of Urban Affairs, Meghalaya.
l	

Minutes of the 43rd CSMC/25.02.2019

37	Shri Sunil. S. Sadhwani, MHADA, Maharashtara.
38	Shri Prashant M. Waghmare, Pune Municipal Corporation, Maharashtar
39	Shri M.S.Shanmuhgam, M.D., T.N.S.B, Tamil Nadu.
40	Shri Dinesh Sharma, AMD, SUDA, Haryana.
41	Ms. Manjit Kaur, CTP, ULB Deptt., Haryana.
42	Shri M. Sreemannarayana, APTIDCO, Andhra Pradesh.
43	Shri Dinesh Kokade, Joint Director, PMAY, Maharashtra.
44	Shri Prashant Chaudhry, Maharashtra.
45	Shri Sagar F. Gandhi, Maharashtra.
46	Shri Balaraju .N.P, KSDB, Bengaluru.
47	Shri K.Chandra Kumar Singh, Municipal Commissioner, Manipur.
48	Ms. Narmada Devi, Cheif Town Planner, Manipur.
49	Shri DK Meena, PD(Housing), RUDSICO, Rajasthan.
50	Shri Saumil Ranjan Chaubey, Addl. CEO, SUDA, Chhattisgarh.
51	Shri Ameet Kumar, Director, SUDA, Jharkhand.
52	Shri K. Chakravarthy, General Manager, N.H.B, Delhi.
53	Shri Umesh Pratap Singh, Director, SUDA, Uttar Pradesh.
54	Shri S. Muralidharan, HUDCO, New Delhi.
55	Shri H.T. Suresh, ED (P), HUDCO, New Delhi.
56	Shri Anuj Rastogi, DGM, N.H.B, New Delhi.
57	Shri Kunal Kataria, SUDA, Uttar Pradesh.
58	Shri Ashish Jain, Manager, NHB, New Delhi.
59	Shri Satish Verma, UAD, Chattisgarh,
60	Shri Dinesh Kumar, UD & HD, Jharkhand.
61	Shri Sanjay Kumar, Assistant Director, UD & HD, Jharkhand.
62	Shri Rajesh Vyas, Resident Manager, RUDSICO, Rajasthan.
63	Shri Om Prakash, Project Engineer, RUDSICO, Rajasthan.
64	Shri M. Manas Singh, Town Planning Deptt. Manipur.
65	Shri Sacheen Pukhrambam, MIS- Specialist(CLTC), Manipur.
66	Ms Roshini Pillai, Kudumbashree, Kerala.
67	Dr. D. Kaval Kumar, PMU- M/o HUA , Nirman Bhawan, New Delhi.
68	Shri J.K. Prasad, PMU- M/o HUA , Nirman Bhawan, New Delhi.
69	Ms Lavanya Gotety, CB-Coordinator, PMU- M/o HUA , Nirman Bhawan, New Delhi.
70	Dr. Sunil Pareek, Regional Coordinator, PMU- M/o HUA , Nirman Bhawan, New Delhi.
71	Shri R.M. Ravi, Regional Coordinator, PMU- M/o HUA, Nirman Bhawan, New Delhi.
72	Ms. Dipti Singh, PMU- M/o HUA , Nirman Bhawan,New Delhi.
73	Ms. Pooja Gupta, PMU- M/o HUA , Nirman Bhawan,New Delhi.
74	Ms. Chandana De Sarkar, PMU- M/o HUA , Nirman Bhawan, New Delhi.
75	Shri Manish Kumar, PMU-M/o HUA, Nirman Bhawan, New Delhi
l	

Minutes of the 43rd CSMC/25.02.2019

76	Shri A.B.Kumar, PMU- Lead Engineer, M/o HUA , Nirman Bhawan, New Delhi.
77	Shri Manikandan. K.P., PMU- M/o HUA , Nirman Bhawan, New Delhi.

Annexure II-A: Salient details of 07 AHP projects of State of Andhra Pradesh

(Rs. in crore)

					Project Cost		
S.No	City/ULB/UDAs	No.of EWS Houses	Total Project Cost	Central Assistance (@Rs. 1.5 Lakhs)	State Share (@Rs. 1.0 Lakhs, 0.5Lakhs for UDAs)	State Share (@Rs. 1.0 Lakhs, Beneficiary Share 0.5Lakhs for UDAs) (Rs. In Lakhs) Assistance	Ist Instalments @40% of Centra Assistance
- -	Visakhapatnam-II	5000	4432.75	750.00	750.00	1843.00	300.00
7	Visakhapatnam-III	45000	3986.77	675.00	675.00	1656.00	270.00
3	Machilipatnam	5000	407.58	75.00	75.00	127.32	30.00
4	Tenali	1920	131.11	28.80	28.80	53.85	11.52
5	Velpuru (EUDA)	1008	78.42	15.12	15.12	46.87	6.048
6	Visakhapatnam (VMRDA)	640	63.01	9.60	9.60	28.93	3.84
7	Kuppam (PKMUDA)	2000	115.00	30.00	45.00	30.00	12.00
	Total	105568	9214.644	1583.520	1598.520	3785.969	633.408

Minutes of the 43rd CSMC/25.02.2019

Z

....

ľ

(Rs. in crore,

SN0 Vulb/UDAs Noof EWS EWS FEWS Noof EWS EWS FEWS Noof EWS EWS FEWS Noof EWS FEWS Noof EWS FEWS State FEWS State FEWS State FEWS State FEWS Reneficiany FEWS Intachis, FEWS Intachis Intachis Intachis<				Befici	Beficiary Details				Project Cost		
Punganuru(ULB) 1082 988 83 11 37.87 16.23 10.82 10.82 10.82 Chitocor(ULB) 1201 964 216 21 42.04 18.02 12.01 12.01 12.01 Kandukur(ULB) 11201 964 216 21 42.04 18.02 12.01 12.01 12.01 Kandukur(ULB) 172 136 36 0 6.02 2.58 1.72 1.72 1.72 Nuzvid(ULB) 420 305 90 25 14.70 6.30 4.20 4.19 7.72 Nuzvid(ULB) 915 826 76 13 32.03 13.73 9.15 9.15 Dhone(ULB) 910 826 76 13 32.03 13.73 9.15 9.15 Tumi(GUDA) 310 266 44 0 7.75 4.65 1.55 1.55 Iti(GUDA) 310 13 0 3.30 13.83 9.06 </th <th>S.No</th> <th></th> <th>No.of EWS Houses</th> <th>General</th> <th>SC</th> <th>ST</th> <th>Total Project Cost</th> <th>Central Assitance (@Rs. 1.5 Lakhs)</th> <th>State Share (@Rs. 1.0 Lakhs, 0.5Lakhs for UDAs)</th> <th>Beneficiary Share (Rs. In Lakhs)</th> <th>Ist Instalments @40% of Central Assitance</th>	S.No		No.of EWS Houses	General	SC	ST	Total Project Cost	Central Assitance (@Rs. 1.5 Lakhs)	State Share (@Rs. 1.0 Lakhs, 0.5Lakhs for UDAs)	Beneficiary Share (Rs. In Lakhs)	Ist Instalments @40% of Central Assitance
Chittoor(ULB) 1201 964 216 21 4204 18.02 12.01 12.01 12.01 Kandukur(ULB) 419 297 98 24 14.67 6.29 4.19 1.72 1.12 R.C.Puram(ULB) 172 136 36 0 6.02 2.58 1.72 1.72 1.72 Nuzvid(ULB) 420 305 90 25 14.70 6.30 4.20 4.20 1.72 1.72 1.72 Nuzvid(ULB) 915 826 76 13 32.03 13.73 9.15 9.15 9.15 Dhone(ULB) 915 826 76 13 32.03 13.73 9.15 9.15 1.55	-	Punganuru(ULB)	1082	988	83	11	37.87	16.23	10.82	10.82	6,49
Kandukur(ULB)419297982414.676.294.194.194.19R.C.Puram(ULB)1721363606.022.581.721.721.72Nuzvid(ULB)420305902514.706.304.204.201.72Dhone(ULB)915826761332.0313.739.159.159.15Tuni(GUDA)3102664407.754.651.559.159.15Kinampudi1321191303.301.980.660.660.66Mandapeus3993346239.985.992.002.001.55Mandapeus39933471897168.34075.7046.29546.29546.295	12	Chittoor(ULB)	1201	964	216	21	42.04	18.02	12.01	12.01	7.21
R.C.Puram(ULB) 172 136 36 0 6.02 2.58 1.72 1.72 Nuzvid(ULB) 420 305 90 25 14.70 6.30 4.20 4.20 Dhone(ULB) 915 826 76 13 32.03 13.73 9.15 9.15 Tuni(GUDA) 310 266 44 0 7.75 4.65 1.55 1.55 Kinhampudi- III(GUDA) 132 119 13 0 3.30 1.98 0.66 0.66 1.55 Mandapeta- III(GUDA) 399 334 62 3 9.98 5.99 2.00 2.00 2.00 1.55 1.55 Mandapeta- III(GUDA) 399 334 62 3 9.98 5.99 2.00 2.00 2.00 1.55 1.55 1.55 1.55 1.55 1.55 1.55 1.55 1.55 1.55 1.55 1.55 1.55 1.55 1.55 1.55 1.55 1.55<	3	Kandukur(ULB)	419	297	98	24	14.67	6.29	4.19	4.19	2.51
Nuzvid(ULB) 420 305 90 25 14.70 6.30 4.20 <	4	R.C.Puram(ULB)	172	136	36	0	6.02	2.58	1.72	1.72	1.03
Dhone(ULB) 915 826 76 13 32.03 13.73 9.15 9.15 9.15 9.15 Tuni(GUDA) 310 266 44 0 7.75 4.65 1.55 1.55 1.55 1.55 Kirlampudi- III(GUDA) 132 119 13 0 3.30 1.98 0.66 0.66 0.66 0.66 1.55 1.50 1.50 1.50	5	Nuzvid(ULB)	420	305	90	25	14.70	6.30	4.20	4.20	2.52
Tuni(GUDA) 310 266 44 0 7.75 4.65 1.55 1.55 1.55 Kirlampudi- 132 119 13 0 3.30 1.98 0.66 0.66 0.66 1.55 1.55 1.55 1.55 Mandapeta- 399 334 62 3 9.98 5.99 2.00 2.00 2.00 1.06 1.055 <t< td=""><td>9</td><td>Dhone(ULB)</td><td>915</td><td>826</td><td>76</td><td>13</td><td>32.03</td><td>13.73</td><td>9.15</td><td>9.15</td><td>5.49</td></t<>	9	Dhone(ULB)	915	826	76	13	32.03	13.73	9.15	9.15	5.49
Kirlampudi- III(GUDA) 132 119 13 0 3.30 1.98 0.66 0.66 Mandapeta- III(GUDA) 399 334 62 3 9.98 5.99 2.00 2.00 Mil(GUDA) 5050 4235 718 97 168.340 75.750 46.295 46.295	7	Tuni(GUDA)	310	266	44	0	7.75	4.65	1.55	1.55	1.86
Mandapeta- III(GUDA) 399 334 62 3 9.98 5.99 2.00 2.00 III(GUDA) 5050 4235 718 97 168.340 75.750 46.295 46.295	ø	Kirlampudi- III(GUDA)	132	119	13	0	3.30	1.98	0.66	0.66	0.79
5050 4235 718 97 168.340 75.750 46.295 46.295	6	Mandapeta- III(GUDA)	399	334	62	3	9.98	5.99	2.00	2.00	2.39
		Total	5050	4235	718	L6	168.340	75.750	46.295	46.295	30.30

Annexure II-B: Salient details of 09 BLC (N) projects of State of Andhra Pradesh

.

Minutes of the 43 CSMC/25.02.2019

•

S

Annexure III: Salient Details of 19 BLC (New) Projects submitted by Kerala Govt.

.

Rs. in lakhs

					l	1		1			,	l
1st Instalment (40% of Central Share)	15.60	112.80	121.80	133.20	36.60	169,80	198.00	256.20	63.60	18.60	21.60	γ
Total Project Cost	104.00	752.00	812.00	888.00	244.00	1132.00	1320.00	1708.00	424.00	124.00	144.00	
ULB Share	52.00	376.00	406.00	440.00	122.00	544.00	660.00	854.00	204.00	62.00	72.00	
State Share	13.00	94.00	101.50	115.00	30.50	163.50	165.00	213.50	61.00	15.50	18.00	
Central assistance	39.00	282.00	304.50	333.00	91.50	424.50	495.00	640.50	159.00	46.50	54.00	
ST	0	0	5	0	0	4	0	0	0	0	0	
sc	4	50	16	49	17	31	98	8	11	63	s	
General	22	138	182	173	44	248	232	339	95	29	31	
Houses	26	188	203	222	61	283	330	427	106	31	36	2.2019
ULB Name	Sreekandapuram	Kottarakkara	Koduvally	Cherplassery	South Paravoor	Mannarkkad	Shoranur	Kondotty	Parappanangady	Tirurangadi	Koohtattukulam	Minutes of the 43 CSMC/25.02.2019
2° SI		5	6	4	ъ S	9	7	œ	¢.	10	11	Minute

38.40	105.00	82.20	284.40	382.20	152.40	129.60	194.40	2,516.40		
256.00	700.00	548.00	1896.00	2548.00	1016.00	864.00	1296.00	16,776.00		
128.00	340.00	274.00	948.00	1272.00	508.00	432.00	648.00	8,342.00		
32.00	97.50	68.50	237.00	320.50	127.00	108.00	162.00	2143.00		
96.00	262.50	205.50	711.00	955.50	381.00	324.00	486.00	6,291.00		
1	1	0	0	0		£	0	15		
1	8	5	14	65	32	15	40	548		
62	166	135	460	572	221	198	284	3631		
64	175	137	474	637	254	216	324	4194		
Nileswaram	Kattapana	Erattupetta	Thanur	Manjeri	Ponnani	Mananthavady	Wadakkanchery	Total	- 2	
12	13	14	15	16	17	18	19			

.

Minutes of the 43 CSMC/25.02.2019

,

Annexure IV: Salient details of 10 BLC (New Construction) projects proposed by State Govt. of Assam

(Rs. in lakh)

.

s.	Name of the	No. of		Beneficiary Details	y Details				Project Cost	òst	
·01	Town/ULB	Benefici	GENER	sc	ST	OBC	Total	Central Assistance	State Share	Beneficiary Share	1 st installment of Central
			ł				cost				Assistance (40%)
	Karimeani /	114					274.77	171.00	57.00	46.77	68.40
	Badarpur TC		11	19	00	81					
5	Bokolia TC	291	17	32	132	110	787.13	436.50	145.50	205.13	174.60
	Dhine MB	154	75	23	00	56	370.60	231.00	77.00	62.60	92.40
4	Diphu TC	205	90	03	187	60	569.06	307.50	102.50	159.06	123.00
5	Diphu TC	193	07	04	173	60	521.31	289.50	96.50	135.31	115.80
0	Dokmoka TC	43	03	04	35	10	120.53	64.50	21.50	34.53	25.80
-	Howraghat TC	68	60	20	17	22	181.92	102.00	34.00	45.92	40.80
<u>∞</u>	Katimganj MB	136	17	42	00	17	364.51	204.00	68.00	92.51	81:60
6	Mariani TC	05	02	00	00	03	13.33	7.50	2.50	3.33	3.00
10	Guwahati	210	149	26	13	22	627.90	315.00	105.00	207.90	126.00
	Total	1419	422	173	557	267	3831.06	2128.50	709.50	993.06	851.40

Frank

.

·....

Annexure V: Salient Details of 18 BLC (New) Projects submitted by Bihar

Rs. in lakhs

Name of The Project DUs Gei considered	General O	OBC	sc	ST	DU Cost	Total Cost of the	Central Assistance (@1.50	State Assistance (@0.50	Beneficiary Share	1st installment of Central
		i				Projects	lakh)	lakh)		Assistance (40%)
Amarpur Phase-III 427 38 278 111		111		0	5.395	2303.665	640.50	213.50	1449.665	256.20
Arwal Phase-III 1217 53 1004 150		150		10	5.391	6560.847	1825.50	608.50	4126.847	730.20
Bairgania Phase-III 397 270 21 106		106		0	5.836	2316.892	595.50	198.50	1522.892	238.20
Begusarai Phase-III 126 24 68 34		34		0	5.483	690.858	189.00	63.00	438.858	75.60
Bettiah PH-II 908 118 689 59		59		42	6.026	5471.608	1362.00	454.00	3655.608	544.80
Dhaka Phase-V 703 465 162 76	<u> </u>	76		o	5.832	4099.896	1054.50	351.50	2693.896	421.80
Fatuha Phase-IV 248 14 153 70		20	<u> </u>	11	5.546	1375.408	372.00	124.00	879.408	148.80
Gopalganj Phase-II 247 7 166 71	<u> </u>	7		£	5.746	1419.262	370.50	123.50	925.262	148.20
Jhanjharpur Phase-IV 659 59 476 124	<u> </u>	15	+	0	5.901	3888.759	988.50	329.50	2570.759	395.40
Khagaul Phase-II 64 4 41 19		13		0	5.458	349.312	96.00	32.00	221.312	38.40
Lalganj PH-III 1413 66 1113 234		53	 	0	5.552	7844.976	2119.50	706.50	5018.976	847.80
Munger Phase-II 794 69 549 152		15	~	24	5.467	4340.798	1191.00	397.00	2752.798	476.40
Navinagar PH-II 709 156 363 190		100		0	5.584	3959.056	1063.50	354.50	2541.056	425.40

trank a 0

354.60	73.20	439.80	73.20	362.40	6050.40
35,	73	43	73	36	
2244.027	441.152	2852.103	467.992	2143.596	36946.207
295.50	61.00	366.50	61.00	302.00	5042.00
886.50	183.00	1099.50	183.00	909.00	15126.00
3426.027	685.152	4318.103	711.992	3351.596	57114.207
5.797	5.616	5.891	5.836	5.549	
0	0	0	0	0	6
186	55	201	19	20	1927
389	60	478	97	321	6428
16	2	54	9	213	1639
591	122	733	122	604	10084
Pakridayal PH-IV	Samastipur PH-II	Simri Bakhtiyarpur Phase-IV	Sitamarhi PH-III	Teghra PH-III	Total
14	15	16	17	18	



- - -

....

Minutes of the 43 CSMC/25.02.2019

•

344.04 344.04 94.63 94.63 94.63 99.25 58.75 57.825 57.833 106.92 1187.09 187.09 187.09 187.09 187.09 187.09 196.86 795.47 795.47 706.44 128.40 83.05 83.05 77.59	Sr. No.	District Name	Name of the City	No. of Beneficiary	Beneĥ	Beneficiary Details	tails	Central Share	State Share	Beneficiary	Total	Ist Instalment of Central
Basara Jagdalpur 116 75 14 27 174,00 90726 79,313 34,04 Kondagson Stondagson 31 21 3 7 46,50 24,95 23,18 94,63 Kondagson BadhBachell 31 21 3 7 46,50 24,95 23,18 94,63 Dikmak BadhBachell 31 1 7 26,50 25,153 14,97 57,01 Sukma Konta 18 10 1 7 27,00 15,03 14,97 57,01 Sukma Konta 18 10 1 7 27,00 15,03 14,137 50,24 Dammari Nagir 21 19 2 0 385,50 57,53 51,51 502,54 51,65 Dammari Nagir 24,6 3 5 0 35,25 51,454 52,524 10,630 Balodabzar Kasdol 46 3					GEN	sc	ST			onare		Share (40 % of Central share)
Kondagon31213746.5024.9523.1894.6394.63Kondagon $\overline{Fauagon}$ 311901246.5026.1726.5399.25DamewalaBadBacheli19501428.5015.0314.9757.01SukraKonas19501428.5015.0314.9757.01SukraKonas65757904098.5015.0314.9757.01SukraKonas1921192031.0314.9757.01RapuKonas1321192031.0314.9757.01DhamariNagri21192031.0357.5357.0157.03DhamariNagri21192031.0028.2627.66106.92DhamariMasamund58535051.0028.2627.66106.92MasamundMasamund585351196.0038.2736.71181.83DhamariRajan4637058.2627.66106.9256.7577.93DhamariRajabarkKaselol4671186.0038.2237.15144.37GariyabandhRajapur10632720637.50210.22267.7575.41BilaspurSilaspur2045	Ļ,	Bastar	Jagdalpur	116	75	14	27	174.00	90.726	79.313	344.04	69.60
KondagonFarasgon311901246.50 26.17 26.58 99.25 99.25 DantevadaBadibacheli195014 285.50 15.4914.76 58.75 58.75 SukmaKonta657 527 90015.4914.76 58.75 57.01 SukmaKonta657 527 900 985.50 51.51 2004.54 RupurRapur657 527 90 0 31.51 2024.54 DhantariDhantari1891561419 285.50 51.51 2024.54 DhantariDhantari1891561419 285.50 51.51 2024.54 BalochbazarKastol 46 34 26 8 0 58 57.52 144.37 BalochbazarKastol 46 39 7 0 80.00 80.55 57.55 144.37 BalochbazarKastol 46 39 7 0 80.00 93.81 90.71 90.716 GaryabandhFingehnur 63 45 1 186.00 93.81 90.71 90.716 GaryabandhFingehnur 233 227 20 000 49.71 181.83 GaryabandhFingehnur 233 227 20 6 77.92 205.75 79.46 BilaepurGaryabandhGaryabandh 63 9 1 1 93.61 <	6	Kondagaon	Kondagaon	31	21	3	7	46.50	24.95	23.18	94.63	18.60
Dantexada BadiBacheli 19 5 0 14 28.50 15.49 14.76 58.75 Sukma Konta 18 10 1 7 27.00 15.03 1497 57.01 Sukma Konta 18 10 1 7 203.454 57.03 51.51 203.454 Sukmat Nagri 21 19 2 0 31.50 17.11 16.13 64.73 Dhannati Nagri 1889 53 5 0 31.50 15.2.82 141.93 57.825 Balodabazat Kasdol 46 39 7 0 80.00 38.22 37.15 143.37 Balodabazat Kasdol 46 39 7 0 80.00 93.81 380.71 Balodabazat Kasdol 46 39 7 0 80.50 52.12 50.24 196.86 Baloubazat Kasdol 64.5 18 10 80.5	ε	Kondagaon	Farasgaon	31	19	0	12	46.50	26.17	26.58	99.25	18.60
SolitmaKonta18101727,0015,0314,9757,0157,01RaipurRaipur6575279040985,50527,53511,512024,54DhamtatiNagri21192031,5017,1116,1364,7364,73DhamtatiNagri211891561419283,50152,82141,93578,25578,25BubdabazatTubantati1891561419283,50152,8231,1510,692BalodabazatKasdol46337087,0038,2531,1510,692BalodabazatKasdol46397087,0038,2531,15143,35BalodabazatKasdol467087,0038,2531,15143,35BalodabazatKasdol12498251186,0093,8138,071GariyabandhFingeshwar604351290,0049,4147,68187,69GariyabandhFingeshwar604351290,0049,4147,68187,69GariyabandhFingeshwar604351290,0049,4147,68187,69GariyabandhFingeshwar604351290,0049,4147,68187,69BalspurBlaspur117222670,44196,86 </td <td>4</td> <td>Dantewada</td> <td>BadiBacheli</td> <td>19</td> <td>5</td> <td>0</td> <td>14</td> <td>28.50</td> <td>15.49</td> <td>14.76</td> <td>58.75</td> <td>11.40</td>	4	Dantewada	BadiBacheli	19	5	0	14	28.50	15.49	14.76	58.75	11.40
RaipurRaipur6575279040985.50527.53511.512024.54DhamtariNagri21192031.5017.1116.1364.7364.73DhamtariDhamtari189156141928.350152.82141.93578.251BalochbazarTundra34268051.0028.2627.66106.9216.77181.83MahasanundMahasanund58535087.0048.0546.77181.83578.25BalochbazarKasdol46397087.0028.2627.66106.9278.74GaryabandhRaimar12498251186.00100.9093.8138.717GaryabandhFingehwar604351290.0049.4147.68187.09GaryabandhBalapur1249825171186.00100.9093.8138.71GaryabandhBalapur1111118.50717.65294.90705.47BilapurIttra3022244450.00210.22257.45795.47BilapurIttra302247110.50210.22257.45795.47BilapurIttra8172445210.22257.45795.47BilapurIttra817<	ۍ.	Sukma	Konta	18	10	1	7	27.00	15.03	14.97	57.01	10.80
DhamtariNagri21192031.5017.1116.13 64.73 64.73 DhamtariDhamtariDhamtari1891561419 578.25 141.93 578.25 578.25 169.22 578.25 116.92 578.25 116.92 578.25 116.92 578.25 116.92 578.25 116.92 578.25 116.92 578.25 116.92 578.25 116.92 578.25 116.92 578.25 116.92 578.25 116.92 578.25 116.92 578.25 116.92 578.25 116.92 578.25 116.92 578.25 116.92 578.25 116.92 578.25 116.52 578.25 116.52 578.25 116.52 578.25 114.37 114.37 BaloubazarKasdol 46 39 77 0 8700 88.22 371.50 124.37 114.37 114.37 GaryabandhFungeshvar 60 43 5 12 10 80.00 49.41 47.68 187.09 187.09 GaryabandhFungeshvar 60 43 5 12 106.00 238.22 257.47 196.86 GaryabandhFungeshvar 60 93 227 202 257.22 257.47 196.86 BalspurItitra 253 227 202 272.22 202.72 294.08 196.86 196.40 BalspurItitra 227 188 39 0	و	Raipur	Raipur	657	527	90	40	985.50	527.53	511.51	2024.54	394.20
DhamtariDhamtari189156141928.3.5015.2.82141.93578.25578.25BalodabazatTundta34268051.0028.2627.66106.9278.13MahasamundMahasamund58535087.0048.0546.77181.837BalodabazatKaedol46397069.0038.2237.15144.37181.83BalodabazatKasdol46397069.0038.2237.15144.377BalodabazatKasdol463971290.0049.4147.68187.097GariyabandhFingeshwar6043517194.5052.1250.24196.867GariyabandhGariyabandh63936571194.50510.22205.75795.477Bilaspur25327327027071.9377.45294.8076.447BilaspurBilaspur2181706918139.5077.45294.807BilaspurBilaspur221187446.447.6.4477BilaspurBilaspur2211837446.4524.007BilaspurTifra302244466.4524.0077Bilaspu	~	Dhamtari	Nagri	21	19	2	0	31.50	17.11	16.13	64.73	12.60
BalodabazatTundra 34 26 8 0 51.00 28.26 27.66 106.92 106.92 MahasamundMahasamundSakol 46 58 53 5 0 87.00 48.05 46.77 181.83 14.37 BalodabazatKasdol 46 39 7 0 69.00 38.22 37.15 144.37 181.83 GaryabandhFingeshwar 00 43 5 12 90.00 49.41 47.68 187.09 GaryabandhFingeshwar 00 43 5 12 90.00 49.41 47.68 187.09 GaryabandhFingeshwar 00 43 5 12 90.00 49.41 47.68 187.09 GaryabandhFingeshwar 00 43 5 12 90.00 49.41 47.68 187.09 GaryabandhFingeshwar 00 43 17 1 94.50 52.12 50.24 195.86 BilaspurGaryabandh 63 22 20 6 70.64 705.75 795.47 795.47 BilaspurGourella 30 22 4 4 $4.5.00$ 25.12 205.75 795.47 795.47 BilaspurMahar 81 30 21 12 6 4 4 $4.5.00$ 25.08 24.82 794.90 BilaspurTifra 30 21 18 4 4 $4.5.00$ 25.08	ഗ്	Dhamtari	Dhamtari	189	156	14	19	283.50	152.82	141.93	578.25	113.40
MahasamundMahasamund58535087.0048.0546.77181.831BalodabazarKasdol46397069.0038.2237.15144.3714.37BalodabazarKasdol46397069.0038.2237.15144.3714.37GariyabandhFingeshwar604351290.0049.4147.68187.09GariyabandhGariyabandh634517192.00210.2250.24196.86GariyabandhGariyabandh634517194.5052.1250.24196.86GariyabandhGariyabandh634517194.5052.1250.24196.86BilaspurGariyabandh63227206379.50210.22205.75795.47BilaspurGariyabandh81772444.500210.22205.75795.47BilaspurTiffa30224441.51.5077.45294.88BilaspurTiffa30224445.502205.75795.47BilaspurTiffa30224445.502205.75795.47BilaspurTiffa30224445.502205.75794.90BilaspurTiffa302118390340.5018.46<	9.	Balodabazar	Tundra	34	26	8	0	51.00	28.26	27.66	106.92	20.40
BalodabzarKasdol46397069.0038.2237.15144.37144.37GariyabandhRajim12498251186.00100.9093.81380.71380.71GariyabandhFingeshwar604351290.0049.4147.68187.0938.70GariyabandhGariyabandh634517194.5052.1250.24196.86795.47GariyabandhGariyabandh6322720677.9377.45294.90795.47BilaspurBilaspur25322720677.9377.45294.86795.47BilaspurJinspurTifra30224445.00210.22205.75795.47795.47BilaspurJinspurJinspurJinspur116930349.5077.9377.45294.88BilaspurMalhar817254445.00210.22265.45254.10BilaspurJinspurBilaspur21188390340.50177.45254.10705.44BilaspurMalhar8172754445.0066.4476.44BilaspurMalhar8172188390340.50177.45254.10BilaspurPulsone227188390340.50377.4584.9076.44Bilas	<u>1</u> 0	Mahasamund	Mahasamund	58	53	5	0	87.00	48.05	46.77	181.83	34.80
	11.	Balodabazar	Kasdol	46	39	7	0	69.00	38.22	37.15	144.37	27.60
GariyabandhFingeshwar 60 43 5 12 90.00 49.41 47.68 187.09 187.09 GariyabandhGariyabandh 63 45 17 1 94.50 52.12 50.24 196.86 196.86 BilaspurBilaspur 253 227 20 6 379.50 210.22 205.75 795.47 795.47 BilaspurGourella 93 66 9 18 139.50 77.93 77.45 294.88 BilaspurTifra 30 22 4 4 45.00 25.08 24.82 94.90 BilaspurTifra 30 22 4 4 45.00 25.08 24.82 94.90 BilaspurTifra 30 22 4 4 5.05 24.82 94.90 BilaspurTifra 30 22 4 4 67.15 65.45 254.10 BilaspurTakhatpur 227 188 39 0 340.50 187.08 178.86 706.44 BilaspurPuscre 27 188 39 0 340.50 187.08 178.86 706.44 BilaspurPuscre 27 188 39 0 340.50 33.93 32.97 128.40 BilaspurPuscre 27 188 39 0 340.50 32.97 32.97 128.40 PanigirChampaPuscre 27 17 7 3 40.50 <td>12</td> <td>Gariyabandh</td> <td>Rajim</td> <td>124</td> <td>98</td> <td>25</td> <td>1</td> <td>186.00</td> <td>100.90</td> <td>93.81</td> <td>380.71</td> <td>74.40</td>	12	Gariyabandh	Rajim	124	98	25	1	186.00	100.90	93.81	380.71	74.40
GariyabandhGariyabandh 63 45 17 1 94.50 52.12 50.24 196.86 196.86 BulaspurBulaspurBulaspur 253 227 20 6 379.50 51.022 205.75 795.47 795.47 BulaspurGourella 93 66 9 18 139.50 77.93 77.45 294.88 795.47 BulaspurTifra 30 22 4 4 4 $6.7.15$ 65.45 294.90 795.47 BulaspurMalhar 81 72 5 4 121.50 67.15 65.45 254.10 76.44 BulaspurTakhapur 227 188 39 0 340.50 187.08 178.86 706.44 JanjgirChampaAdbhar 41 228 10 3 61.50 33.93 32.97 128.40 RaigarhPussore 27 17 7 3 40.50 22.01 20.54 83.05 MungeliMungeliInsolve 25 19 9 3 40.50 22.01 20.54 83.05	13.	Gariyabandh	Fingeshwar	60	43	5	12	90.00	49.41	47.68	187.09	36.00
Bilaspur Bilaspur 253 227 20 6 379.50 210.22 205.75 795.47 795.47 Bilaspur Gourella 93 66 9 18 139.50 77.93 77.45 294.88 Bilaspur Tifra 30 22 4 4 500 25.08 24.82 94.90 Bilaspur Malhar 81 72 5 4 121.50 67.15 65.45 254.10 Bilaspur Malhar 81 72 5 4 121.50 67.15 65.45 254.10 Bilaspur Takhatpur 227 188 39 0 340.50 187.08 178.86 706.44 JanjgirChampa Adbhar 41 28 30 33.93 32.97 128.40 706.44 JanjgirChampa Adbhar 21 7 3 40.50 23.93 32.97 128.40 766.44 Raigarh Pussore 27	14.	Gariyabandh	Gariyabandh	63	45	17	1	94.50	52.12	50.24	196.86	37.80
Bilaspur Gourella 93 66 9 18 139.50 77.93 77.45 294.88 Bilaspur Tifra 30 22 4 4 5.08 24.82 94.90 Bilaspur Mahar 81 72 5 4 121.50 67.15 65.45 254.10 Bilaspur Mahar 81 72 5 4 121.50 67.15 65.45 254.10 Bilaspur Takhapur 227 188 39 0 340.50 187.08 178.86 706.44 JanjgirChampa Adbhar 41 28 10 3 61.50 33.93 32.97 128.40 Kaigarh Pussore 27 17 7 3 40.50 20.50 126.40 83.05 Kaigarh Pussore 27 17 7 3 32.97 128.40 76.44 Raigarh Pussore 27 17 7 3 37.50<	15.	Bilaspur	Bilaspur	253	227	20	6	379.50	210.22	205.75	795.47	151.80
Bilaspur Tifra 30 22 4 45.00 25.08 24.82 94.90 70 Bilaspur Malhar 81 72 5 4 121.50 67.15 65.45 254.10 706.44 Bilaspur Takhatpur 227 188 39 0 340.50 187.08 178.86 706.44 706.44 JanjgirChampa Adbhar 227 188 39 0 340.50 187.08 178.86 706.44 706.44 JanjgirChampa Adbhar 27 17 7 3 61.50 33.93 32.97 128.40 78.40 Raigarh Pussore 27 17 7 3 40.50 22.01 20.54 83.05 77.59 Raigarh Gharghoda 25 19 37.50 20.50 19.59 77.59 77.59 77.59 77.59 77.59 77.59 77.59 77.59 77.59 77.59 77.59 77.59 77.5	16.	Bilaspur	Gourella	93	66	9	18	139.50	77.93	77.45	294.88	55.80
Bilaspur Malhar 81 72 5 4 121.50 67.15 65.45 254.10 705 Bilaspur Takhatpur 227 188 39 0 340.50 187.08 178.86 706.44 706.44 JanigitCharnpa Adbhar 21 18 39 0 340.50 187.08 178.86 706.44 706.44 JanigitCharnpa Adbhar 21 18 39 340.50 33.93 32.97 128.40 706.44 Raigarh Pussore 27 17 7 3 40.50 22.01 20.54 83.05 Raigarh Gharghoda 25 19 3 37.50 20.50 19.59 77.59 Mungeli Mungeli Mungeli 128.41 128.01 124.81 118.37 471.18	17.	Bilaspur	Tifra	30	22	4	4	45.00	25.08	24.82	94.90	18.00
Bilaspur Takhatpur 227 188 39 0 340.50 187.08 178.86 706.44 706.44 JanjgirCharnpa Adibhar 41 28 10 3 61.50 33.93 32.97 128.40 Raigarh Pussore 27 17 7 3 40.50 22.01 20.54 83.05 Raigarh Gharghoda 25 19 3 37.50 20.50 19.59 77.59 Mungeli Mungeli Mungeli 152 98 50 4 228.00 124.81 118.37 471.18	18.	Bilaspur	Malhar	81	72	5	4	121.50	67.15	65.45	254.10	48.60
JanjgirChampa Adbhar 41 28 10 3 61.50 33.93 32.97 128.40 Raigarh Pussore 27 17 7 3 40.50 23.01 20.54 83.05 Raigarh Gharghoda 25 19 3 37.50 22.01 20.54 83.05 Mungeli Mungeli 152 98 50 4 228.00 19.59 77.59	19.	Bilaspur	Takhatpur	227	188	39	0	340.50	187.08	178.86	706.44	136.20
Raigarh Pussore 27 17 7 3 40.50 22.01 20.54 83.05 Raigarh Gharghoda 25 19 3 37.50 20.50 19.59 77.59 Mungeli Mungeli 152 98 50 4 228.00 124.81 118.37 471.18	50.	JanjgirChampa	Adbhar	41	28	10	3	61.50	33.93	32.97	128.40	24.60
Raigarh Gharghoda 25 19 3 37.50 20.50 19.59 77.59 Mungeli 152 98 50 4 228.00 124.81 118.37 471.18	21.	Raigarh	Pussore	27	17	7	3	40.50	22.01	20.54	83.05	16.20
Mungeli Mungeli 152 98 50 4 228.00 124.81 118.37 471.18	5	Raigarh	Gharghoda	25	19	3	3	37.50	20.50	19.59	77.59	15.00
	23.	Mungeli	Mungeli	152	98	50	4	228.00	124.81	118.37	471.18	91.20

Annexure VI: Salient Details of BLC (NEW) Projects in Chhattisgarh A: Valid patta land

Minutes of the 43 CSMC/25.02.2019

																			<u> </u>						
24.00	79.20	47.40	18.60	24.60	77,40	222.60	488.40	27.60	34.20	19,20	12.60	28.20	71.40	69.60	12.60	27.00	23,40	27,00	22.80	59.40	30.60	2885.40		Ist Instalment of	Central Share
125.13	404.78	247.07	98.70	128.97	378.36	1146.81	2528.05	143.66	178.49	100.13	65.62	146.09	370.55	367.78	65.62	139.79	124.36	143.74	120.51	306.07	159.20	14914.47	Rs. In lakh	Total	
32.46	99.81	63.28	26.11	33.39	84.84	287.16	637.60	36.63	45.81	25.66	16.77	36.97	94.10	96.56	16.77	35.27	33.01	38.26	31.67	76.71	40.64	3764.963		Beneficiary	Share
32.67	106.97	65.29	26.09	34.08	100.02	303.15	669.45	38.03	47.18	26.47	17.35	38.62	97.95	97.22	17.35	37.02	32.85	37.98	31.84	80.86	42.06	3935.996		State Share	
60.00	198.00	118.50	46.50	61.50	193.50	556.5	1221.00	69.00	85.50	48.00	31.50	70.50	178.50	174.00	31.50	67.50	58.50	67.50	57.00	148.50	76.50	7213.5		Central	Share
61	14	4	4	0	T-	13	47	3	~	1	1	6	3	2	6	0	12	11	13	ъ	11	357		ails	ST
7	10	10	9	14	31	54	66	17	14	6	4	ъ	20	18	1	0	1	4	6	4	7	671		Beneficiary Details	SC
36	108	65	21	27	26	304	668	26	36	28	16	33	96	96	11	45	26	30	16	90	33	3781		Benef	GEN & OBC
40	132	62	31	41	129	371	814	46	57	32	21	47	119	116	21	45	39	45	38	66	51	4809			No. of Beneficiary
Chhurikala	Kota	Katghora	Saragaon	lanigirNaila	Bhilai	Durg	BhilaiCharoda	Dongargarh	Gandai	Bernetara	Nawagarh	Sala	Thankhamtiya	Pandatarai	Bodla	Pipriya	Wadraffnagar	Kunkuri	Patthalgaon	Baikunthpur	Sitapur	Grand Total	on Abadi land		Name of the City
Korba	Bilaspur	Korba	IanipirChampa	lanioirChampa	Dure	Dure	Durg	Rajnandgaon	Rainandeaon	Bemetara	Bemetara	Bernetara	Bemetara	Kabirdham	Kabirdham	Kabirdham	Balrampur	Jashpur	Tashpur	Koriva	Saigula		B. BLC (NEW) on Abadi land		District Name
24.	25.	26.	77	28.	29	30.	31.	32	33.	34	35	3.6	37.	38.	30	-0 4	41	42	43	2 44	45.				Sr. No.

Minutes of the 43 CSMC/25.02.2019

47.06

12.15

12.41

22.50

œ

. -

9

15

Jagdalpur

Jagdalpur

÷.,

4240.20	21852.98	5479.713	5772.766	10600.5	641	1173	5253	7067	Total A & B		
1354.80	6938.51	1714.75	1836.77	3387.00	284	502	1472	2258	Total B		
78.60	406.95	102.67	107.78	196.50	0	24	107	131	Pipriya	Kabirdham	19.
15.00	77.82	19.75	20.57	37.50	0	8	17	25	Pandatarai	Kabirdham	18.
33.00	159.50	34.84	42.16	82.50	÷	40	14	55	Pandriya	Kabirdham	17.
18.60	97.52	25.24	25.78	46.50	θ.	19	6	31	Berla	Bemetara	16.
39.60	204.44	51.40	54.04	99.00	0	0	66	66	Jamul	Durg	15.
30.60	158.62	40.19	41.93	76.50	20	8	23	51	Doundi	Balod	14.
28.20	145.65	36.57	38.58	70.50	13	5	29	47	Balod	Balod	13.
13.80	72.79	19.05	19.24	34.50	12	0	11	23	Chhuriya	Rajnandgaon	12.
94.20	480.40	117.95	126.96	235.50	32	28	97	157	Nagri	Dhamtari	11.
638.40	3242.59	787.15	859.44	1596.00	35	254	775	1064	Raipur	Raipur	10.
48.00	248.52	62.70	65.82	120.00	8	7	65	80	Balouda	JanjgirChampa	6
77.40	402.11	102.13	106.48	193.50	0	53	26	129	Takhatpur	Bilaspur	8
23.40	121.81	31.12	32.19	58.50	1	1	37	39	Katghora	Korba	7.
36.60	178.88	40.10	47.28	91.50	6	1	54	61	Chhurikala	Korba	6,
22.20	114.94	29.00	30.44	55.50	26	8	3	37	Sariya	Raigarh	ഹ്
45.00	232.99	58.78	61.71	112.50	43	32	0	75	Dharamjaigarh	Raigarh	4.
12.00	64.17	17.25	16.92	30.00	5	0	15	20	Kondagaon	Kondagaon	3.
91.20	481.75	126.71	127.04	228.00	71	13	68	152	Konta	Sukma	2

· .

Minutes of the 43 CSMC/25.02.2019

t

· •·

Annexure VII: Salient details of 02 AHP projects submitted by the State Govt. of Jharkhand

Rs. in lakh

			F				1 dat instalment @
-			I otal Project Central	Central	State		Ist instantent w
	G 111 /	No. of EWS	Cost	Assistance	Share (@	Beneficiaries	40% of Central
0.10.	CIUN OFF	Houses	including	(@ Rs. 1.5	Rs. 1.00	share	Assistance
			infrastructure		lakh)		
	Deoghar	665	5092.69	997.50	665.00	665.00 3430.19	399,00
2	Dhanbad	1500	10252.78	2250.00	1500.00	1500.00 6502.78 6	900.00
	Total	2165	15345.47	3247.50	2165.00	2165.00 9932.97	1299.00

Joseph L.

Minutes of the 43 CSMC/25.02.2019

.

•

Rs. in lakh

Annexure VIII: Salient Details of revision AHP projects as submitted by the State of Jharkhand

5.1

					Sanctioned	1 -	Projects in earlier CSMC	r CSMC				Propose	Proposed Revision		
s. S.	CSMC No./ Date	Civ	Project Location	DUs Approved	Project Cost	Central Assistan ce	State Share	Beneficiary Share	1" installment of Central Assistance	DU ⁶ Approve d	Project Cost	Central Assistan ce	State Share	Bencficiary Share	I st installine nt of Central Assistan ve
		Adityapur	Mirudih	3,040	20754.43	4560.00	14674.43	1520.00	1824.00	4,120	28285.80	6180.00	4120.00	17985.80	2472.00
~		Ranchi	Bargai (Hotwar)	560	4143.40	840.00	3023.40	280.00	336.00	380	2668.74	570.00	380.00	1718.74	229.00
~	28th	Ranchi	Lowadih-906	460	3390.65	690,069	2470.65	230.00	276.00	360	2532.72	540.00	360.00	1632.72	216.00
4	CSMC/	Ranchi	Banhaura-	345	2547.99	517.50	1857.99	172.50	207.00	180	1340.00	270.00	180.00	890.00	108.00
ŝ	29-Nov-17	Ranchi	Pandra	375	2767.82	562.50	2017.82	187.50	225.00	477	3939.79	715.50	477.00	2747.29	286.20
9	. .]amshedpur	Birsa Nagar	10,436	77075.64	15654.00	56203.64	5218.00	6261.60	9,592	72765.54	14388.00	9592.00	48785.54	5755.20
5		Jurishedpur	Bagunhatu	0	0.00	0.00	0:00	0.00	0.00	2,480	17046.52	3720.00	2480.00	10846.52	1488.00
		Total		15,216	110679.93	22824.00	80247.93	7608.00	9129.60	17,589	128579.12	26383.50	17589.00	84606.62	10553.40
•		Hazaribagh	Mandaikhurd	380	4026.00	570.00	2946.00	190.00	228.00	300	2093.75	450.00	300,00	1343.75	180.00
6	, -	Hazaribagh	Lakhe	160		240.00		80.00	96.00						000
10		. Chas	Kala Pathar	800	7768.00	1200.00	5808.00	400.00	480.00	640	4399.54	960.00	640.00	2799.54	384.00
Ξ		Chas	Bhawanupur	180		270.00		90.00	108.00						0.00
12		Dumka	Dudhani	160	1083.00	240.00	763.00	80.00	96.00	160	1068.55	240.00	160.00	668.55	96,00
13		Garhwa	Sonpurwa	360	2643.00	540.00	1923.00	180.00	216.00	400	2830.27	600.00	400.00	1830.27	240.00
14	CSMC/	Bundu	TangraToli	85	849.00	127.50	679.00	42.50	51.00	80	607.50	120.00	80.00	407.50	48.00
15	27-Dec-17	Lohardaga	Juriya	412	3481.00	618.00	2657.00	206.00	247.20	405	2863.77	607.50	405.00	1851.27	243.00
16		Madhupur	Nawadih	120	806.00	180.00	566.00	60.00	72.00	120	802.84	180.00	120.00	502.84	72.00
12	1	Medininagar	Aghon Ashram	420	3045.00	630.00	2205.00	210.00	252.00	240	1745.28	360.00	240.00	1145.28	144.00
18		Mihijam	Kangoi	260	00 3224	390.00	00 XXX 00	130.00	156.00	300	1948.09	450.00	300.00	1198.09	180,00
6	ŀ	Muhijam	Butberia	500	00-00-1	750.00	00:01-70	250.00	300.00	440	2800.37	660.00	440.00	1700.37	264,00
20		Jamtara	Jamtara no. 3	70	464.00	105.00	324.00	35.00	42.00	6	309.48	60.00	40,00	209.48	24,00

 \prec_{ψ}

Minutes of the 43 CSMC/25.02.2019

					Sanctioned		Projects in earlier CSMC	+ CSMC				Propose	Proposed Revision		
					04FICTION							-			ž
s Z .	CSMC No./ Date	City	Project Location	DUa Approved	Project Cost	Central Assistan ce	State Share	Beneficiary Share	1" instalbnent of Central Assistance	DUs Approve d	Project Cost	Central Assistan ce	Share	Beneficiary Share	installtme nt of Central Assistan Ce
5	-	Ramuarh	Kaitha 493	170	1599.00	255.00	1259.00	85.00	102.00	140	1011.00	210.00	140.00	661.00	84.00
: [2		Ranchi	Samlong-905	680	5517.11	1020.00	4157.11	340.00	408.00	460	3193.80	690.00	460.00	2043.80	276.00
1		Total	D	4,757	36047.11	7135.50	26533.11	2378.50	2854.20	3,725	25674.23	5587.50	3725.00	16361.73	2235.00
ភ		Gindih	Karhabarí	200	1654.11	300.00	1254.11	100.00	120.00	190	1362.34	285.00	190.00	887.34	114.00
24	-	Adityapur	Kasidih	2,520	17268.30	3780.00	12228.30	1260.00	1512.00	2,020	14281.25	3030.00	2020.00	9231.25	1212.00
25	- -	Chaibasa	Salíhatu	448	3110.09	672.00	2214.09	224.00	268.80	460	3272.20	690.00	460.00	2122.20	276.00
26	-1	Chakradharpu	Potka	1,700	11836.37	2550.00	8436.37	850.00	1020.00	1,120	7842,44	1680.00	1120.00	5042.44	672.00
5		lhumrtelaya	Gunoh	8	828.38	120.00	668.38	40.00	48.00	80	576.69	120.00	80.00	376.69	48.00
128	34th	Khumù	Jamwadag	210	2038.70	315.00	1618.70	105.00	126.00	210	1531.49	315.00	210.00	1006.49	126.00
59	ŬŞ ⊤	Koderma	Bholakali Dic+ Ano3	06	829.62	135.00	649.62	45.00	54.00	90	647.92	135.00	90.00	422.92	54.00
8		Pakur	Devpur	380	2347.50	570.00	1587.50	190.00	228.00	360	2341.22	540.00	360.00	1441.22	216.00
31	1	Ranchi	Lowadih- 758, 759	427	4210.12	640.50	3356.12	213.50	256.20	400	2798.25	600.00	400.00	1798,25	240.00
32		Sahibgan)	ChotaBatuna	180	1129.00	270.00	769.00	90.00	108.00	180	1212.64	270.00	180.00	762.64	108.00
33	1	Saraikela	Norodih	52	423.00	78.00	319.00	26.00	31.20	09	467.55	90.00	60.00	117.55	36.00
2	- <u>1</u>	Simdega	Saldega	520	4215.42	780.00	3175.00	260.00	312.00	380	2651.92	570.00	380,00	1701.92	228.00
		Total		6,807	49890.61	10210.50	36276.19	3403.50	4084.20	5,550	38985.91	8325.00	5550.00	25110.91	3330.00
1															

The start

Minutes of the 43 CSMC/25 02.2019

:

	Rs. in lakhs
vt. of Haryana	
y the State Go	
s submitted by	
AHP projects	
t details of 05	
re IX: Salien	
Annexu	

1st installment (40%) of Central Assistance	228.60	1.20	927.00	61.80	3.00	1221.60
Beneficiary Share XYL	3966.21	14.36	14074.95	739.54	35.90	18830.96
State Share 1.0 L	381.00	2.00	1545.00	103.00	5.00	2036.00
Central Assistance 1.5 L	571.50	3.00	2317.50	154.50	7.50	3054.00
Total Project Cost	4918.71	19.36	17937.45	997.04	48.40	23920.96
No.of EWS Houses	381	2	1545	103	5	2036
Name of City	Faridabad	Hathin	Karnal	Ratia	Tohana	Total
Sr. No.	1	2	3	4	5	

Ś

Minutes of the 43 CSMC/25.02.2019

<u> </u>]
1st instalment (40%) of Central Assistance	45.60	101.20	146.80
ULB Share YX L	0.00	0.00	0.00
Beneficiary Share	28.50	126.50	155.00
State Sharc @.67667 L	77.14	171.20	248.34
Central Assistance 1.0 L	114.00	253.00	367.00
Total Project Cost	1013.28	2301.12	(3314.40)
No.of EWS Houses	114	253	367
Name of City	Deha Basti, Assandh	Tapriwas Coloom Tind	Total
Sr. No.	-	10	

1

•

Rs. in lakhs Annexure IX: Salient details of 02 ISSR projects submitted by the State Govt. of Haryana

Minutes of the 43 CSMC/25.02.2019

- 2

÷

Annexure IX-C: Salient details of 05 BLC (N) projects submitted by the State Govt. of Haryana

.

Rs. in lakhs

1st installment (40%) of Central Assistance	39	8.4	426.6	102.6	108.6	685.20
ULB Share YX L	0	0	0	0	0	0
Beneficiary Share XYL	89.05	19.18	974.07	234.27	247.97	1564.54
State Share 1.0 L	65	14	711	171	181	1142
Central Assistance 1.5 L	97.5	21	1066.5	256.5	271.5	1713.00
Total Project Cost	251.55	54.18	2751.57	661.77	700.47	4419.54
ST	0	0	0	0	0	0
SC	18	6	177	82	122	405
General	47	8	534	68	59	737
No.of EWS Houses	65	14	711	171	181	1142
Name of City	Faridabad	Hathin	Karnal	Ratia	Tohana	liotal
Sr. No.	1	2	3	4	5	

.

Minutes of the 43 CSMC/25.02.2019

,

Annexure IX-D: Salient details of 05 BLC (Enhancement) projects submitted by the State Govt. of Haryana

Rs. in lakhs

.

1st installment (40%) of Central Assistance	4.8	4.8	222	35,4	21.6	288.60
Beneficiary Share XYL	6.64	7.2	313.39	51.74	39.09	418.06
State Share 0.0 L	0	0	0	0	0	0
Central Assistance 1.5 L	12	12	555	88.5	54	721.50
Total Project Cost	18.65	19.2	868.51	140.25	93.09	1139.70
ST	0	0	0	0	0	0
sc	1	3	95	32	21	152
General	~	2	275	27	15	329
No.of EWS Houses	œ	8	370	59	36	481
St. Name of No.of No. City EWS Houses	Faridabad	Hathin	Karnal	Ratia	Tohana	Total
St. No.	-	1	3	4	5	

2

Minutes of the 43 CSMC/25 02 2019

			r
	1 st installment of Central Assistance (40%)	8229.00	8,229.00
(Rs. in lakh)	Beneficiary Share	13989.30	13,989.30
(Rs.	Share	0.00	0.00
	Central Assistance	20572.50	34561.80 20572.50
	Total Project Cost	34561.80	34561.80
	OBC	593	
	ST	616	
	sc	38	
	GENERAL	12468	
	No of EWS houses	13,715	Total
	S. Name of No of GENERAL No. the EWS City/Town houses	Imphal Municipal Corporation	
	S. No.	<	

Annexure X: Salient details of 1 BLC (New Construction) project submitted by the State Govt. of Manipur



$ \begin{array}{c c c c c c c c c c c c c c c c c c c $	s.	Name of	No. of	Benefi	Beneficiary Details	uls	Project	Central	State	nr e	EWS E	1st Installment
Amarkantik 12 5 1 6 45.80 18.00 12.00 . 1580 Bauchach 691 452 159 80 2.660.35 1.036.50 691.00 - 92.85 Bauchach 1035 738 230 59 - 1,035.515 - 1.361.85 Bauchach 1025 73 3 46.20 18.00 12.00 - 1.361.85 Bhechghut 12 8 1 3 46.20 18.00 12.00 - 1.561.85 Bhechghut 12 8 1 - 1,772.50 655.00 44.00 - 16.20 Bunkari 117 102 9 6 1 1,773.50 155.00 49.50 559.50 559.50 559.50 559.50 559.50 559.50 559.50 559.50 559.50 559.50 559.50 559.50 559.50 559.50 559.50 559.50 559.50 559.50 <t< th=""><th>No.</th><th>City</th><th>EWS</th><th>General</th><th>sc</th><th>ST</th><th>Cost</th><th>Share</th><th>Share</th><th>Share</th><th>Beneticiary Share</th><th>(40% of Central Share)</th></t<>	No.	City	EWS	General	sc	ST	Cost	Share	Share	Share	Beneticiary Share	(40% of Central Share)
	-	Amarkantak	12	5	1	9	45.80	18.00	12.00	-	15.80	7.20
	0	Bankhedi	691	452	159	80	2,660.35	1,036.50	691.00	1	932.85	414.60
	3	Basoda	1.025	758	263	4	3,944.32	1,537.50	1,025.00		1,381.82	615.00
Bitedaght1281346.2018.0012.00-16.20Bitaua45036981-1,732.50675.00460.00-607.60Bitaua26619571-1,034.10399.00266.00-607.50Budhar37324168641,436.05559.50373.00-553.55Budhar117102961,436.05559.50373.00-141.55Buagani11710296404.05157.50117.00-141.55Chakphat11710296450.45175.50117.00-141.55Chakphat50287164491,27.0533.00-675.00-675.00Chakphat10030847.22203848.121,162.50755.00-1,37.95Chakphat775533121121298.751,162.50775.00-1,37.95Chakphat775533121121298.751,162.50775.00-1,348.12Chakphat775533121121298.741,560.00-1,346.25Chakphat200300266.00266.00-1,346.5091.00-1,345.98Data991807121633,395.531,324.50244.00-1,346.55Deori204446<	4	Berasia	389	330	59	,	1,497.65	583.50	389.00	1	525.15	233.40
Bilaua45036981- $1,732.50$ 675.00450.00-607.50Binar-Etwa26619571-1,024.10399.00266.00-359.10Budhar37324168641,456.05559.50373.00-503.55Budhar37324168641,456.05559.50373.00-503.55Chakpari117102961127.0549.5033.00-141.55Chakpari177102961127.0549.5033.00-157.50117.00Chakpari7755661127.0549.5033.00-157.50117.00-157.55Chakpari7755661127.0549.50775.0050.000-157.55Chakpari775533121127.0549.50775.0050.000-65.50Chakpari775533121127.05775.00775.001.046.55Chandwara775206117.0001.000.00-1.348.12Daka97180712163381.461.466.50775.00675.00Daka10097180712163381.751.162.00775.00675.00Daka200166278775.00200.00-1.346.12Daka2918072	5	Bhedaghat	12	æ	1	3	46.20	18.00	12.00	1	16.20	7.20
Bina-Etawa266195711,024.10399.00266.00359.10Budhar37324168641,436.05559.50373.00-350.55559.55Budhar10569162040.05157.50117.00-157.95117.55Chachaura117102961127.0549.5033.00-157.95Chachaura332661127.0549.5033.00-157.95Chachaura332661127.0549.5033.00-157.95Chhaghat500287164491,925.00750.00500.00-44.55Chhaghat7755331211212983.751,162.50775.00-1,348.12Chhaghat10003084722203848.121,66.50500.00-1,348.12Dabra10003084722203848.121,66.50260.00-1,348.12Dabra10003084722203848.121,66.50275.00-1,348.12Dabra10003084722203848.121,66.50275.00-1,348.12Dabra20016627384.121,66.50275.00-1,348.12Dabra24102491029638.00-1,946.25Dabra24<	9	Bilaua	450	369	81		1,732.50	675.00	450.00		607.50	270.00
Budhar37324168641,436.05559.50373.00-503.558Chachaura-105691620404.05157.50105.00-141.55141.55Binagaui117102961127.05155.00117.00-157.95157.95Chakghat117102961127.0549.5033.00-141.55Chakghat500287164491,925.00750.00500.00-157.95157.95Chhapheda500287164491,925.00750.00500.00-157.95157.95Chhapheda500287164491,925.00750.00500.00-154.55157.95Chhapheda5003084722203.848.121,162.50775.00-154.65991.00Dabra10003084722203.848.121,466.50991.00-1,348.121,346.50Dabra10003084722203.848.121,466.50991.00-1,348.121,346.50Dabra10003084722203.848.121,466.50991.00-1,348.12Dabra20110536.000200.00-1,346.50991.00-1,348.12Data24410246102938.94366.00244.00-1,348.64 <tr< td=""><td>r</td><td>Bina-Etawa</td><td>266</td><td>195</td><td>71</td><td>-</td><td>1,024.10</td><td>399.00</td><td>266.00</td><td>1</td><td>359.10</td><td>159.60</td></tr<>	r	Bina-Etawa	266	195	71	-	1,024.10	399.00	266.00	1	359.10	159.60
	∞	Budhar	373	241	68	64	1,436.05	559.50	373.00	•	503.55	223.80
	6	Chachaura- Binacani	105	69	16	20	404.05	157.50	105.00	5	141.55	63.00
	10	Chakehat	117	102	6	9	450.45	175.50	117.00		157.95	70.20
	11	Chaurai- Khae	33	26	9		127.05	49.50	33.00	1	44.55	19.80
	12	Chhapiheda	500	287	164	49	1,925.00	750.00	500.00	,	675.00	300.00
	13	Chhindwara	775	533	121	121	2,983.75	1,162.50	775.00	1	1,046.25	465.00
	14	Dabra	1,000	308	472	220	3,848.12	1,500.00	1,000.00		1,348.12	600.00
Deori 200 165 27 8 770.00 300.00 200.00 $ 270.00$ $-$ Dhanpuri 244 102 40 102 938.94 366.00 244.00 $ 328.94$ $-$ Dhanpuri 241 102 40 102 938.94 366.00 244.00 $ 328.94$ $-$ Garhakota 251 204 46 1 966.35 376.50 251.00 $ 338.85$ $-$ Gotegaon 883 510 245 128 $3,399.55$ $1,324.50$ 883.00 $ 1,192.05$ Guth 748 512 145 91 $2,879.80$ $1,122.00$ 748.00 $ 1,192.05$ Guth 748 512 145 91 $2,879.80$ $1,122.00$ 748.00 $ 1,009.80$ Hapipalia 671 576 53 42 $2,583.35$ $1,006.50$ 671.00 $ 905.85$ Hoshangabad 580 461 96 23 $2,233.00$ 870.00 580.00 $ 783.00$ Jatara 255 194 51 10 981.75 382.50 255.00 $ 632.27$ Jhabua 469 201 78 190 $1,804.77$ 703.50 469.00 $ 632.27$	15	Datia	991	807	121	63	3,813.48	1,486.50	991.00	•	1,335.98	594.60
Dhanpuri 244 102 40 102 938.94 366.00 244.00 $ 328.94$ 328.94 Garhakota 251 204 46 1 966.35 376.50 251.00 $ 338.85$ Gotegaou 883 510 245 128 $3,399.55$ $1,324.50$ 883.00 $ 1,192.05$ Gotegaou 883 510 245 128 $3,399.55$ $1,122.00$ 748.00 $ 1,192.05$ Hatpipalia 671 576 53 42 $2,583.35$ $1,006.50$ 671.00 $ 905.85$ Hoshangabad 580 461 96 23 $2,233.00$ 870.00 580.00 $ 783.00$ Jatara 235 194 51 10 981.75 382.50 255.00 $ 344.25$ Jhabua 469 201 78 190 $1,804.77$ 703.50 469.00 $ 632.27$	16	Deori	200	165	27	8	770.00	300.00	200.00	r	270.00	120.00
Gathakota251204461966.35376.50251.00-338.55Gathakota2512451283,399.551,324.50883.00-1,192.05Guth748512145912,879.801,122.00748.00-1,192.05Hapipalia67157653422,583.351,006.50671.00-905.85Hapipalia67196232,233.00870.00580.00-783.00Habibalad58046196232,233.00870.00580.00-783.00Jatara2551945110981.75382.50255.00-344.25Jhabua469201781901,804.77703.50469.00-632.27	17	Dhanpuri	244	102	40	102	938.94	366.00	244.00	1	328,94	146.40
Gotegaon8835102451283,399.551,324.50883.00-1,192.05Gurh748512145912,879.801,122.00748.00-1,109.80Hatpipalia67157653422,583.351,006.50671.00-905.85Hoshangabad58046196232,233.00870.00580.00-783.00Jatara2551945110981.75382.50255.00-344.25Jhabua469201781901,804.77703.50469.00-632.27	18	Gathakota	251	204	46		966.35	376.50	251.00	•	338.85	150.60
Guth748512145912,879.801,122.00748.00-1,009.80Hatpipalia67157653422,583.351,006.50671.00-905.85Hoshangabad58046196232,233.00870.00580.00-783.00Jatara2551945110981.75382.50255.00-344.25Jatara469201781901,804.77703.50469.00-632.27	19	Gotegaon	883	510	245	128	3,399.55	1,324.50	883.00	1	1,192.05	529.80
Hatpipalia 671 576 53 42 2,583.35 1,006.50 671.00 - 905.85 Hoshangabad 580 461 96 23 2,233.00 870.00 580.00 - 783.00 Jatara 255 194 51 10 981.75 382.50 255.00 - 344.25 Jhabua 469 201 78 190 1,804.77 703.50 469.00 - 632.27	20	Gurh	748	512	145	91	2,879.80	1,122.00	748.00	1	1,009.80	448.80
Hoshangabad 580 461 96 23 2,233.00 870.00 580.00 - 783.00 783.00 Jatara 255 194 51 10 981.75 382.50 255.00 - 344.25 Jhabua 469 201 78 190 1,804.77 703.50 469.00 - 632.27	21	Hatpipalia	149	576	53	42	2,583.35	1,006.50	671.00	•	905.85	402.60
Jatara 255 194 51 10 981.75 382.50 255.00 - 344.25 Jhabua 469 201 78 190 1,804.77 703.50 469.00 - 632.27	22	Hoshangabad	580	461	96	23	2,233.00	870.00	580.00	•	783.00	348.00
Jhabua 469 201 78 190 1,804.77 703.50 469.00 - 632.27	23	Jatara	255	194	51	10	981.75	382.50	255.00	•	344.25	153.00
	24	Jhabua	469	201	78	190	1,804.77	703.50	469.00	4	632.27	281.40

Annexure XI: Salient Details of 47 BLC (N) Projects submitted by the State of Madhya Pradesh

<u>_</u>

193.80	1,246.80	4.20	324.60	270.00	240.00	606.60	385.80	74.40	248.40	178.20	440.40	570.00	994.20	1,483.20	481.80	231.60	27.60	225.00	00.06	120.00	378.60	504.00	15,952.20
436.05	4,020.93	9,45	730.35	607.50	540.00	1,364.85	868.05	167.40	558.90	400.95	990.90	1,280.71	2,236.95	4,706.56	1,202.97	521.11	62.10	506.25	222.75	230.00	851.85	1,132.74	38,545.7
-	92.15	-	4	,	,				-			,		108.87						50.19	,	,	251.21
323.00	2,078.00	7.00	541.00	450.00	400.00	1,011.00	643.00	124.00	414.00	297.00	734.00	950.00	1,657.00	2,472.00	803.00	386.00	46.00	375.00	165.00	200.00	631.00	840.00	26,587.00
484.50	3,117.00	10.50	811.50	675.00	600.00	1,516.50	964.50	186.00	621.00	445.50	1,101.00	1,425.00	2,485.50	3,708.00	1,204.50	579.00	69.00	562.50	247.50	300.00	946.50	1,260.00	39,880.50
1,243.55	9,308.08	26.95	2,082.85	1,732.50	1,540.00	3,892.35	2,475.55	477.40	1,593.90	1,143.45	2,825.90	3,655.71	6,379.45	10,995.43	3,210.47	1,486.11	177.10	1,443.75	635.25	780.19	2,429.35	3,232.74	1,05,264.41
12	279	ŀ	96	90	14	250	45	25	5	36	23	73	235	224	93			17	6	1	6	211	2,976
119	539	7	49	162	45	103	156	5	32	22	45	169	291	452	102	16	9	144	22	30	122	145	5,171
192	1,260	Ś	396	198	341	658	442	94	380	239	666	708	1,131	1,796	608	370	40	214	134	169	500	484	18,440
323	2,078	7	541	450	400	1,011	643	124	414	297	734	950	1,657	2,472	803	386	46	375	165	200	631	840	26,587
Kanad	Katni	Khirkiya	Kotma	Kumbhraj	Kurawar	Majhauli- Sidhi	Mangawan	Obedullaganj	Paankhedi	Pandhana	Pichore	Raghogarlı - Vijaypur	Raisen	Ratlam	Sanawad	Seondha	Seoni-Malwa	Sheopur	Sohagpur	Tal	Talen	Umaria	Total:
25	26	27	28	29	30	31	32	33	34	35	36	37	38	39	40	41	42	43	44	45	46	47	

• • •

2

Annexure XII-A :Salient details of 6 BLC (New Construction) projects submitted by State Govt. of Meghalaya

(Rs. in lakh)

		No. of	Bene	sneficiary Details	letails				Project Cost	Cost	
Ň	City/Town	Beneficiaries	General	OBC	sc	ST	Total project cost	Central Assistance	State Share	Beneficiary Share	1st installment of Central Assistance
	Shillons	55	0	0	0	55	228.25	8250	0	145.75	33.00
	lowai	5 6	0	0	0	81	341.80	121.50	0	220.30	48.60
[Bachmara	210	0	0	0	210	812.70	315.00	0	497.70	126.00
	Tura	400	∞	4	0	388	1548.00	600.00	0	948.00	240.00
	William nagar	22	0	0	0	22	85.14	33.00	0	52.14	13.20
	Resubelpara	210	0	0	0	210	812.70	315.00	0	497.70	126.00
	Total	078	×	4	-	996	3828.59	1467.00	0	2361.59	586.80



Minutes of the 43 CSMC/25.02.2019

. - .

· · .

Annexure XII-B: Salient details of 7 BLC (Enhancement) projects submitted by State Govt. of Meghalaya

tite. I

(Rs. in lakh)

s, F	S. Name of the No. of	No. of	Be	Beneficiary Details	Detail				Project Cost	Cost	
	сиу/ томп	benen ciaries	General	OBC	sc	ST	Total project cost	Central Assistance	State Share	Beneficiary Share	1st installment of Central Assistance
ļ	Shillong	20	0	0	0	20	35.55	30.00	0	5.55	12.00
5	Nongstoin	36	0	0	0	36	70.76	54.00	0	16.76	21.60
3	Nongpoh	45	0	0	0	45	84.61	67.50	0	17.11	27.00
4	Jowai	28	0	0	0	28	50.90	42.00	0	8.90	16.80
5	Baghmaca	25	0	0	0	25	40.35	37.50	0	2.85	15.00
6	Tura	166	7	4	1	154	322.77	249.00	0	73.77	09.66
7	Resubelpara	66	0	0	0	66	190.44	148.50	0	41.94	59.40
	Total	419	7	4		407	795.38	628.50	•	166.88	251.40



:

Annexure XIII : Salient Details of 7 BLC (New Construction) projects submitted by UT Govt. of Puducherty

Rs. in lakh

t af]					
1ªtinstallment (40% of Central Assistance)	324.60	21.60	12.00	534.00	100.80	27.60	32.40	1053.00
Beneficiary Share	108.20	7.20	4.00	1958.00	369.60	101.20	118.80	2667.00
ULB share	0	0	0	0	0	0	0	0
UT Share	1352.50	90.00	50.00	445.00	84.00	23.00	27.00	2071.50
Central Assistance	811.50	54.00	30.00	1335.00	252.00	69.00	81.00	2632.50
Project Cost	2272.20	151.20	84.00	3738	705.60	193.20	226.80	7371.00
OBC	10	0	0	874	168	52	46	1150
General	0	0	0	16	0	5	0	18
ST	26	0	0	0	0	0	0	26
sC	505	36	20	0	0	0	0	561
EWS Houses	541	36	20	890	168	46	54	1755
S. City /ULB No.	Puducherty – Planning Area	Karaikal - Planning Area	Yanam - Planning Area	Puducherry - Planning Area	Karaikal- Planning Area	Mahe – Planning Area	Yanam-Planning Area	Total
śŻ	-	63	3	4	5	0	r-	

- And

۰.,

Rs. in lakhs

	.	· · · · · ·	·	. <u> </u>	.				r	·• ·· ·						,				
130.20	65.40	39.60	13.80	10.80	10.80	10.80	32.40	22.20	13.80	73.80	42.00	9.00	16.80	52.20	225.60	6.60	84.00	13.20	23.40	896.40
437.74	138.51	188.76	109.57	53.27	55.60	41.34	154.44	105.82	65.78	351.78	200.20	42.90	80.08	248.82	1,075.36	31.46	400.40	120.55	111.54	4,013.92
1							3		-		1		•		•				•	ŀ
	•					•		1	,	•		•	۲.	-		 	•	•		•
325.50	163.50	00.06	34.50	27.00	27.00	27.00	81.00	55.50	34.50	184.50	105.00	22.50	42.00	130.50	564.00	16.50	210,00	33.00	58.50	2,241.00
763.24	302.01	287.76	144.07	80.27	82.60	68.34	235.44	161.32	100.28	536.28	305.20	65.40	122.08	379.32	1,639.36	47.96	610.40	153.55	170.04	6,254.92
0		0			ы	0	-	11	0	6		-	-	14	7	0	II	4	0	53
151	15	~	9	5	~	9	29	10	13	53	Ξ	7	1	24	276	11	34	9	6	658
66	93	58	16	10	6	12	24	16	10	66	58	12	16	49	98	0	95	12	30	783
217	109	66	23	18	18	18	54	37	23	123	70	15	28	87	376	11	140	22	39	1494
Bhilwara	Dausa	Todaraisingh	Chhabra	Jalore	Pratapgarh	Tonk	Sirohi	Sheoganj	Bilara	Sumerpur	Rani khurd	Kekri	Aklera	Nokha	Nawalghar	Chidawa	Mukundgarh	Bhawani Mandi	Pipar City	Total
	2	ŝ	4	5	9	7	8	6	10	11	12	13	14	15	16	17	18	19	20	
	217 66 151 0 763.24 325.50 - 437.74	Bhilwara 217 66 151 0 763.24 325.50 - - 437.74 Dausa 109 93 15 1 302.01 163.50 - - 138.51	Bhilwara 217 66 151 0 763.24 325.50 - - 437.74 Dausa 109 93 15 1 302.01 163.50 - 138.51 Todaraisingh 66 58 8 0 287.76 99.00 - 188.76	Bhilwara 217 66 151 0 763.24 325.50 - - 437.74 Dausa 109 93 15 1 302.01 163.50 - - 437.74 Todaraisingh 66 58 8 0 287.76 99.00 - - 138.51 Chhabra 23 16 6 1 144.07 34.50 - - 109.57	Bhilwara 217 66 151 0 763.24 325.50 $ 437.74$ Dausa 109 93 15 1 302.01 163.50 $ 138.51$ Todaraisingh 66 58 8 0 287.76 99.00 $ 188.76$ Chhabra 23 16 6 1 144.07 34.50 $ 109.57$ Jalore 18 10 7 1 80.27 27.00 $ 53.27$	Bhilwara 217 66 151 0 763.24 325.50 $ 437.74$ $-$ Dausa 109 93 15 1 302.01 163.50 $ 138.51$ Todaraisingh 66 58 8 0 287.76 99.00 $ 138.76$ Chhabra 23 16 6 1 144.07 34.50 $ 109.57$ Jalore 18 10 7 1 80.27 27.00 $ 53.27$ Pratapgarh 18 9 7 2 82.60 27.00 $ 53.27$	Bhilwara 217 66 151 0 763.24 325.50 $ 437.74$ $-$ Dausa 109 93 15 1 302.01 163.50 $ 138.51$ Todaraisingh 66 58 8 0 287.76 99.00 $ 188.76$ Chhabra 23 16 6 1 144.07 34.50 $ 109.57$ Jalore 18 10 7 1 80.27 27.00 $ 53.27$ Pratapgarh 18 9 7 2 82.60 27.00 $ 53.27$ Tonk 18 12 6 0 68.34 27.00 $ 41.34$	Bhilwara 217 66 151 0 763.24 325.50 $ 437.74$ $-$ Dausa 109 93 15 1 302.01 163.50 $ 138.51$ Todaraisingh 66 58 8 0 287.76 99.00 $ 138.76$ Chhabra 23 16 6 1 144.07 34.50 $ 109.57$ Ualore 18 10 7 1 80.27 27.00 $ 53.27$ Pratapgarh 18 10 7 1 80.27 27.00 $ 53.27$ Tonk 18 12 6 0 68.34 27.00 $ 41.34$ Sirohi 54 24 29 1 235.44 81.00 $ -$	Bhilwara 217 66 151 0 763.24 325.50 \cdot \cdot 437.74 Dausa 109 93 15 1 302.01 163.50 \cdot \cdot 138.76 Todaraisingh 66 58 8 0 287.76 99.00 \cdot \cdot 138.76 Chhabra 23 16 6 1 144.07 34.50 \cdot \cdot 138.76 Jalore 18 10 7 1 80.27 27.00 \cdot \cdot 109.57 Pratapgarh 18 9 7 1 80.27 27.00 \cdot \cdot 53.27 Pratapgarh 18 9 7 2 82.60 27.00 \cdot \cdot 55.60 Tonk 18 12 6 0 68.34 27.00 \cdot \cdot 41.34 Sirohi 54 24 29 1 235.44 81.00 \cdot \cdot 154.44 Sheoganj 37 16 10 11 161.32 55.50 \cdot \cdot 105.82	Bhilwara 217 661510 763.24 325.50 \cdot $ 437.74$ Dausa10993151 302.01 163.50 \cdot $ 138.51$ Todarašingh665880 287.76 99.00 $ 138.76$ Chhabra231661 144.07 34.50 $ 109.57$ Jalore181071 80.27 27.00 $ 53.27$ Prataparh181072 82.60 27.00 $ 53.27$ Tonk181260 68.34 27.00 $ 41.34$ Sirohi5424291 235.44 81.00 $ 41.34$ Sirohi37161011 161.32 55.50 $ 105.82$ Bilara2310130 100.28 34.50 $ 65.78$	Bhilwara 217 661510 763.24 325.50 \cdot $ 437.74$ Dausa10993151 302.01 163.50 \cdot $ 437.74$ Todaraisingh665880 287.76 99.00 \cdot $ 138.51$ Todaraisingh665880 287.76 99.00 $ 138.51$ Todaraisingh665880 287.76 99.00 $ 138.76$ Todaraisingh1071 14.407 34.50 $ 188.76$ Fratapgarh181071 80.27 27.00 $ 53.27$ Tonk181260 68.34 27.00 $ 41.34$ Sirohi5424291 235.44 81.00 $ 154.44$ Sirohi5424291 235.44 81.00 $ 105.82$ Bilara2310130 100.28 34.50 $ 105.82$ Surepur12399222256.28 184.50 $ -$ Surepur12399222256.28 $ -$ Surepur123992222 $ -$ <	Bhilwara 217 661510763.24325.50 \cdot $ 437.74$ 437.74 Dausa10993151 302.01 163.50 \cdot $ 437.74$ $-$ Todaraisingh665880 287.76 99.00 $ 188.76$ Chhabra231661 144.07 34.50 $ 188.76$ Uause181071 80.27 27.00 $ 109.57$ Pratapgarh181071 80.27 27.00 $ 41.34$ Pratapgarh181260 68.34 27.00 $ 41.34$ Sirohi5424291 235.44 81.00 $ 41.34$ Sirohi37161011 161.32 55.50 $ 41.34$ Bilara2310130 100.28 34.50 $ 65.78$ Sumerpur12399222 536.28 $ -$ Kani khurd7058111 305.20 $ -$ Suberpur12399 22 2 535.60 $ -$ Suberpur1231011 161.32 55.50 $ -$	Bhilwara 217 661510763.24325.50 \cdot $ 437.74$ Dausa10993151 302.01 163.50 \cdot $ 437.74$ Todaraisingh665880 287.76 99.00 \cdot $ 188.76$ Chhabra231661 144.07 34.50 \cdot $ 188.76$ Ualore181071 80.27 27.00 $ 138.76$ Pratapgarh181071 80.27 27.00 $ 41.34$ Pratapgarh181260 68.34 27.00 $ 41.34$ Tonk181260 68.34 27.00 $ 41.34$ Sirohi5424291 235.44 81.00 $ 41.34$ Sirohi37161011 161.32 55.50 $ 41.34$ Bilara2310130 100.28 34.50 $ 65.78$ Sumepur12399222 535.20 $ 53.178$ Kekri15121011 161.32 55.50 $ 41.34$ Sirohi54231013 0 $ -$ Sirohi5310130	Bhilwara 217 66 151 0 763.24 325.50 \cdot $ 437.74$ Dausa 109 93 15 1 302.01 163.50 \cdot $ 437.74$ Todaraisingh 66 58 8 0 287.76 99.00 $ 138.76$ Todaraisingh 66 58 8 0 287.76 99.00 $ 138.76$ Ualore 18 10 7 1 80.27 27.00 $ 109.57$ Valore 18 10 7 1 80.27 27.00 $ 109.57$ Pratapgarh 18 12 6 0 68.34 27.00 $ 53.27$ Tonk 18 12 6 0 68.34 27.00 $ 41.34$ Sirohi 54 24 29 1 166.132 55.50 $ 41.34$ Sirohi 54 23 10 11 161.32 55.50 $ 55.60$ Bilara 23 10 13 0 100.28 34.50 $ 55.78$ Sumerpur 123 99 22 2 55.60 $ 55.78$ Sumerpur 15 10 13 0 100.28 34.50 $ 55.78$ Sumerpur 123 99 22 2 100.2	Bhilwara 217 66 151 0 763.24 325.50 \cdot \cdot 437.74 Dausa 109 93 15 1 302.01 163.50 \cdot \cdot 437.74 Dausa 109 93 15 1 302.01 163.50 \cdot \cdot 138.76 Chhabra 23 16 6 1 144.07 34.50 \cdot \cdot 138.76 Chhabra 23 16 6 1 144.07 34.50 \cdot \cdot 138.76 Pratapgarh 18 10 7 1 80.27 27.00 \cdot \cdot 138.76 Pratapgarh 18 12 6 0 68.34 27.00 \cdot \cdot 53.27 Pratapgarh 18 12 6 0 68.34 27.00 \cdot \cdot 61.34 Sirohi 54 24 29 1 235.44 81.00 \cdot \cdot 65.60 Sirohi 54 24 21 10 11 161.32 55.50 \cdot $ 65.78$ Sirohi 54 23 10 13 0 100.28 34.50 $ 65.78$ Sirohi 54 23 10 13 0 100.28 34.50 $ 65.78$ Sirohi 54 23 10 13 0 100.28 34.50 $ 65.78$ Sumerpur 123 9	Bhilwara 217 66 151 0 763.24 325.50 \cdot \cdot 437.74 Dausa 109 93 15 1 302.01 163.50 \cdot \cdot 138.51 Dausa 109 93 15 1 302.01 163.50 \cdot \cdot 138.76 Chhabra 23 16 6 1 144.07 34.50 \cdot \cdot 138.76 Chhabra 23 16 6 1 144.07 34.50 \cdot \cdot 109.57 Ialore 18 10 7 1 80.27 27.00 \cdot \cdot 138.76 Pratapgarh 18 10 7 1 80.27 27.00 \cdot \cdot 53.25 Tonk 18 12 6 0 68.34 27.00 \cdot \cdot 41.34 Sirohi 54 24 29 11 161.32 85.50 \cdot \cdot 55.60 Sirohi 37 166 10 11 161.32 55.50 \cdot $ 14.34$ Sirohi 37 166 10 11 161.32 55.50 $ 163.44$ Sirohi 37 16 10 11 161.32 55.50 $ 14.34$ Sirohi 37 16 10 11 161.32 55.50 $ 163.44$ Sirohi 70 58 11 161.32 55.50	Bhilwara 217 66 151 0 753.24 325.50 ·· 437.74 Dausa10993151302.01 163.50 ·· 138.51 Dausa10993151 302.01 163.50 ·· 138.76 Todaraisingh665880 287.76 99.00·· 188.76 Jalore181071 80.27 27.00 ·· 109.57 Jalore181071 80.27 27.00 ·· 53.27 Jalore181260 68.34 27.00 ·· 53.27 Tonk18126011 161.32 55.50 ·· 41.34 Sirohi54231011 161.32 55.50 ·· 65.78 Sirohi542310130 100.28 34.50 ·· 65.78 Sinohi54231011 161.32 55.50 ·· 65.78 Sinohi5423 100.28 34.50 ·· 65.78 55.78 Sinohi5399222 535.60 ·· 65.78 Sinohi7058 11.1 1 161.32 55.50 ·· 65.78 Sumerpur12399222 236.28 184.50 ·· <td>Bhitwara$217$66$151$0$763.24$$325.50$$437.74$Dausa10993151$302.01$$163.50$$437.74$Dausa10993151$302.01$$163.50$$138.76$Todaraisingh665880$287.76$$99.00$$138.76$Jalore181071$80.27$$27.00$$109.57$Jalore181260$83.34$$27.00$$53.25$Tonk181260$68.34$$27.00$$61.34$Sirohi5424291$235.44$$81.00$$65.78$Sirohi54231011$161.32$$55.50$$65.78$Sirohi542310130$100.28$$34.50$$65.78$Sirohi5310130$100.28$$34.50$$65.78$Bilara2310130$100.28$$34.50$$65.78$Sumerpur12399222$535.60$$65.78$Kekri151221$100.28$$34.50$$65.78$Sumerpur12399222$535.60$<t< td=""><td>Bhilwara 217 66 151 0 763.24 325.50 \cdot 437.74 437.74 Dausa 109 93 15 1 302.01 163.50 \cdot 437.74 Todaraisingh 66 58 8 0 287.76 99.00 138.76 Todaraisingh 66 58 8 0 287.76 99.00 138.76 Todaraisingh 66 58 10 7 1 80.27 2700 138.76 Jalore 18 10 7 1 80.27 2700 53.26 Flatapgath 18 12 6 0 68.34 2700 55.60 73.44 Sheoganj 37 16 10 11 80.27 2700 55.60 Sheoganj 37 210 <</td><td>Bhilwara$217$66$151$0$763.24$$325.30$··$437.74$$437.74$Dausa10993151302.01$163.50$··$133.51$$133.51$Todaratsingh665880$287.76$99.00··$138.76$Todaratsingh665880$287.76$99.00··$109.57$Todaratsingh665880$287.76$99.00··$109.57$Jalore181071$80.27$$27.00$··$33.27$Tonk18972$82.60$$27.00$··$33.27$Strobi37161011$161.32$$53.50$··$53.60$Strobi37161011$161.32$$53.50$··$53.60$Strobari37161011$161.32$$53.50$··$53.60$Strobari37161011$161.32$$53.50$··$53.60$Strobari12399222$235.63$$84.50$··$65.78$Stunepur12399222$336.30$$12.00$··$236.78$Stunepur12399222$336.36$$84.50$··$20.70$Keltri151221</td></t<></td>	Bhitwara 217 66 151 0 763.24 325.50 437.74 Dausa10993151 302.01 163.50 437.74 Dausa10993151 302.01 163.50 138.76 Todaraisingh665880 287.76 99.00 138.76 Jalore181071 80.27 27.00 109.57 Jalore181260 83.34 27.00 53.25 Tonk181260 68.34 27.00 61.34 Sirohi5424291 235.44 81.00 65.78 Sirohi54231011 161.32 55.50 65.78 Sirohi542310130 100.28 34.50 65.78 Sirohi5310130 100.28 34.50 65.78 Bilara2310130 100.28 34.50 65.78 Sumerpur12399222 535.60 65.78 Kekri151221 100.28 34.50 65.78 Sumerpur12399222 535.60 <t< td=""><td>Bhilwara 217 66 151 0 763.24 325.50 \cdot 437.74 437.74 Dausa 109 93 15 1 302.01 163.50 \cdot 437.74 Todaraisingh 66 58 8 0 287.76 99.00 138.76 Todaraisingh 66 58 8 0 287.76 99.00 138.76 Todaraisingh 66 58 10 7 1 80.27 2700 138.76 Jalore 18 10 7 1 80.27 2700 53.26 Flatapgath 18 12 6 0 68.34 2700 55.60 73.44 Sheoganj 37 16 10 11 80.27 2700 55.60 Sheoganj 37 210 <</td><td>Bhilwara$217$66$151$0$763.24$$325.30$··$437.74$$437.74$Dausa10993151302.01$163.50$··$133.51$$133.51$Todaratsingh665880$287.76$99.00··$138.76$Todaratsingh665880$287.76$99.00··$109.57$Todaratsingh665880$287.76$99.00··$109.57$Jalore181071$80.27$$27.00$··$33.27$Tonk18972$82.60$$27.00$··$33.27$Strobi37161011$161.32$$53.50$··$53.60$Strobi37161011$161.32$$53.50$··$53.60$Strobari37161011$161.32$$53.50$··$53.60$Strobari37161011$161.32$$53.50$··$53.60$Strobari12399222$235.63$$84.50$··$65.78$Stunepur12399222$336.30$$12.00$··$236.78$Stunepur12399222$336.36$$84.50$··$20.70$Keltri151221</td></t<>	Bhilwara 217 66 151 0 763.24 325.50 \cdot 437.74 437.74 Dausa 109 93 15 1 302.01 163.50 \cdot 437.74 Todaraisingh 66 58 8 0 287.76 99.00 $ 138.76$ Todaraisingh 66 58 8 0 287.76 99.00 $ 138.76$ Todaraisingh 66 58 10 7 1 80.27 2700 $ 138.76$ Jalore 18 10 7 1 80.27 2700 $ 53.26$ Flatapgath 18 12 6 0 68.34 2700 $ 55.60$ 73.44 Sheoganj 37 16 10 11 80.27 2700 $ 55.60$ Sheoganj 37 210 <	Bhilwara 217 66 151 0 763.24 325.30 ·· 437.74 437.74 Dausa10993151302.01 163.50 ·· 133.51 133.51 Todaratsingh665880 287.76 99.00·· 138.76 Todaratsingh665880 287.76 99.00·· 109.57 Todaratsingh665880 287.76 99.00·· 109.57 Jalore181071 80.27 27.00 ·· 33.27 Tonk18972 82.60 27.00 ·· 33.27 Strobi37161011 161.32 53.50 ·· 53.60 Strobi37161011 161.32 53.50 ·· 53.60 Strobari37161011 161.32 53.50 ·· 53.60 Strobari37161011 161.32 53.50 ·· 53.60 Strobari12399222 235.63 84.50 ·· 65.78 Stunepur12399222 336.30 12.00 ·· 236.78 Stunepur12399222 336.36 84.50 ·· 20.70 Keltri151221

P

Minutes of the 43 CSMC/25.02.2019

11.2

Annexure XIV A: Salient Details of 20 BLC (N) projects submitted by Rajasthan

Annexure XIV B: Salient Details of BLC (Enhancement) projects submitted by Rajasthan

Rs. in lakhs

	— I		·		1	i		1	
1st installment (40%) of Central Assistance	17.40	13.80	16.80	134.40	26.40	8.88	13.20	230.88	
Beneficiary Share	47.42	33.76	35.23	394.93	55.58	70.02	31.54	668.48	
ULB Share		•	•	•	•	•	•	1	
State Share	•	•	•	•	•	- 05	•	1	-
Central Assistance (Rs. 1.5 L)	43.50	34.50	42.00	336.00	66.00	(22.21)	33.00	577.21	1
Total Project Cost	90.92	68.26	77.23	730.93	121.58	92.23	64.54	1,245.69	
ST	0	0	1	5	0	3	0	6	
sc	5	6	9	46	38	12	s	121	
GENERAL	24	14	21	173	9	2	17	257	
No.of EWS Houses	29	23	28	224	44	17	22	387	
Name of City	Todaraisingh	Bilara	Sumerpur	Raighar	Chidawa	Bhawani Mandi	Pipar City	Total	
Sr. No.	-	2	3	4	S	9	2		

Minutes of the 43 CSMC/25.02.2019

•

. •

(Rs. in Lakhs)

[, nt					
	1st installment	(40%) of Central	393.60	379.20	259.20	1032.00
	EWS	Beneficia ry Share	1830.00	1971.00	1347.00	5148.00
		ULB Share	255.00	621.00	203.00	1079.00
	5	State Share	,	I	I	
	•	Central Share	984.00	948.00	648.00	2580.00
		Project Cost	5345.00	4574.00	2345.00	12264.00
	UUS	Total	656	632	432	1720
	01 E W 3	Non- Slum	656	632	432	1720
Ž	'NN'	Slum	ı	۰ 		
S		Total	1056	984	496	2536
Total No. of Dwelling Units		EWS	656	632	432	1720
of Dwel		DIJ	400	352	64	816
otal No.		MIG	1		I	
T,	Comm	ercial Space (In M2)	•	1		
	Name	of City	AHP Project at Mahesh Puram Ravanue Village Senthi, Chittorgarh	AHP Project at Vill- Umarda , Udaipur	AHP project at Khasra no. 8380/01, Karauli	TOTAL
	c	v Z		2	3	

Minutes of the 43 CSMC/25.02.2019

. •

ł

.

L

Annexure XIV C: Salient Details of 3 AHP projects submitted by Rajasthan

Annexu	Annexure XV-A: Salient d	letails of <i>i</i>	AHP projects	Salient details of AHL' projects submitted by the state of Gujarat	ine state of Guj	arat			Rs. in lakhs
St.No	Name of City	Imp. Agency	No of Dus	Project Cost	Central share @ Rs 1.5 lakh	State Share@ Rs 1.5 lakh	Beni. Share	ULB Share	1st installment (40%) of Central Assistance
-	Alimedabad	AUDA	70	892.21	105.00	105.00	385.00	297.21	42.00
- ~	Ahmedabad	AUDA	546	6772.06	819.00	819.00	3003.00	2131.06	327.60
1 6	Ahmedabad	AUDA	672	10103.80	1008.00	1008.00	3696.00	4391.80	403.20
, 4	Ahmedabad	AUDA	1120	16198.50	1680.00	1680.00	6160.00	6678.50	672.00
• •	Ahmedahad	AUDA	1120	16184.40	1680.00	1680.00	6160.00	6664.40	672.00
	Gandhinapar	GUDA	336	3053.93	504.00	504.00	1848.00	197.93	201.60
,	Gandhinapar	GUDA	392	3536.79	588.00	588.00	2156.00	204.79	235,20
. œ	Raikot	RMC	1118	10341.00	1677.00	1677.00	6149.00	838.00	670.80
0	Raikot	RMC	3784	24596.00	5676.00	5676.00	11352.00	1892.00	2270.40
, l	Vadodara	VMC	50	432.28	75.00	75.00	275.00	7.28	30.00
	Vadodara	VMC	58	497.61	87.00	87.00	319.00	4.61	34.80
	Vododara	AMC	112	975.37	168.00	168.00	616.00	23.37	67.20
4 5	Vadodara	VMC	112	953.77	168.00	168.00	616.00	1.77	67.20
11	Vadodara	AMC.	160	1382.62	240.00	240.00	880.00	22.62	96.00
	Vadodava	VMC	192	1642.55	288.00	288,00	1056.00	10.55	115,20
2 F	Vadodara		336	2883.72	504.00	504.00	1848.00	27.72	201.60
	Valuedana Valedana	AMIC	504	4299 52	756.00	756.00	2772.00	15.52	302.40
10	V AUDUALA		165	1014 56	247.50	247.50	495.00	24.56	90.00
10	V adouara		50T	2277.27	396.00	396.00	1452.00	33.27	158.40
21 5	Vadoda#a		318	2853.87	477.00	477.00	1749.00	150.87	190.80
3 5	Vadodara	VMC	1900	17157.31	2850.00	2850.00	10450.00	1007.31	1140.00
3 5	Vadodara	VMC	68	870.23	102.00	102.00	374.00	292.23	40.80
22	Vadodara	VMC	277	1677.18	415.50	415.50	831.00	15.18	166.20
24	Vadodara	VUDA	168	1479.30	252.00	252.00	924.00	51.30	100.80
25	Vadodara	VUDA	196	1915.89	294.00	294.00	1078.00	249.89	117.60
26	Vadodara	VUDA	224	1903.46	336.00	336.00	1232.00	0.00	134.40
27	Vadodara	VUDA	238	2071.97	357.00	357.00	1309.00	48.97	142.80
28	Bhavnagar (Untenable)	BMC	78	438.02	117.00	312.00	9.02	0.00	46.80
	"Total		14578	138405.19	21867.00	22062.00	69194.02	25282.71	8746.80
Minutes	Minutes of the 43-CSMC/25.02.2019	019		<	v				
				ల					
	1 a g				1				

Salient details of AHP projects submitted by the State of Guiarat VV. A.

Minutes of the 43-CSMC/25.02.2019

Rs. in lakhs	1st instalment	(40%) of	Central Assistance	174.00	96.00	150.00	51.00	180.00	120.00	10.80	84.00	19.20		60.60		30.00	·	30.00		33.60		39.00	
	Beneficiary			229.05	120.92	197.78	75.39	230.51	153.18	14.41	108.04	8.53		8.08		7.64		4		11.79		5.2	
	GOG	Share		597.55	329.68	515.13	175.14	618.15	412.1	37.09	288.47	65.94		208.11		103.03		103.03		115.39		133.93	
	GOI	Share		435	240	375	127.5	450	300	27	210	48		151.5		75		75		84		97.5	
ırat	Project	Cost		1261.60	690.60	1087.91	378.03	1298.66	865.28	78.50	606.51	122.47		367.69		185.67		182.03		211.18		236.63	
e of Guja	Total	houses		290	160	250	85	300	200	18	140	32		101		50		50		56		65	
the State	OBC			189	83	197	32	136	141	8	110	18		55		28		20		54		15	
ed by 1	ST			0	55	15	0	9	7	2	5	0		÷		0		10		0		5	
ıbmitt	sc			49	14	36	32	138	42	8	10	8		32		0		8		1		10	
ects su	Gen			52	8	2	21	20	15	0	15	9		11		22		12		1		35	
Salient details of BLC (N) projects submitted by the State of Gujarat	Implementing	Agency		Nagarpalika	Nagarpalika	Nagarpalika	Nagarpalika	Nagarpalika	Nagarpalika	Nagarpalika	Nagarpalika	Urban	Development Authority	Urban	Development Authority	Urban	Development Authority	Urban	Development Authority	Urban	Development Authority	Urban	Development Authority
Annexure XV-B: Salient details	City		-	VadaliNagarpalika Phase-III	MahuvaNagarpalika Phase-II	BayadNagarpalika Phase-III	MehmadabadNagarpalika Phase- IV	LimbdiNagarpalika Phase-II	ThangadhNagarpalika Phase-II	BantvaNagarpalika Phase-I	IdarNagarpalika Phase-III	Gandhinagar Urban	Development Authority Phase-I	Vadodara Urban Development	Authority Phase-II	Surat Urban Development	Authority Phase-IV	Vadodara Urban Development	Authority Phase-III	Gandhinagar Urban	Development Authority Phase-II	Surat Urban Development	Authority Phase-III
Annex	Sr.	°Z		1	2	3	4	5	6	7	8	6		10		11		12		13		14	

Minutes of the 43 CSMC/25.02.2019

min

/

• 7

						_						_					_						- 1	- 1	- 1	
127.80	10/20	57.60	30.00	60.00	100.20	87.60	96.60	57.00	57.60	106.80	55.80	13.80	123.60	60.60	12.00	39.60	121.80	13.80	121.80	46.80	66.60	58.80	145.80	114.00	103.20	27.60
92.24	67.	31.67	19.19	30.94	79.06	70.9	69	37.16	124.71	66.01	38.7	13.39	86.33	27.61	21.48	32.09	73.05	7.62	100.45	40.93	38.32	28.29	110.99	97.16	94.08	21.43
438.89	55.63	197.81	103.03	206.05	344.1	300.83	331.74	195.75	197.81	366.77	191.63	47.39	424.46	208.11	41.21	135.99	418.28	47.39	418.28	160.72	228.72	201.93	500.7	391.5	354.41	94.78
319.5	40.5	144	75	150	250.5	219	241.5	142.5	144	267	139.5	34.5	309	151.5	30	66	304.5	34.5	304.5	117	166.5	147	364.5	285	258	69
850.63	125.13	373.48	197.22	386.99	673.66	590.73	642.24	375.41	466.52	699.78	369.83	95.28	819.79	387.22	92.69	267.08	795.83	89.51	823.23	318.65	433.54	377.22	976.19	773.66	706.49	185.21
213	27	96	50	100	167	146	161	95	96	178	93	23	206	101	50	66	203	23	203	78	111	98	243	190	172	46
117	2	18	18	21	94	100	50	30	44	128	74	22	118	55	7	30	188	S	124	55	LL	91	88	119	129	25
9	10	9	12	58	23	ъ	26	ω	12	-	0	0	-	0	8	4	4	7	30	8	3	5	50	21	3	\$
43	4	37	12		33	24	53	34	20	13	14		62	6	0	23	2	7	25	13	8	0	76	11	25	6
47	11	35	∞	30	27	17	62	23	50	36	5	0	ø	40	10	0	6	4	24	10	23	7	29	39	15	6
Nagarpalika	Nagarpalika	Nagarpalika	Nagarpalika	Nagarpalika	Nagarpalika	Nagarpalika	Nagarpalika	Nagarpalika	Nagarpalika	Nagarpalika	Nagarpalika	Nagarpalika	Nagarpalika	Nagarpalika	Nagarpalika	Nagarpalika	Nagarpalika	Nagarpalika	Nagarpalika	Nagarpalika	Nagarpalika	Nagarpalika	Nagarpalika	Nagarpalika	Nagarpalika	Nagarpalika
BorsadNagarpalika Phase-III	KanakpurKansadNagarpalika Phase-II	BorivaviNagarbalika Phase-III	DhandhukaNagarpalika Phase-I	VapiNacarpalika Phase-V	HariiNagarbalika Phase-III	KheraluNaparpalika Phase-IV	AnklavNagarpalika Phase-III	BavlaNagarpalika Phase-IV	ChanasmaNagarpalika Phase-II	VadnagarNagarpalika Phase-II	DhandhukaNagarpalika Phase-II	BhuiNacarbalika Phase-I	MorbiNagarpalika Phase-II	RaiulaNagarpalika Phase-II	Kanakpur-KansadNagarpalika	ViramoamNaoarpalika Phase-III	DwarkaNapatnalika Phase-I	OkhaNagarpalika Phase-II	KutiyanaNagarpalika Phase-II	DahegamNagarpalika Phase-III	DholkaNagarpalika Phase-II	TamravalNagarpalika Phase-II	PatanNagarpalika Phase-III	KanajriNagarpalika Phase-III	Mansa Nagarpalika Phase-IV	NadiyadNagarpalika Phase-III
15	16	17	18	19	20	21	52	23	24	25	26	27	58	29	30	31	32	33	34	35	36	37	38	39	40	41

119 Curr

Minutes of the 43 CSMC/25.02.2019

			Γ	Γ		Γ	Τ-	Γ		Τ			1			1	Γ		Γ	1	<u> </u>	1
17.40	60.00	51.60	34.20	55.20	39.00	30.00	30.60	50.40	46.80	72.60		75.00	39.60	15.00	14.40	27.60	66.60	25.80	24.00	30.00	24.00	
31.15	45.08	30.11	17.4	28.09	19.85	29	26.73	25.64	19.49	30.25		119.7	63.46	25.12	23.69	36.7	86.64	41.23	31.35	30.47	38.36	
59.75	206.05	177.2	117.45	189.57	133.93	103.03	105.09	173.08	160.72	249.32		257.56	135.99	51.51	49.45	94.78	228.72	88.6	82.42	103.03	82.42	
43.5	150	129	85.5	138	97.5	75	76.5	126	117	181.5		187.5	66	37.5	36	69	166.5	64.5	3	75	60	
134.40	401.13	336.31	220.35	355.66	251.28	207.03	208.32	324.72	297.21	461.07		564.76	298.45	114.13	109.14	200.48	481.86	194.33	173.77	208.50	180.78	
29	100	86	57	92	65	50	51	84	78	121		125	66	25	24	46	111	43	40	50	40	
∞	80	53	17	31	49	27	7	3	24	75		125	65	11	16	24	ω	16	23	13	2	
12	5	61	18	20	7			¢	0	°		0	रून	12	61	2	78	6	2	29	22	
8	15	20	4	14	6	6	0	7	50	21		0	0	0	-	12	9	5	10	3	3	
1	0	11	18	27	5	13	43	74	4	19		0	0	6	ч	8	19	13	2	5	8	
Nagarpalika	Nagarpalika	Municipal Corporation	Nagarpalika	Nagarpalika	Nagarpalika	Nagarpalika	Nagarpalika	Nagarpalika	Urban Development Anthouin	Urban	Development Authority	Urban Development Authority	Urban Development Authority	Municipal Corporation	Municipal Corporation	Nagarpalika	Nagarpalika	Nagarpalika	Nagarpalika	Nagarpalika	Nagarpalika	mm
DakorNagarpalika Phase-II	RanavavNagarpalika Phase-II	Bhavnagar Municipal Corporation Phase-VI	HalolNagarpalika Phase-III	HalolNagarpalika Phase-II	ThasraNagarpalika Phase-I	KaalolNagarpalika Phase-III	SojitraNagarpalika Phase-II	PadraNagarpalika Phase-IV	Rajkot Utban Development Authority Phase-VII	Rajkot Urban Development	Authority Phase-VIII	Surat Urban Development Authority Phase-V	Surat Urban Development Authority Phase-VII	Surat Municipal Corporation Phase-II	Surat Municipal Corporation Phase-III	TarsadiNagarpalika Phase-IV	ValsadNagarpalika Phase-IV	SongadhNagarpalika Phase-IV	TarsadiNagarpalika Phase-V	ValsadNagarpalika Phase-V	VyaraNagarpalika Phase-IV	Minutes of the 43 CSMC/25.02.2019
42	43	44	45	46	47	48	49	50	51	52		53	54	55	56	57	58	59	60	61	62	Minute

+ 2 - 1١.

				_										<u> </u>	-					<u> </u>				
27.00	24.00	28.20	30.00	88.20	57.00	63.00	207.60	73.80	58,80	103.80	24.60	18.60	90.60	27.00	60.00	64.80	13.20	53.40	65.40	57.60	28.20	71.40	70.20	
33.7	34.5	39.6	46.89	130.96	23.74	29.75	105	37.25	126.26	162.82	44.14	28.7	104.85	39.4	69.75	90.26	14.65	60.01	80.47	82,64	34.91	93.9	35.86	
92.72	82.42	96.84	103.03	302.89	195.75	216.35	712.93	253.44	201.93	356.47	84.48	63.88	311.14	92.72	206.05	222.53	45.33	183.38	224.59	197.81	96.84	245.2	241.08	
67.5	60	70.5	75	220.5	142.5	157.5	519	184.5	147	259.5	61.5	46.5	226.5	67.5	150	162	33	133.5	163.5	144	70.5	178.5	175.5	
193.92	176.92	206.94	224.92	654.35	361.99	403.60	1336.93	475.19	475.19	6 <i>L</i> .877	190.12	139.08	642.49	199.62	425.80	474.79	92.98	376.89	468.56	424.45	202.25	517.60	452.44	
45	40	47	50	147	95	105	346	123	98	173	41	31	151	45	100	108	22	89	109	96	47	119	117	
22	6	37	33	77	33	102	254	115	92	108	38	18	88	35	83	83	13	11	69	58	35	56	0	
20	5	5	1	8	2	0	23	0	0	5	0	17	16	0	0	5	0	3	19	1	1		117	
0	2	0	6	46	5	2	68	9	3	20	1	17	39	6	11	18	7	9	10	14	3	41	0	
ŝ	30	5	7	16	58	1	1	7	ŝ	40	7	6	ø	8	9	61	œ	ŕ	11	23	∞	21	0	
Nagarpalika	Nagarpalika	Nagarpalika	Nagarpalika	Nagarpalika	Municipal	Nagarpalika	Nagarpalika	Nagarpalika	Nagarpalika	Municipal Corporation	Nagarpalika	Nagarpalika	Municipal	Nagarpalika	Nagarpalika	Nagarpalika	Nagarpalika	Nagarpalika	Nagarpalika	Nagarpalika	Nagarpalika	Nagarpalika	Urban	mm
MandviNagarpalika Phase-III	BardoliNagarpalika Phase-III	BardoliNagarpalika Phase-IV	AnjarNagarpalika Phase-II	BhachauNagarpalika Phase-IV	Rajkot Municipal Corporation	GadhdaNagarpalika Phase-II	BotadNagarpalika Phase-IV	PalitanaNagarpalika Phase-IV	SihorNagarpalika Phase-III	Jamnagar Municipal Corporation Phase-IV	UnaNagarpalika Phase-III	ManavadarNagarpalika Phase-II	Junagadh Municipal Corporation	TasdanNagarpalika Phase-III	MangrolNagarpalika Phase-IV	MangrolNagarpatika Phase-V	KhambhaliyaNagarpalika Phase- II	Veraval-PatanNagarpalika Phase- IV	DhorajiNagarpalika Phase-II	BagsaraNagarpalika Phase-II	AmreliNagarpalika Phase-III	DhorajiNagarpalika Phase-III	Surat Urban Development	Minutes of the 43 CSMC/25.02.2019
63	64	65	66	67	68	69	02	71	72	73	74	75	76	77	78	79	80	81	82	83	84	85	86	Minute

										1		<u> </u>		Γ				Г		1
	55.80	42.00	20.40	18.60	17.40	39.60	92.40	15.00	46.20	102.00	24.00	27.60	54.00	48.00	19.20	29.40	24.60	58.80	21.60	
	28.5	25.68	12.47	9.5	8.5	22.96	38.65	9.93	32.43	46.59	9.02	11.16	24.53	33.49	6.92	18.77	11.29	40.52	14.64	
	191.63	144.24	70.06	63.88	59.75	135.99	317.32	51.51	158.66	350.29	82.42	94.78	185.45	164.84	65.94	100.96	84.48	201.93	74.18	
	139.5	105	51	46.5	43.5	66	231	37.5	115.5	255	60	69	135	120	48	73.5	61.5	147	54	
	359.63	274.92	133.53	119.88	111.75	257.95	586.97	98.94	306.59	651.88	151.44	174.94	344.98	318.33	120.86	193.23	157.27	389.45	142.82	
	93	70	34	31	29	66	154	25	77	170	40	46	8	80	32	49	41	98	36	
	ى. س	11	ŝ		6	49	41	15	17	21	5	ε.	09	11	7	17	18	6	7	
	83	53	31	24	17	ę	100	∞	54	128	31	36	16	63	20	9	16	78	13	
	-	ŝ	0			10	6		ю	13	4	Q	œ		ഹ	ഹ		∞	ъ	-
	4	3	0	5	2	4	4		ŝ	∞	0		9	ŝ	0	21	9	m	11	-
Development Authority	Urban Development Authority	Urban Development Authority	Urban Development Authority	Urban Development Authority	Municipal Corporation	Nagarpalika	Nagarpalika	Nagarpalika	Nagarpalika	Nagarpalika	Nagarpalika	Nagarpalika	Nagarpalika	Nagarpalika	Nagarpalika	Nagarpalika	Nagarpalika	Nagarpalika	Nagarpalika	mar and
Authority Phase-I	Surat Urban Development Authority Phase-II	Surat Urban Development Authority Phase-VI	Surat Urban Development Authority Phase-VIII	Surat Urban Development Authonity Phase-IX	Surat Municipal Corporation Phase-I	LunawadaNagarpalika Phase-IV	SantrampurNagarpalika Phase-V	VijalporeNagarpalika Phase-IV	GandeviNagarpalika Phase-IV	DharampurNagarpalika Phase-V	PardiNagarpalika Phase-VI	DahodNagarpalika Phase-III	Chhota Udaipur Nagarpalika Phase-IV	NavsariNagarpalika Phase-VII	PardiNagarpalika Phase-VII	AnkleshwarNagarpalika Phase-III	BilimoraNagarpalika Phase-V	NavsariNagarpalika Phase-VIII	VijalporeNagarpalika Phase-V	Minutes of the 43 CSMC/25.02.2019
	87	ŝ	68	90	91	92	93	94	95	96	97	98	66	100	101	102	103	104	105	Vlinute:

CT07.20

•

.

							•			1					í			
61.80	31.80	15.00	43.80	78.00	90.00	39.60	18.60	44.40	54.00	31.20	30.00	39.60	63.00	60.00	46.80	28.20	6769.80	
35.72	17.48	8.75	24.82	45.33	50.71	22.17	12.1	40.74	62.95	36.37	34.97	64.79	108.67	29.28	27.8	14.1	6048.14	
212.23	109.21	51.51	150.42	267.87	309.08	135.99	63.88	152.48	185.45	107.15	103.03	135.99	216.35	206.05	160.72	96.84	23248.68	
154.5	79.5	37.5	109.5	195	225	66	46.5	111	135	78	75	66	157.5	150	117	70.5	16924.50	
402.45	206.19	97.76	284.74	508.20	584.79	257.16	122.48	304.22	383.40	221.52	213.00	299.78	482.52	385.33	305.52	181.44	46221.32	
103	53	25	73	130	150	66	31	74	90	52	50	66	105	100	78	47	11283	
17	34	5	43	30	21	28	15	40	64	26	23	32	37	41	26	16	1854 5916	4
7	9	0	с	13	37	11	v	5		0	e	0		44	47	21	1854	
45	3	5	14	6	11	7	10	25	24	16	14	18	47	6	1	10	1775	
40	10	15	13	78	81	25	0	4	16	10	10	16	20	9	4	0	1738	
Nagarpalika	Nagarpalika	Nagarpalika	Nagarpalika	Nagarpalika	Nagarpalika	Nagarpalika	Nagarpalika	Nagarpalika	Nagarpalika	Nagarpalika	Nagarpalika	Nagarpalika	Nagarpalika	Nagarpalika	Nagarpalika	Nagarpalika		
PetiadNagarpalika Phase-II	AnandNagarpalika Phase-II	Ode Nagarpalika Phase-II	AnandNagarpalika Phase-III	UmrethNagarpalika Phase-III	PetladNagarpalika Phase-III	KhedaNagarpalika Phase-III	BavlaNagarpalika Phase-V	ChhayaNagarpalika Phase-II	Bharuch Nagarpalika Phase-II	JambusarNagarpalika Phase-II	AmodNagarpalika Phase-II	JamjodhpurNagarpalika Phase-III	KalawadNagarpalika Phase-IV	SantrampurNagarpalika Phase-VI	GandeviNagarpalika Phase-V	UmargamNagarpalika Phase-III	Total	
106	107	108	109	110	111	112	113	114	115	116	117	118	119	120	121	122		

.

.

lucut

Minutes of the 43 CSMC/25.02.2019

,

.

Rs. in lakhs

District No o												
	No of Projects	(pus)	Project Cost	Central Share	State Share	Benf. Share	GEN	S	ST	OBC	Total	1st installment of Central Assistance (40)
6	m	4	۵	9	7	¢	σ	10	11	12	13	14
Bagalkot	kot	29	101.50	43.50	0.00	58.00	15	m		10	29	17.40
Bagalkot Guleo	Guledgudda	20	80.00	30.00	24.00	26.00	0	0	0	20	20	12.00
e Rural	Nelamangala		7.50	1.50	6.00	0.00	0	1	0	0	1	0.60
	Chikkaballapur	10	35.00	15.00	0.00	20.00	4	2	1	3	10	6.00
	palli	178	712.00	267.00	356.00	89.00	0	103	75	0	178	106.80
	palli	2	8.00	3.00	2.40	2.60	2	0	0	0	2	1.20
	palli	2	8.00	3.00	4.50	0.50	2	0	0	0	2	1.20
Chikkamagalur Koppa	n	ret	7.50	1.50	6.00	0.00	0	1	0	0	Ļ	09.0
	eri	г	7.50	1.50	6.00	0.00	0	1	0	0	1	0.60
. <u> </u>	Narasimrajpura	2	8.00	3.00	4.00	1.00	0	2	0	0	5	1.20
Dakshina Kannada Bantwal	val	25	87.50	37.50	0.00	50.00	24	0	Ч	0	25	15.00
	Belthangadi	13	45.50	19.50	00.0	26.00	0	2	0	11	13	7.80
Dakshina Kannada Kotekar	car	25	87.50	37.50	0.00	50.00	0	0	0	25	25	15.00
Dakshina Kannada Mang	Mangalore	23	80.50	34.50	0.00	46.00	-1	2	0	20	23	13.80
Dakshina Kannada Mudbidri	bidri	2	8.00	3.00	2.40	2.60	2	0	0	0	2	1.20
Dakshina Kannada Mudbidri	oidri	18	63.00	27.00	0.00	36.00	S	0	0	13	18	10.80
Dakshina Kannada Mulki	. !	20	70.00	30.00	0.00	40.00	6	5	Ч	8	20	12,00
Dakshina Kannada Sulya		30	105.00	45.00	0.00	60.00	8	÷	0	21	30	18.00

Annexure XVI-A: Salient details of BLC(N) Projects submitted by State of Karnataka

.

۰...

508.00	127 50		DC DET	154.80	162.70	0	7		124	127	76.20
	259.00	-	111.00	0.00	148.00	0	0	-	74	74	44.40
	147.00	-	63.00	0.00	84.00	1	0	0	41	42	25.20
	15.00		3.00	12.00	0.00	0	1 1	0	-	2	1.20
	350.00	। स्न	150.00	0.00	200.00	38	0	0	62	100	60.00
	31.50		13.50	0.00	18.00	m	-		4	6	5.40
	206.50		88.50	0.00	118.00	4	0	0	55	59	35.40
	45.00		9.00	36.00	0.00	•	0	0	0	9	3.60
	28.00		12.00	0.00	16.00	0	7	0	9	ø	4.80
	122.50		52.50	0.00	70.00	25	m	0	~	35	21.00
	536.00		201.00	188.00	147.00	94	33	+-+	9	134	80.40
	180.00		67.50	54.00	58.50	44	0	0	त्न	45	27.00
	120.00		45.00	36.00	39.00	29	0	0		30	18.00
~	784.00 2		294.00	280.00	210.00	105	48	∞	35	196	117.60
4	1324.00 4		496.50	397.20	430.30	136	0	0	195	331	198.60
	180.00		67.50	54.00	58.50	45	0	0	0	45	27.00
÷	444.00		166.50	133.20	144.30	103	0	0	00	111	66.60
			39.00	31.20	33.80	26	0	0	0	26	15.60
F	340.00 1		127.50	102.00	110.50	73	0	0	12	85	51.00
	31.50		13.50	0.00	18.00	2		0	9	თ	5.40
	40.00		15.00	12.00	13.00	∞	0	0	7	<u>1</u>	6.00
	180.00		67.50	54.00	58.50	45	0	0	0	45	27.00
	4.00		1.50	2.00	0.50	0	-	0	0	- ,	0.60
	48.00		18.00	24,00	6.00	0	0	12	0	12	7.20
		Ì								•	C. U

Minutes of the 43 CSMC/25.02.2019

Annexure XVI-B: Salient details of AHP Projects submitted by State of Karnataka

Rs in Lakh

								1st
S.		Houses	Project	GoI	State	ULB	Beneficiary	Instalment of
ź	City/ Town	(Nos.)	Cost	Share	Share	Share	Share	Central Assistance
								(40%)
	Pulakeshinagar	504	3583,44	756.00	874.40	0.00	1953.04	302.40
2	Devanahalli	315	2144.65	472.50	757.10	0.00	915.05	189.00
ŝ	Vijayapura	108	735.3	162.00	232.40	0.00	340.90	64.80
4	Chitradurga	292	2052.48	438.00	718.31	0.00	896.17	175.20
Ś		206	1457.84	309.00	398.71	0:00	750.13	123.60
9	Chikkaballapura	260	4854.12	1140.00	1346.00	0.00	2368.12	456.00
~	Hiriyuru	988	26.1669	1482.00	1957.21	0.00	3552.74	592.80
∞ :	Shidlaghatta	612	3911.09	918.00	899.25	0.00	2093.84	367.20
6	Chikkanayakanahalli	800	5109.6	1200.00	1416.00	0.00	2493.60	480.00
10	Gubbi	300	1916.1	450.00	619.80	0.00	846.30	180.00
11	Tiptur	1,200	7664.4	1800.00	1832.00	0.00	4032.40	720.00
12	Tumkur city	1,450	9261.15	2175.00	2624.10	0.00	4462.05	870.00
13	Hunsur	912	7294.9	1368.00	2334.90	0.00	3592.00	547.20
14	Mysore	200	1367.86	300.00	394.56	0.00	673.30	120.00
15	Mysore	345	2359.5	517.50	682.22	00.0	1159.78	207.00
16	KGF	400	2753.4	600.00	964.60	00.0	1188.80	240.00
17	17 Malur	400	2659.6	600.00	869.60	0.00	1190.00	240.00
18	Mulabagilu	631	4206.93	946.50	1350.25	0.00	1910.18	378.60
19	Gangavathi	800	5098.89	1200.00	1422.09	0.00	2476.80	480.00
20	Hosakote	494	3369.63	741.00	1194.13	0.00	1434.50	296.40
21	Anekal	130	896.9	195.00	345.25	0.00	356.66	78.00
22	Ranbennur	288	1861.03	432.00	429.83	0.00	999.20	172.80
23	Channagiri	1,002	7091.02	1503.00	1990.11	0.00	3597.91	601.20
24	24 Savanur	454	2933.71	681.00	889.01	0.00	1363.70	272.40
25	Badami	275	2040.38	412.50	623.58	0.00	1004.30	165.00
26	26 Muddebihal	300	2225.87	450.00	668.27	0:00	1107.60	180.00

Minutes of the 43 CSMC/25.02.2019

L

27 RahakaviBanahatti	565	4192.05	847.50	1289.97	0.00	2054.58	339.00
28 Talikote	474	3514.45	711.00	1040.88	00.0	1762.57	284.40
	469	3169.86	703.50	928.77	0.00	1537.58	281.40
30 Beleavi (north)	905	6116.67	1357.50	1398.45	0.00	3360.72	543.00
31 Releavi (South)	1.748	11814.3	2622.00	2730.53	0.00	6461.77	1048.80
	873	5900.39	1309.50	1413.51	0.00	3177.38	523.80
	705	4764.92	1057.50	1103.59	0.00	2603.83	423.00
_	798	5393.48	1197.00	1382.34	0.00	2814.15	478.80
	1.035	6995.31	1552.50	1869.71	00'0	3573.10	621.00
36 Sankeshwar	1,331	8995.9	1996.50	2192.19	0.00	4807.21	798.60
37 Soundatti	983	6643.85	1474.50	1648.09	00.0	3521.27	589.80
	588	3974.15	882.00	993.93	0.00	2098.21	352.80
	812	5190.05	1218.00	1702.29	0.00	2269.76	487.20
	976	6503.53	1464.00	1475.53	00.0	3564.00	585.60
	375	2725.57	562.50	791.27	00'0	1371.80	225.00
	235	1733.59	352.50	535.24	00.0	845.85	141.00
43 Dandeli	1.176	8825.98	1764.00	2025.47	0.00	5036.51	705.60
44 [Haliva]	661	4960.86	991.50	1258.40	0.00	2710.96	396.60
45 Kunta	411	2992.81	616.50	661.42	0.00	1714.89	246.60
	906	6597.28	1359.00	1647.00	00.00	3591.28	543.60
	644	4689.46	966.00	1204.98	0.00	2518.48	386.40
	579	4216.15	868.50	867.35	0.00	2480.30	347.40
149 Bellarv	1.096	7206.65	1644.00	2365.86	0.00	3196.79	657.60
50 Hosabete	1,230	8087.76	1845.00	2829.55	0.00	3413.21	738.00
_	1,272	8363.93	1908.00	2947.73	0.00	3508.20	763.20
1	411	2702.5	616.50	916.40	0.00	1169.60	246.60
53 Kamalapura	446	2932.64	669.00	1105.55	0.00	1158.09	267.60
	651	4280.6	976.50	1456.47	0.00	1847.63	390.60
	741	4872.39	1111.50	1565.70	0.00	2195.19	444.60
56 Mudalazi	1,429	9658.24	2143.50	2380.11	0.00	5134.63	857.40
57 Sadalea	869	5873.36	1303.50	1539.29	0.00	3030.56	521.40
	313	2279.2	469.50	528.70	0.00	1281.00	187.80
	1,424	8508	2136.00	2038.40	2100.00	2233.60	854.40
							<

Minutes of the 43 CSMC/25.02.2019

•

.

 \mathcal{L}

60 Jamakhandi	900	6629.8	1350.00	1368.00	400.00	3511.80	540.00	
61 Channapattana	286	1955.75	429.00	429.00	96.75	1001.00	171.60	Γ
62 Channapattana	302	2200.15	453.00	453.00	237.15	1057.00	181.20	
63 Bhadravathi	4,000	22426.71	6000.00	6080.00	1786.71	8560.00	2400.00	
Total	46,785	3,13,730.03	70,177.50	85,998.35	4,620.61	1,52,933.57	28,071.00	

•

· · · ·

Minutes of the 43 CSMC/25.02.2019

,

..

A avenue

Annexure XVII: Salient Details of 38 BLC (N) Projects submitted by State of Odisha

									· •	
SI.	City	Number of EWS	Benefici	ciary Details	tails	Total Project Cost	Central Assistance	State Share	Beneficiary Share	(40%) of
		Houses	General	sc	ST					Assistance
-	Talcher	69	35	17	17	231.84	103.50	34.50	93.84	41.40
• •	Nilaoiri	69	51	12	0	207.00	103.50	34.50	69.00	41.40
1 60	Nilaciri	38	3	8	27	114.00	57.00	19.00	38.00	22.80
4	Baragarh	26	39	51	2	336.59	145.50	48.50	142.59	58.20
5	Padmapur	38	13	18	2	114.00	57.00	19.00	38.00	22.80
0	Bhadrak	371	328	35	ß	1113.00	556.50	185.50	371.00	222.60
_	Chandbali	132	8	42	Ģ	396.00	198.00	66.00	132.00	79.20
0	Tushura	23	11	7	2	69.00	34.50	11.50	23.00	13.80
6	Athagarh	232	150	65	17	696.00	348.00	116.00	232.00	139.20
10	Hindol	557	356	111	66	1671.00	835.50	278.50	557.00	334.20
1	Digapahand ;	29	18	11	0	87.00	43.50	14.50	29.00	17.40
12	Kodala	160	123	37	0	480.00	240.00	80.00	160.00	96.00
13	Purusottam	216	134	79	3	648.00	324.00	108.00	216.00	129.60
14	Rambha	84	23	61	0	252.00	126.00	42.00	84.00	50,40
15	Belpahar	198	102	30	99	594.00	297.00	00.06	198.00	118.80
16	Brajrajnagar	64	23	54	7	237.00	118.50	39.50	20.00	47,40
11	Jharsuguda	233	86	113	34	699.00	349.50	116.50	233.00	139.80
18	Bhawanipat	265	162	86	17	795.00	397.50	132.50	265.00	159.00

Rs. in lakhs

Minutes of the 43 CSMC/25.02.2019

;

L

	19.20	8.40	51.00	202.20	267.00	288.60	371.40	222.00	264.60	77.40	129.60	44.40	49.80	50.40	37.20	79.80	205.20	142.80	21.00	217.20	4483.20
	32.00	14.00	85.00	337.00	445.00	481.00	619.00	370.00	441.00	129.00	216.00	65.40	73.04	84.00	62.00	133.00	235.98	235.62	29.75	362.00	7410.22
} - -	16.00	7.00	42.50	168.50	222.50	240.50	309.50	185.00	220.50	64.50	108.00	37.00	41.50	42.00	31.00	66.50	171.00	119.00	17.50	181.00	3736.00
	48.00	21.00	127.50	505.50	667.50	721.50	928.50	555.00	661.50	193.50	324.00	111.00	124.50	126.00	93.00	199.50	513.00	357.00	52.50	543.00	11208.00
	96.00	42.00	255.00	1011.00	1335.00	1443.00	1857.00	1110.00	1323.00	387.00	648.00	213.40	239.04	252.00	186.00	399.00	919.98	711.62	99.75	1086.00	22,354.22
	0	0	15	0	183	141	201	5	81	25	0	10	53	21	19	33	22	1	2	150	1268
	0	7	57	59	5	147	180	316	131	52	25	64	16	35	7	30	298	176	1	61	2499
	32	12	13	278	257	193	238	49	229	52	191	0	14	28	36	70	22	61	32	151	3705
	32	14.	85	337	445	481	619	370	441	129	216	74	83	84	62	133	342	238	35	362	7472
na	Dharmagarh	Junagarh	Kesinga	Jatani	Khorda	Jeypore	Kotpad	Sunabeda	Nabrangpur	Nabrangput	Nayagarh	Gudari	Gunpur	Rayagada	Kuchinda	Redhakhol	Binika	Sonepur	Tarva	Sundegarh	Total
	19	20	21	22	23	24	25	26	27	28	29	30	31	32	33	34	35	36	37	38	

7

.

Minute	26	25	24	23	22	21	20	19	18	17	16	15	14	13	12	11	10	9	œ	7	0	5	4	ω	2		S.Nº	
Minutes of the 43 CSMC/25.02.2019	Amroha	Amroha	Amroha	Amroha	Allahabad	Allahabad	Aligarh	Aligarh	Aligarh	Aligarh	Aligath	Aligath	Aligath	Aligarh	Aligath	Aligarh	Aligath	Agra	Agra	Agra	Agra	Agra	Agra	Agra	Agra	Agra	District	
.02.2019	1045	314	276	2271	78	376	153	16	614	74	215	178	53	60	175	272	2186	340	402	236	587	193	326	277	1084	368	Proposed DUs	
	1567.50	471.00	414.00	3406.50	117.00	564.00	229.50	24.00	921.00	111.00	322.50	267.00	79.50	90.00	262.50	408.00	3279.00	510.00	603.00	354.00	880.50	289.50	489.00	415.50	1626.00	552.00	Central Share (1.5L)	
	1045.00	314.00	276.00	2271.00	78.00	376.00	153.00	16.00	614.00	74.00	215.00	178.00	53.00	60.00	175.00	272.00	2186.00	340.00	402.00	236.00	587.00	193.00	326.00	277.00	1084.00	368.00	State Share (IL)	
	1358.50	408.20	358.80	2952.30	66.84	322.22	198.90	20.80	798.20	96.20	279.50	231.40	06'89	78.00	227.50	353.60	2841.80	292.40	345.72	202.96	504.82	165.98	280.36	238.22	932.24	316.48	Beneficiary Share (L)	
•	3971.00	1193.20	1048.80	8629.80	261.84	1262.22	581.40	60.80	2333.20	281.20	817.00	676.40	201.40	228.00	665.00	1033.60	8306.80	1142.40	1350.72	792.96	1972.32	648.48	1095.36	930.72	3642.24	1236.48		
	959	226	196	2072	71	241	86	14	359	71	148	8	31	36	145	222	1562	275	152	168	484	165	253	147	480	226	Genetal Including(OBC)	
	86	88	80	199	7	131	56	2	255	ι. L	67	170	22	24	26	40	583	65	250	<u></u>	102	25	73	128	584	141	ŝc	
	0	0	0	0	0	4	11	0	0	0	0	0	0	0	4	10	41	0	0	4		ω	0	2	20		ST	
	627.00	188,40	165.60	1362.60	46.80	225.60	91.80	9,60	368,40	44,40	129.00	106.80	31.80	36.00	105.00	163.20	1311.60	204.00	241.20	141.60	352.20	115.80	195.60	166.20	650.40	220.80	of Central Assistance (40%)	Tet instalmant

Annexure XVIII-A: Salient details of 354 BLC (New) projects submitted by the State of Uttar Pradesh

Rs. in lakhs

E

57	56	55	54	53	52	51	50	49	48	47	46	45		43		41	40	39	38	37	36	35	34	33	32	31	30	29	28	27
Balrampur	Balrampur	Ballia	Ballia	Ballia	Ballia	Ballia	Ballia	Ballia	Ballia	Ballia	Ballia	Baghpat	Baghpat	Baghpat	Baghpat	Azamgath	Azamgarh	Azamgarh	Azamgarh	Auraiya	Auraiya	Auraiya	Autaiya	Auraiya	Auraiya	Auraiya	Amroha	Amroha	Amroha	Amroha
33	133	30	123	300	78	214	428	90	142	106	501	403	89	138	29	148	235	295	201	75	374	575	258	577	817	493	501	125	27	652
49.50	199.50	45.00	184.50	450.00	117.00	321.00	642.00	135.00	213.00	159.00	751.50	604.50	102.00	207.00	43.50	222.00	352.50	442.50	301.50	112.50	561.00	862.50	387.00	865.50	1225.50	739.50	751.50	187.50	40.50	00'8/6
33.00	133.00	30.00	123.00	300.00	78.00	214.00	428.00	90.00	142.00	106.00	501.00	403.00	68.00	138.00	29.00	148.00	235.00	295.00	201.00	75.00	374.00	575.00	258.00	577.00	817.00	493.00	501.00	125.00	27.00	00.200
42.90	172.90	39.00	159.90	390.00	101.40	278.20	556.40	117.00	184.60	137.80	651.30	527.23	88.96	180.54	37.94	127.28	202.10	253.70	172.86	64.27	320.51	492.76	221.10	494.48	700.15	422.49	651.30	162.50	35.10	047.00
125.40	505.40	114.00	467.40	1140.00	296.40	813.20	1626.40	342.00	539.60	402.80	1903.80	1534.73	258.96	525.54	110.44	497.28	789.60	991.20	675.36	251.77	1255.51	1930.26	866,10	1936.98	2742.65	1654.99	1903.80	475.00	102.60	2477.00
30	106	26	122	173	89	205	404	50	124	77	490	379	ω	137	27	92	220	184	145	72	322	301	191	524	642	399	397	117	22	010
0	27	4	0	112	10	ω	21	40	12	29	11	24	65	1	2	56	13	111	56	دى	52	257	67	53	175	94	103	œ	5 S	104
ω	0	0	·	15	0	6	ω	0	9	0	0	0	0	0	0	•	2	•	0	0	0	17	0	0	0	0	<u>ь</u>	0	0	-
19.80	79.80	18.00	73.80	180.00	46.80	128.40	256.80	54.00	85.20	63.60	300.60	241.80	40.80	82.80	17.40	88.80	141.00	177.00	120.60	45.00	224.40	345.00	154.80	346.20	490.20	295.80	300.60	75.00	16.20	02.120

J.

 $t \in \mathbb{C}_{+}^{n}$

90 Bijnor 25	89	88	87	98	85	84	83	82	2	8	79	78	77	76	75	74	73	72	71	70	69	68	67	જ	65	64	ଣ	62	61	60	59	58
Bijnor	Bijnor	Bijnor	Bijnor	Bhadohi	Behraich	Behraich	Behraich	Basti	Basti	Basti	Basti	Basti	Barabanki	Barabanki	Barabanki	Barabanki	Banda	Banda	Banda	Banda	Banda	Banda	Banda	Banda	Balramput	Balrampur						
25	210	432	218	809	659	1707	713	758	527	3263	451	550	162	60	309	512	72	125	573	573	347	188	224	779	297	482	765	1503	119	793	86	176
37.50	315.00	648.00	327.00	1213.50	988.50	2560.50	1069.50	1137.00	790.50	4894.50	676.50	825.00	243.00	90.00	463.50	768.00	108.00	187.50	859.50	859.50	520.50	282.00	336.00	1168.50	445.50	723.00	1147.50	2254.50	178.50	1189.50	147.00	264.00
25.00	210.00	432.00	218.00	809.00	659.00	1707.00	713.00	758.00	527.00	3263.00	451.00	550.00	162.00	60.00	309.00	512.00	72.00	125.00	573.00	573.00	347.00	188.00	224.00	779.00	297.00	482.00	765.00	1503.00	119.00	793.00	98.00	176.00
32.50	2/3.00	00.100	283.40	1051.70	856.70	2219.10	926.90	985.40	685.10	4241.90	586.30	715.00	210.60	78.00	401.70	665.60	93.60	162.50	491.05	491.05	297.37	161.11	291.20	1012.70	386.10	626.60	994.50	1953.90	154.70	1030.90	127.40	228.80
95.00	00'86/	1041.00	828.40	3074.20	2504.20	6486.60	2709.40	2880.40	2002.60	12399.40	1713.80	2090.00	615.60	228.00	1174.20	1945.60	273.60	475.00	1923.55	1923.55	1164.87	631.11	851.20	2960.20	1128.60	1831.60	2907.00	5711.40	452.20	3013.40	372.40	668.80
25	19/	000	190	635	586	1550	650	651	304	3151	320	542	161	57	221	363	70	60	442	356	332	108	127	497	168	346	497	1137	57	486	25	43
0	, to	3 8	22	162	73	157	8	107	98	111	123	~		ω	88	148	2	65	131	- 217	14	80	95	282	129	124	268	303	c	249	73	123
0				, 12	0	0	w	0	137	1	œ	0	0	0	0		0	0	0	0		- c) 2	0		12	0	63	62	58	0	10
15.00	120.00	102.20	130.80	485.40	395.40	1024.20	427.80	454.80	316.20	1957.80	270.60	330.00	97.20	36.00	185.40	307.20	43.20	75.00	343.80	343.80	208.20	112.80	134.40	467.40	178.20	289.20	459.00	901.80	/1.40	475.80	58.80	105.60

123	122	121	120	119	118	117	116	115	114	113	112	111	110	109	108	107	106	105	104	103	102	101	100	66	86	97	96	95	94	93	92	91
Deoria	Deoria	Chandauli	Chandauli	Bulandshahr	Budaun	Budaun	Budaun	Budaun	Bijnor	Bijnor	Bijnor	Bijnor	Bijnor	Bijnor	Bijnor	Bijnor	Bijnor	Bijnor	Bijnor													
122	657	677	640	531	359	1074	729	822	169	1021	714	758	203	1450	757	602	696	529	468	128	301	397	281	166	60	790	764	82	282	377	209	219
183.00	985.50	1015.50	960.00	796.50	538.50	1611.00	1093.50	1233.00	253.50	1531.50	1071.00	1137.00	304.50	2175.00	1135.50	903.00	1044.00	793.50	702.00	192.00	451.50	595.50	421.50	249.00	90.00	1185.00	1146.00	123.00	423.00	565.50	313.50	328.50
122.00	657.00	677.00	640.00	531.00	359.00	1074.00	729.00	822.00	169.00	1021.00	714.00	758.00	203.00	1450.00	757.00	602.00	696.00	529.00	468.00	128.00	301.00	397.00	281.00	166.00	60.00	790.00	764.00	82.00	282.00	377.00	209.00	219.00
158.60	854.10	582.22	550.40	694.69	469.67	1405.08	953.73	1075.40	221.10	1335.74	934.10	991.67	265.58	1896.99	990.36	787.58	910.56	687.70	608.40	166,40	391.30	516.10	365.30	215.80	78.00	1027.00	993.20	106.60	366.60	490.10	271.70	284.70
463.60	2496.60	2274.72	2150.40	2022.19	1367.17	4090.08	2776.23	3130.40	643.60	3888.24	2719.10	2886.67	773.08	5521.99	2882.86	2292.58	2650.56	2010.20	1778.40	486.40	1143.80	1508.60	1067.80	630.80	228.00	3002.00	2903.20	311.60	1071.60	1432.60	794.20	832.20
91	482	672	494	396	277	783	546	614	148	730	623	685	155	1281	647	560	500	419	416	84	240	229	204	154	60	495	606	82	250	370	208	117
27	154	5	140	135	82	291	182	208	21	291	91	73	48	169	108	42	196	100	52	44	61	168	77	12	0	295	158	0	32	7	1	102
4	21	0	6	0	0	0	1	0	0	0	0	0	0	0	2	0	0	10	0	0	0	0	0	0	0	0	0	0	0	0	0	0
73.20	394.20	406.20	384.00	318.60	215.40	644.40	437.40	493.20	101.40	612.60	428.40	454.80	121.80	870.00	454.20	361.20	417.60	317.40	280.80	76.80	180.60	238.20	168.60	99.60	36.00	474.00	458,40	49.20	169.20	226.20	125.40	131.40

To the

R

154	153	152	151	150	149	148	147	146	145	144	143	142	141	140	139	138	137	136	135	134	133	132	131	130	129	128	127	126	125	124
Ghaziabad	Ghaziabad	Ghaziabad	Ghaziabad	GB Nagar	GB Nagar	GB Nagar	Firozabad	Firozabad	Firozabad	Firozabad	Firozabad	Firozabad	Fatehpur	Fatehpur	Farrukhabad	Farrukhabad	Etawah	Etawah	Etawah	Etah	Etah	Etah	Deoria	Deoria	Deoria	Deoria	Deoria	Deoria	Deoria	Deoria
76	69	522	1200	88	33	119	186	95	337	443	3671	191	242	415	1018	224	107	274	252	127	79	79	873	80	110	464	343	1389	684	205
114.00	103.50	783.00	1800.00	132.00	49.50	178.50	279.00	142.50	505.50	664.50	5506.50	286.50	363.00	622.50	1527.00	336.00	160.50	411.00	378.00	190.50	118.50	118.50	1309.50	120.00	165.00	696.00	514.50	2083.50	1026.00	307.50
76.00	69.00	522.00	1200.00	88.00	33.00	119.00	186.00	95.00	337.00	443.00	3671.00	191.00	242.00	415.00	1018.00	224.00	107.00	274.00	252.00	127.00	79.00	79.00	873.00	80.00	110.00	464.00	343.00	1389.00	684.00	205.00
98.80	89.70	682.97	1560.00	115.13	43.17	155.68	159.96	81.70	289.82	380.98	3157.06	164.26	207.39	355.65	872.41	191.96	91.70	234.82	215.96	165.10	102.70	102.70	1134,90	104.00	143.00	603.20	445.90	1805.70	889.20	266.50
288.80	262.20	1987.97	4560.00	335.13	125.67	453.18	624.96	319.20	1132.32	1488.48	12334.56	641.76	812.39	1393.15	3417.41	751.96	359.20	919.82	845.96	482.60	300.20	300.20	3317.40	304.00	418.00	1763.20	1303.40	5278.20	2599.20	779.00
76	69	455	1192	68	19	82	153	75	155	236	2585	41	101	301	853	163	48	183	171	116	28	64	796	66	20	403	24	1182	530	186
0	0	67	5	20	14	35	24	20	181	181	1083	44	141	113	159	61	59	91	81	∞	51	11	77	13	68	61	281	148	128	16
0	0	0	3	0	0	2	9	0	-	26	ι ω	106	0	, , , , , , , , , , , , , , , , , , ,	6			0	0	ω	0	4	0	·	. 22	0	38	59	26	3
45,60	41.40	313.20	720.00	52.80	19.80	71.40	111.60	57.00	202.20	265.80	2202.60	114.60	145.20	249.00	610.80	134.40	64.20	164,40	151.20	76.20	47.40	47.40	523.80	48.00	66.00	278.40	205.80	833.40	410,40	123.00

C	
<u>ک</u>	

Σ.

184	183	182	181	180	179	178	177	176	175	174	173	172	171	170	169	168	167	166	165	164	163	162	161	160	159	158	157	156	155
Hardoi	Hardoi	Hardoi	Hardoi	Hardoi	Hardoi	Hardoi	Hardoi	Hardoi	Hardoi	Hapur	Hapur	Hapur	Hamirpur	Hamirpur	Hamirpur	Gorakhpur					L		Gonda	Gonda	Gonda	Gonda	Ghaziabad	Ghaziabad	Ghaziabad
232	116	229	231	136	477	162	164	59	213	424	1298	56	1528	388	188	709	1192	300	387	107	5657	874	250	203	57	107	165	479	246
348.00	174.00	343.50	346.50	204.00	715.50	243.00	246.00	88.50	319.50	636.00	1947.00	84.00	2292.00	582.00	282.00	1063.50	1788.00	450.00	580.50	160.50	8485.50	1311.00	375.00	304.50	85.50	160.50	247.50	718.50	369.00
232.00	116.00	229.00	231.00	136.00	477.00	162.00	164.00	59.00	213.00	424.00	1298.00	56.00	1528.00	388.00	188.00	709.00	1192.00	300.00	387.00	107.00	5657.00	874.00	250.00	203.00	57.00	107.00	165.00	479.00	246.00
198.81	99.41	196.25	197.95	116.55	408.78	138.83	140.54	50.56	182.54	554.75	1698.28	73.27	1986.40	504.40	244.40	921.70	1549.60	390.00	503.10	139.10	7354.10	1136.20	325.00	263.90	74.10	139.10	214.50	622.70	319.80
778.81	389.41	768.75	775.45	456.55	1601.28	543.83	550.54	198.06	715.04	1614.75	4943.28	213.27	5806.40	1474.40	714.40	2694.20	4529.60	1140.00	1470.60	406.60	21496.60	3321.20	950.00	771.40	216.60	406.60	627.00	1820.20	934.80
217	111	121	202	66	262	133	73	35	181	262	653	10	1261	184	101	604	954	216	370	58	3961	618	250	202	53	102	155	333	244
15	5	108	29	70	211	28	91	24	32	162	645	46	262	204	87	105	223	71	17	37	1637	256	0	1 1	4	5	10	146	<u> </u>
0	0	0	0	0	4	1	0	0	0	0	0	0	5	0	0	0	15	13	0	12	59	0	0	0	0	0	0	0	1
139.20	69.60	137.40	138.60	81.60	286.20	97.20	98.40	35.40	127.80	254.40	778.80	33.60	916.80	232.80	112.80	425.40	715.20	180.00	232.20	64.20	3394.20	524.40	150.00	121.80	34.20	64.20	99.00	287.40	147.60

Minute	214	213	212	211	210	209	208	207	206	205	204	203	202	201	200	199	198	197	196	195	194	193	192	191	190	189	188	187	186	185
Minutes of the 43 CSMC/25.02.2019	Kanpur Dehat	Kannauj	Kannauj	Kannauj	Kannauj	Jhansi	Jhansi	Jhansi	Jhansi	Jhansi	Jhansi	Jhansi	Jhansi	Jhansi	Jhansi	Jaunpur	Hathras	Hathras	Hathras	Hathras										
.02.2019	261	397	57	140	607	179	770	731	974	235	729	625	550	111	38	520	19	148	06	245	466	152	86	285	102	277	36	578	44	23
	391.50	595.50	85.50	210.00	910.50	268.50	1155.00	1096.50	1461.00	352.50	1093.50	937.50	825.00	166.50	57.00	780.00	28.50	222.00	135.00	367.50	699.00	228.00	147.00	427.50	153.00	415.50	54.00	867.00	66.00	34.50
	261.00	397.00	57.00	140.00	607.00	179.00	770.00	731.00	974.00	235.00	729.00	625.00	550.00	111.00	38.00	520.00	19.00	148.00	90.00	245.00	466.00	152.00	98.00	285.00	102.00	277.00	36.00	578.00	44.00	23.00
	223.67	340.22	48.85	119.98	520.19	153.40	659.87	626.45	834.70	307.47	953.81	817.74	719.61	145.23	49.72	680.36	24.86	193.64	117.75	210.70	400.76	130.72	84.28	245.10	87.72	238.22	46.80	751.40	57.20	29.90
	876.17	1332.72	191.35	469.98	2037.69	600.90	2584.87	2453.95	3269.70	894.97	2776.31	2380.24	2094.61	422.73	144.72	1980.36	72.36	563.64	342.75	823.20	1565.76	510.72	329.28	957.60	342.72	930.72	136.80	2196.40	167.20	87.40
	147	247	57	93	516	159	617	614	718	178	545	389	72	86	37	321	13	114	58	204	309	132	71	214	79	238	33	464	25	14
	114	150	0	47	91	20	153	117	256	57	178	236	478	21	1	199	6	34	31	41	157	20	27	71	23	39	ω	111	19	6
	0	0	0	0	0	0	0	0	¢	0	6	0	0	4	•	0	•	0		¢	0	0	0	0	0	0	0	ω	0	0
	156.60	238.20	34.20	84.00	364.20	107.40	462.00	438.60	584.40	141.00	437.40	375.00	330.00	66.60	22.80	312.00	11.40	88.80	54.00	147.00	279.60	91.20	58.80	171.00	61.20	166.20	21.60	346.80	26.40	13.80

240	239	238	237	236	235	234	233	232	231	230	229	228	227	226	225	224	223	222	221	220	219	218	217	216	215
Lalitpur	Lakhimpur Kheri	Lakhimpur Kheri	Lakhimpur Kheri	Lakhimpur Kheri	Kushinagar	Kushinagar	Kushinagar	Kushinagar	Kushinagar	Kushinagar	Kaushambi	Kasganj	Kasganj	Kasganj	Kasganj	Kasganj	Kasganj	Kasganj	Kanpur Nagar	Kanpur Nagar	Kanpur Nagar	Kanpur Nagar	Kanpur Dehat	Kanpur Dehat	Kanpur Dehat
569	172	284	211	192	636	544	408	120	177	307	453	276	67	101	45	107	239	77	1575	242	41	135	99	156	459
853.50	258.00	426.00	316.50	288.00	954.00	816.00	612.00	180.00	265.50	460.50	679.50	414.00	100.50	151.50	67.50	160.50	358.50	115.50	2362.50	363.00	61.50	202.50	148.50	234.00	688.50
569.00	172.00	284.00	211.00	192.00	636.00	544.00	408.00	120.00	177.00	307.00	453.00	276.00	67.00	101.00	45.00	107.00	239.00	77.00	1575.00	242.00	41.00	135.00	99.00	156.00	459.00
487.62	147.40	243.37	180.82	164.53	826.80	707.20	530.40	156.00	230.10	399.10	388.21	358.80	87.10	131.30	58,50	139.10	310.70	100.10	1349.74	207.39	35.14	115.69	84.84	133.69	393.35
1910.12	577.40	953.37	708.32	644.53	2416.80	2067.20	1550.40	456.00	672.60	1166.60	1520.71	1048.80	254.60	383.80	171.00	406.60	908.20	292.60	5287.24	812.39	137.64	453.19	332.34	523.69	1540.85
426	118	238	191	151	504	513	408	114	176	296	159	197	47	64	23	69	239	77	1157	97	41	85	55	113	382
132	51	42	20	37	125	25	0	6		11	288	79	20	37	16	33	0	0	348	145	0	50	44	43	76
11	ω	4	0	4	7	6	0	0	0	0	6	0	0	•	6	л	•	•	70	0	0	0	0	0	ĥ
341.40	103.20	170.40	126.60	115.20	381.60	326.40	244.80	72.00	106.20	184.20	271.80	165.60	40.20	60.60	27.00	64.20	143.40	46.20	945.00	145.20	24.60	81.00	59.40	93.60	275.40

Z

269	268	267	266	265	264	263	262	261	260	259	258	257	256	255	254	253	252	251	250	249	248	247	246	245	244	243	242	241
Mathura	Mainpuri	Mahoba	Mahoba	Mahoba	Mahoba	Mahoba	Lucknow	Lucknow	Lucknow	Lucknow	Lalitpur	Lalitpur	Lalitpur															
2102	174	101	190	342	75	124	107	1715	93	61	91	64	319	216	655	113	319	366	169	416	982	273	187	53	67	6879	907	943
3153.00	261.00	151.50	285.00	513.00	112.50	186.00	160.50	2572.50	139.50	91.50	136.50	96.00	478.50	324.00	982.50	169.50	478.50	549.00	253.50	624.00	1473.00	409.50	280.50	79.50	100.50	10318.50	1360.50	1414.50
2102.00	174.00	101.00	190.00	342.00	75.00	124.00	107.00	1715.00	93.00	61.00	91.00	64.00	319.00	216.00	655.00	113.00	319.00	366.00	169.00	416.00	982.00	273.00	187.00	53.00	67.00	6879.00	907.00	943.00
2732.60	226.20	131.30	247.00	444.60	97.50	161.20	139.10	1474.90	79.98	52.46	78.26	55.04	274.34	185.76	563.30	97.18	414.70	475.80	219.70	540.80	1276.60	233.96	160.26	45.42	57.42	5895.16	777.28	808.13
7987.60	661.20	383.80	722.00	1299.60	285.00	471.20	406.60	5762.40	312.48	204.96	305.76	215.04	1071.84	725.76	2200.80	379.68	1212.20	1390.80	642.20	1580.80	3731.60	916.46	627.76	177.92	224.92	23092.66	3044.78	3165.63
1697	129	86	190	291	73	106	94	1640	92	59	72	52	292	204	626	86	258	228	129	347	549	158	138	40	57	5952	756	664
405	45	15	0	51	2	18	13	73	1	2	19	12	27	12	29	15	60	122	40	69	235	115	49	13	10	919	122	266
0	0	•	0	0	0	0	0	2	0	0	0	0	0	0	0	0	1	16	0	0	198	0	0	0	0	00	29	13
1261.20	104.40	60.60	114.00	205.20	45.00	74.40	64.20	1029.00	55.80	36.60	54,60	38.40	191.40	129.60	393.00	67.80	191.40	219.60	101.40	249.60	589.20	163.80	112.20	31.80	40.20	4127.40	544.20	565.80

.

ζ

J.

_
C
$\overset{\sim}{\sim}$

.

297	296	295	294	293	292	291	290	289	288	287	286	285	284	283	282	281	280	279	278	277	276	275	274	273	272	271	270
Pillibhit	Muzzafarnagar	Moradabad	Moradabad	Mirzapur	Mirzapur	Meerut	Meerut	Meerut	Meerut	Meerut	Meerut	Meerut	Мац	Mau	Mau	Mau	Mathura	Mathura									
1809	170	156	183	1030	202	241	135	239	154	310	1100	368	483	6848	105	466	601	103	413	417	2083	54	162	474	977	279	32
2713.50	255.00	234.00	274.50	1545.00	303.00	361.50	202.50	358.50	231.00	465.00	1650.00	552.00	724.50	10272.00	157.50	699.00	901.50	154.50	619.50	625.50	3124.50	81.00	243.00	711.00	1465.50	418.50	48.00
1809.00	170.00	156.00	183.00	1030.00	202.00	241.00	135.00	239.00	154.00	310.00	1100.00	368.00	483.00	6848.00	105.00	466.00	601.00	103.00	413.00	417.00	2083.00	54.00	162.00	474.00	977.00	279.00	32.00
2362.00	222.41	204.09	239.41	1347.52	264.27	315.29	176.62	312.68	201.47	405.56	1430.00	478.40	627.90	8902.40	137.38	609.71	786.27	134.76	540.36	545.59	2725.13	46,44	139.32	407.64	840.22	362.70	41.60
6884.50	647.41	594.09	696.91	3922.52	769.27	917.79	514.12	910.18	586.47	1180.56	4180.00	1398.40	1835.40	26022.40	399.88	1774.71	2288.77	392.26	1572.86	1588.09	7932.63	181.44	544.32	1592.64	3282.72	1060.20	121.60
1710	123	141	182	937	178	195	132	190	116	209	619	252	432	5756	81	453	589	66	354	417	1320	42	118	298	826	243	27
80	47	15	1	91	24	46	3	49	38	66	153	116	29	1032	24	13	12	4	59	0	759	12	43	151	151	36	φ
19	0	0	0	2	0	0	0	0	0	2	328	0	22	60	0	0	0	0	0	0	4	0	1-1	25	0	0	0
1085.40	102.00	93.60	109.80	618.00	121.20	144.60	81.00	143.40	92.40	186.00	660.00	220.80	289.80	4108.80	63.00	279.60	360.60	61.80	247.80	250.20	1249.80	32.40	97.20	284.40	586.20	167.40	19.20

326	325	324	323	322	321	320	319	318	317	316	315	314	313	312	311	310	309	308	307	306	305	304	303	302	301	300	299	298
Sambhal	Sambhal	Saharanpur	Saharanpur	Saharanpur	Saharanpur	Saharanpur	Saharanpur	Saharanpur	Saharanpur	Saharanpur	Saharanpur	Saharanpur	Rampur	Rampur	Rampur	Rampur	Rampur	Rampur	Raebareli	Raebareli	Raebareli	Raebareli	Raebareli	Pratapgarh	Pratapgarh	Pratapgarh	Pillibhit	Pillibhit
289	125	257	327	4710	503	223	392	302	435	130	119	116	859	2210	713	1266	782	629	68	394	220	540	140	108	234	368	416	230
433.50	187.50	385.50	490.50	7065.00	754.50	334.50	588.00	453.00	652.50	195.00	178.50	174.00	1288.50	3315.00	1069.50	1899.00	1173.00	943.50	133.50	591.00	330.00	810.00	210.00	162.00	351.00	552.00	624.00	345.00
289.00	125.00	257.00	327.00	4710.00	503.00	223.00	392.00	302.00	435.00	130.00	119.00	116.00	859.00	2210.00	713.00	1266.00	782.00	629.00	89.00	394.00	220.00	540.00	140.00	108.00	234.00	368.00	416.00	230.00
375.70	162.50	336.23	427.80	6161.95	658.06	291.74	512.84	395.10	569.09	170.08	155.68	151.76	1116.70	2873.00	926.90	1645.80	1016.60	817.70	76.27	337.65	188.54	462.77	119.98	92.55	200.53	315.37	544.29	299.00
1098.20	475.00	978.73	1245.30	17936.95	1915.56	849.24	1492.84	1150.10	1656.59	495.08	453.18	441.76	3264.20	8398.00	2709.40	4810.80	2971.60	2390.20	298.77	1322.65	738.54	1812.77	469.98	362.55	785.53	1235.37	1584.29	874.00
166	86	205	271	4268	330	220	276	209	433	98	100	114	467	1354	460	750	348	268	79	320	86	178	128	98	123	335	383	230
37	38	52	56	440	173	ω	116	93	2	32	19	2	194	653	219	342	236	229	10	74	78	362	12	22	89	33	31	0
98	1	0	0	2	0	0	0	0	0	0	0	0	198	203	34	174	198	132	0	0	44	•	0	• •	22	0	2	0
173.40	75.00	154.20	196.20	2826.00	301.80	133.80	235.20	181.20	261.00	78.00	71.40	69.60	515.40	1326.00	427.80	759.60	469.20	377.40	53.40	236.40	132.00	324.00	84.00	64.80	140,40	220.80	249.60	138.00
	Sambhal 289 433.50 289.00 375.70 1098.20 166 37 86	Sambhal 125 187.50 125.00 162.50 475.00 86 38 1 Sambhal 289 433.50 289.00 375.70 1098.20 166 37 86	Saharanpur 257 385.50 257.00 336.23 978.73 205 52 0 Sambhal 125 187.50 125.00 162.50 475.00 86 38 1 Sambhal 289 433.50 289.00 375.70 1098.20 166 37 86	Saharanpur327490.50327.00427.801245.30271560Saharanpur257385.50257.00336.23978.73205520Sambhal125187.50125.00162.50475.0086381Sambhal289433.50289.00375.701098.201663786	Saharanpur47107065.004710.006161.9517936.9542684402Saharanpur327490.50327.00427.801245.30271560Saharanpur257385.50257.00336.23978.73205520Sambhal125187.50125.00162.50475.0086381Sambhal289433.50289.00375.701098.201663786	Saharanpur503754.50503.00658.061915.563301730Saharanpur47107065.004710.006161.9517936.95426844023Saharanpur327490.50327.00427.801245.30271560Saharanpur257385.50257.00336.23978.73205520Sambhal125187.50125.00162.50475.0086381Sambhal289433.50289.00375.701098.201663786	Saharanpur223334.50223.00291.74849.2422030Saharanpur503754.50503.00658.061915.563301730Saharanpur47107065.004710.006161.9517936.9542684402Saharanpur327490.50327.00427.801245.30271560Saharanpur257385.50257.00336.23978.73205520Sambhal125187.50125.00162.50475.0086381Sambhal289433.50289.00375.701098.201663786	Saharanpur392588.00392.00512.841492.842761160Saharanpur223334.50223.00291.74849.2422030Saharanpur503754.50503.00658.061915.563301730Saharanpur47107065.004710.006161.9517936.9542684402Saharanpur327490.50327.00427.801245.30271560Saharanpur257385.50257.00336.23978.73205520Sambhal125187.50125.00162.50475.0086381Sambhal289433.50289.00375.701098.201663786	Saharanpur302453.00302.00392.00395.101150.10209930Saharanpur392588.00392.00512.841492.842761160Saharanpur223334.50223.00291.74849.2422030Saharanpur503754.50503.00658.061915.563301730Saharanpur47107065.004710.006161.9517936.9542684402Saharanpur327490.50327.00427.801245.30271560Saharanpur257385.50257.00336.23978.73205520Sambhal125187.50125.00162.50475.0086381Sambhal289433.50289.00375.701098.201663786	Saharanpur435652.50435.00569.091656.5943320Saharanpur302453.00302.00395.101150.10209930Saharanpur392588.00392.00512.841492.842761160Saharanpur223334.50223.00291.74849.2422030Saharanpur503754.50503.00658.061915.56330.1730Saharanpur47107065.004710.006161.9517936.9542684402Saharanpur327490.50327.00427.801245.30271560Saharanpur257385.50257.00336.23978.73205520Sambhal125187.50125.00162.50475.0086381Sambhal289433.50289.00375.701098.201663786	Saharanpur130195.00130.00170.08495.0898320Saharanpur435652.50435.00569.091656.5943320Saharanpur302453.00302.00395.101150.10209930Saharanpur392588.00392.00512.841492.842761160Saharanpur223334.50223.00291.74849.2422030Saharanpur503754.50503.00658.061915.563301730Saharanpur327490.50327.006161.9517936.9542684402Saharanpur327490.50327.006161.951245.30271560Saharanpur257385.50257.00336.23978.73205520Sambhal125187.50125.00162.50475.0086381Sambhal289433.50289.00375.701098.201663786	Saharanpur 119 178.50 119.00 155.68 453.18 100 19 0 Saharanpur 130 195.00 130.00 170.08 495.08 98 32 0 Saharanpur 435 652.50 435.00 569.09 1666.59 433 2 0 1 Saharanpur 302 453.00 302.00 395.10 1150.10 209 93 0 1 Saharanpur 392 588.00 392.00 512.84 1492.84 276 116 0 1 0 1 0 1 0 1 0 1 0 1 0	Saharanpur116174.00116.00151.76441.7611420Saharanpur119178.50119.00155.68453.18100190Saharanpur130195.00130.00170.08495.0898320Saharanpur302652.50435.00302.00395.101150.10209930Saharanpur302453.00302.00302.00395.101150.10209930Saharanpur302588.00392.00512.841492.842761160Saharanpur503754.50503.00658.061915.563301730Saharanpur527490.50327.00427.801915.563301730Saharanpur327490.50327.00427.801245.30271560Saharanpur327385.50257.00336.23978.73205520Saharanpur289187.50125.00162.50475.0086381Saharanpur515385.50257.00336.23978.73205520Saharanpur32187.50125.00162.50475.0086381Saharanpur32187.50125.00162.50475.0086381Saharanpur32187.50125.00162.50475.0086381Saha	Rampur8591288.50859.001116.703264.20467194198Saharanpur116174.00116.00151.76441.7611420Saharanpur119178.50119.00155.68453.18100190Saharanpur130195.00130.00170.08495.0898320Saharanpur302652.50435.00569.091656.5943320Saharanpur302453.00302.00512.841190.10209930Saharanpur392588.00392.00512.841492.842761160Saharanpur223334.50223.00291.74849.2422030Saharanpur503754.50503.00658.061915.56330.1730Saharanpur327490.50327.00427.801915.56330.1730Saharanpur327385.50257.00356.23978.73205520Saharanpur325187.50125.00425.002715602Saharanpur32198.50257.00362.3978.73205520Saharanpur327385.50257.00356.23978.73205520Saharanpur325187.50125.00162.50475.0086381Saharanpur326187	Rampur22103315.002210.002873.008398.001354653203Rampur8591288.50859.001116.703264.20467194198Saharanpur116174.00116.00151.76441.7611420Saharanpur119178.50119.00155.68453.18100190Saharanpur130195.00130.00170.08495.0898320Saharanpur302453.00302.00395.101150.10209930Saharanpur392588.00392.00395.101150.10209930Saharanpur392588.00392.00512.841492.842761160Saharanpur327754.50503.00223.00291.74849.2422030Saharanpur327490.50327.00658.061915.56330.01730Saharanpur327490.50327.00658.0517936.9542684402Saharanpur327490.50327.00658.051245.30271560Saharanpur327490.50327.00658.051915.56330.01730Saharanpur327490.50327.00658.051915.56330.01730Saharanpur327490.50327.00658.051245.30271560<	Rampur713 1069.50 713.00 926.90 2709.40 460 219 34 Rampur 2210 3315.00 2210.00 2873.00 8398.00 11354 653 203 Rampur 859 1288.50 859.00 1116.70 3264.20 467 194 198 Rampur 116 174.00 116.00 116.70 3264.20 447.7 194 198 Saharanpur 119 178.50 119.00 151.76 441.76 114 2 0 Saharanpur 130 195.00 130.00 170.08 495.08 98 32 0 Saharanpur 302 652.50 435.00 560.09 1166.59 433 2 0 Saharanpur 392 652.50 435.00 392.00 395.10 1150.10 209 93 0 Saharanpur 392 503 754.50 223.00 512.84 1492.84 276 116 0 Saharanpur 503 754.50 223.00 512.84 1492.84 276 116 0 Saharanpur 327 490.50 327.00 638.06 1915.56 330.0 173.00 0 Saharanpur 327 394.50 227.00 512.84 1492.84 276 116 0 Saharanpur 327 490.50 327.00 638.06 1915.56 330.0 173.00 0 Saharanpur 327 38	Rampur12661899.001266.001645.804810.80750342174Rampur7131069.50713.00926.902709.4046021934Rampur22103315.002210.002873.008398.001354653203Rampur8591288.50859.001116.703264.20467194198Saharanpur116174.00116.00151.76441.7611420Saharanpur130195.00130.00151.76441.7611420Saharanpur302652.50435.00569.091156.5943320Saharanpur302453.00302.00302.00395.101150.10209930Saharanpur302503754.50223.00512.841492.842761160Saharanpur503754.50503.00658.001215.56330.01730Saharanpur327490.50327.00658.061915.56330.01730Saharanpur327334.50223.00291.74849.2422030Saharanpur503754.50503.00658.061915.56330.01730Saharanpur327490.50327.00457.901245.30271560Saharanpur325137.50125.00475.00658.051245.30271<	Rampur 782 1173.00 782.00 1016.60 2971.60 348 236 198 Rampur 1266 1899.00 1266.00 1645.80 4810.80 750 342 174 Rampur 2210 3315.00 2210.00 2873.00 8398.00 1354 653 203 Rampur 859 1288.50 859.00 1116.70 3264.20 460 219 34 Rampur 116 174.00 116.00 111.670 3264.20 467 194 198 Saharanpur 119 178.50 119.00 115.76 441.76 114 2 0 Saharanpur 130 195.00 119.00 115.76 441.76 114 2 0 Saharanpur 302 455.00 135.00 455.90 445.18 100 19 0 Saharanpur 392 585.00 392.00 569.09 1656.59 433 2 0 Saharanpur 392 588.00 392.00 392.10 1155.16 495.48 32 0 Saharanpur 503 754.50 503.00 559.09 1155.16 495.48 220 3 0 Saharanpur 523 327.00 392.00 512.84 1492.84 276 116 0 Saharanpur 527 334.50 223.00 512.84 1492.84 276 116 0 Saharanpur 327 490.50 327.0	Rampur 6.29 943.50 629.00 817.70 2390.20 268 229 132 Rampur 782 1173.00 782.00 1016.60 2971.60 348 236 198 Rampur 1266 1899.00 1266.00 1045.80 2971.60 348 236 198 Rampur 2210 2315.00 2210.00 2873.00 8398.00 440.00 219 34 Rampur 2210 2315.00 2210.00 2873.00 8398.00 1354 653 203 Saharanpur 116 174.00 116.00 1116.70 3264.20 467 194 198 Saharanpur 119 178.50 119.00 151.76 441.76 114 2 0 Saharanpur 302 652.50 435.00 569.09 1656.59 433.3 2 0 Saharanpur 392 588.00 392.00 395.10 1150.10 209 93 0 Saharanpur 302 754.50 503.00 509.09 1656.59 433.3 2 0 Saharanpur 503 754.50 503.00 509.09 1155.66 439.24 2200 3 0 Saharanpur 503 754.50 503.00 509.09 1156.50 330.0 116 0 Saharanpur 503 754.50 503.00 4710.00 638.06 1915.56 330.0 173 0 Saharanpur 3	Racbareli 89 133.50 80.00 76.27 298.77 79 10 0 Rampur 629 943.50 62300 817.70 2390.20 2877 79 10 0 Rampur 782 1173.00 782.00 1016.60 2971.60 2390.20 248 236 229 132 Rampur 713 1069.00 713.00 782.00 116.60 2971.60 2398.20 348 236 342 174 Rampur 713 1069.50 713.00 2210.00 2271.60 3398.00 135.4 653 203 Rampur 116 174.00 116.00 151.76 441.76 114 2 0 Saharanpur 139 932 652.50 435.00 392.00 155.68 453.18 100 19 0 Saharanpur 392 652.50 433.00 392.00	Raebareli 394 591.00 394.00 337.65 132.65 320 74 0 Rampur 89 133.50 80.00 76.27 298.77 79 10 0 Rampur 629 943.50 629.00 817.70 2390.20 208.77 79 10 0 Rampur 782 1173.00 782.00 1016.60 2971.60 2390.20 268 229 132 Rampur 713 1069.50 713.00 782.00 114.60 2971.60 348 236 198 Rampur 713 1069.50 713.00 2210.00 2873.00 8398.00 1354 653 203 Rampur 116 174.00 116.00 151.76 441.76 114 2 0 Saharanpur 139 195.00 130.00 155.68 453.18 100 19 0 Saharanp	Rachareli 220 330.00 220.00 188.54 778.54 98 78 44 Rachareli 394 591.00 394.00 376.27 239.77 79 10 0 Rachareli 89 113.50 629.00 76.27 298.77 79 10 0 Rampur 622 943.50 629.00 817.70 2390.20 266 229 132 Rampur 713 1069.50 713.00 926.90 2709.40 348 226 198 Rampur 713 1069.50 713.00 926.90 2709.40 460 219 34 Rampur 116 174.00 116.00 187.50 8398.00 1334 653 203 Saharanpur 130 178.50 859.00 111.670 342.174 2 0 Saharanpur 130 178.50 859.00 1116.00 151.76 441.76 114 2 0 Saharan	Racbareli 540 8100 540.00 42.77 1812.71 178 362 0 Racbareli 220 390.00 220.00 188.54 1738.51 928 78 44 Racbareli 394 591.00 394.00 337.65 1322.65 320 78 44 Racbareli 89 133.50 890.00 76.27 298.77 299.72 298.77 79 10 0 Rampur 782 1173.00 782.00 1016.60 2971.60 348 236 198 Rampur 713 1069.50 713.00 926.90 2709.40 460 219 34 Rampur 116 174.00 1286.50 899.00 116.70 3264.20 134 343 Saharanpur 130 178.50 1190.00 151.76 441.76 144 2 0 145.31 Saharanpur 130 178.50 1190.00 151.76 441.76 144	Rashareli 140 2100 1400 1198 469.98 128 12 0 Rashareli 540 81000 54000 25000 28000 462.77 181.27 10.2 0 Rashareli 220 330.00 250.00 188.54 738.54 98 78 44 0 Rashareli 89 133.50 89.00 76.27 298.77 79 10 0 Rampur 782 1173.00 782.00 1016.60 2971.60 348 232 174 0 Rampur 712.01 1315.00 2210.00 782.00 1016.60 2971.60 348 232 174 Rampur 116 174.00 116.00 151.76 441.76 114 2 0 Rampur 130 198.50 173.00 116.00 151.76 441.76 114 2 0 323 203 Rampur 130 178.50 130.00	Preupgach 103 162.00 106.00 92.55 362.55 86 22 0 Racbareli 210.00 140.00 140.00 140.00 140.00 140.78 1842.71 178 362.5 86 22 0 Racbareli 230 30.00 220.00 442.71 1812.71 178 362 0 Racbareli 394 591.00 394.00 357.65 1322.65 320.74 0 0 Rampur 782 1173.00 782.00 1016.60 2971.60 348 229 132 Rampur 713.01 10695.00 713.00 236.00 2971.60 348 322 198 34 Rampur 113 10695.00 713.00 2873.00 8398.00 1354 653 223 233 Rampur 113 10695.00 1116.00 141.76 144.76 114 2 0 144 198 233 233 233 2	Praneggath 234 351.00 234.00 200.55 785.55 1.23 89 22 Racbarch 140 210.00 140.00 192.85 362.56 362.55 362.56 <t< td=""><td></td><td>Pillibit: 416 62,400 41,600 54,20 54,20 53,20 33,20 22 0 Rachareli 140 210,00 140,00 119,98 469,98 12,8 6 2,2 0 1 Rachareli 540 810,00 220,00 138,54 132,26 32,0 7,4 0 Rachareli 6,29 13,3,00 220,00 140,60 145,80 480,90 132,6 32,00 132,6 Rachareli 6,29 13,3,00 220,00 146,60 219,00 34,8 229 132,2 Rampur 71,3 10,09,50 12,86,0 151,60</td></t<>		Pillibit: 416 62,400 41,600 54,20 54,20 53,20 33,20 22 0 Rachareli 140 210,00 140,00 119,98 469,98 12,8 6 2,2 0 1 Rachareli 540 810,00 220,00 138,54 132,26 32,0 7,4 0 Rachareli 6,29 13,3,00 220,00 140,60 145,80 480,90 132,6 32,00 132,6 Rachareli 6,29 13,3,00 220,00 146,60 219,00 34,8 229 132,2 Rampur 71,3 10,09,50 12,86,0 151,60

<u>`</u>{

Minutes of the 43 CSMC/25.02.2019

353	352	351	350	349	348	347	346	345	344	343	342	341	340	339	338	337	336	335	334	333	332	331	330	329	328	327
Sultanpur	Sitapur	Sitapur	Sitapur	Sitapur	Sitapur	Siddharth Nagar	Shrawasti	Shrawasti	Shamli	Shamli	Shamli	Shamli	Shamli	Shamli	Shamli	Shamli	Shamli	Shamli	Shahjahanpur	Shahjahanpur	Sant Kabir Nagar	Sant Kabir Nagar				
263	604	901	263	155	495	902	109	29	210	362	994	115	572	129	291	900	551	233	247	111	162	265	404	229	234	1656
394.50	906.00	1351.50	394.50	232.50	742.50	1353.00	163.50	43.50	315.00	543.00	1491.00	172.50	858.00	193.50	436.50	1350.00	826.50	349.50	370.50	166.50	243.00	397.50	606.00	343.50	351.00	2484.00
263.00	604.00	901.00	263.00	155.00	495.00	902.00	109.00	29.00	210.00	362.00	994.00	115.00	572.00	129.00	291.00	900.00	551.00	233.00	247.00	111.00	162.00	265.00	404.00	229.00	234.00	1656.00
225.39	517.62	772.14	225.39	132.83	424,21	1172.60	141.70	37.70	273.00	470.60	1292.20	149.50	748.33	168.77	380.70	1177.44	720.85	304.82	323.14	145.22	211.93	346.69	525.20	297.70	304.20	2152.80
882.89	2027.62	3024.64	882.89	520.33	1661.71	3427.60	414.20	110.20	798.00	1375.60	3777.20	437.00	2178.33	491.27	1108.20	3427.44	2098.35	887.32	940.64	422.72	616.93	1009.19	1535.20	870.20	889.20	6292.80
216	453	000	167	144	468	759	102	15	116	234	843	72	565	120	286	759	544	215	212	94	157	224	221	176	172	1223
47	151	231	96	11	27	81	7	10	72	128	130	35	7	6	5	141	7	18	35	17	5	41	126	52	54	383
0	0	10	0	0	0	62	0	4	22	0	21	8	0	0	0	0	0	0	0	0	0	0	57	ì	00	50
157.80	362.40	540.60	157.80	93.00	297.00	541.20	65.40	17.40	126.00	217.20	596.40	69.00	343.20	77.40	174.60	540.00	330.60	139,80	148.20	66.60	97.20	159.00	242.40	137.40	140.40	993.60

Joy

,

465.00 255267.00 170178.00 310.00 265.66 **199207.11** 624652.11 1040.66 214 131739 35241 96 3198 Ģ 186.00 **1,02,106.80**

15

354 Sultanpur

310 170,178

6	
\mathcal{A}	

c 715		Proposed	Central Share	State Share	Beneficiary	Total	General	ŝ	ÇT	1 st installment of Central
0.140	Distict	\mathbf{DUs}	(1.5L)	(Upto 1 Lakh)	Share	Cost	(OBC)	ů Č	0 I	Assistance 40%)
1	Aligarh	63	94.50	60.72	0.00	155.22	41	22	0	37,80
2	Aligarh	519	778.50	415.37	00.0	1193.87	482	37	0	311.40
3	Aligarh	41	61.50	39.51	0.00	101.01	24	16	1	24.60
4	Aligarh	10	15.00	9.64	0.00	24.64	8	2	0	6.00
5	Aligarh	37	55.50	35.66	0.00	91.16	32	ۍ	0	22.20
9	Aligarh	188	282.00	164.49	0.00	446.49	149	39	0	112.80
L	Aligarh	456	684.00	357.49	0.00	1041.49	281	149	26	273.60
8	Aligarh	291	436.50	241.40	0.00	677.90	14	277	0	174.60
6	Aligarh	202	303.00	194.68	0.00	497.68	149	48	5	121.20
10	Azamgarh	70	105.00	61.92	0.00	166.92	65	5	0	42.00
11	Basti	54	81.00	52.04	0.00	133.04	39	15	0	32.40
12	Ballia	61	91.50	58.79	0.00	150.29	36	19	6	36.60
13	Ballia	14	21.00	13.49	0.00	34.49	11	2	1	8.40
14	Ballia	69	103.50	66.50	0.00	170.00	42	27	0	41.40
15	Ballia	66	99.00	63.61	0.00	162.61	66	0	0	39.60
16	Ballia	47	70.50	45.30	0.00	115.80	26	18	s.	28.20
17	Ballia	334	501.00	288.39	0.00	789.39	131	167	36	200.40
18	Ballia	27	40.50	26.02	0.00	66.52	27	0	0	16.20
19	Budaun	218	327.00	176.48	0.00	503.48	193	25	0	130.80
20	Deoria	171	256.50	154.20	0.00	410.70	161	10	0	102.60
21	Dentia	44	66.00	42.41	0.00	108 41	35	4	?	26.40

Annexure XVIII-B:Salient details of 60 BLC (E) projects submitted by the State of Uttar Pradesh

Rs. in lakhs

 8	47	46	5	4	43	42	41	4	39	38	37	36	35	34	33	32	31	30	29	28	27	26	25	24	23	12
Sitapur	Sitapur	Sitapur	Shrawasti	SantKabir Nagar	Raebareilly	Pillibhit	Pillibhit	Pillibhit	Mirzapur	Mirzapur	Mirzapur	Lucknow	Kasganj	Kasganj	Kasganj	Kasganj	Kasganj	Kasganj	Hardoi	Hardoi	Gorakhpur	Gonda	Gonda	Gonda	GB Nagar	Farrukhabad
202	127	88	34	11	. 87	475	243	46	162	320	254	43	83	167	13	114	68	22	33	52	112	78	49	71	32	18
303.00	190.50	120.00	51.00	16.50	130.50	712.50	364.50	69.00	243.00	480.00	381.00	64.50	124.50	250.50	19.50	171.00	133.50	33.00	49.50	78.00	168.00	117.00	73.50	106.50	48.00	27.00
149.16	127.00	80.00	32.77	10.60	87.00	425.49	234.19	44.33	156.13	274.39	208.39	26.07	79.99	152.51	12.53	109.87	85.77	21.20	33.00	52.00	107.94	75.17	47.22	68.43	30,84	18.00
3.30	4.28	2.69	0.00	0.00	2.93	0.00	0.00	0.00	0.00	0.00	0.00	0.57	0.00	0.00	0.00	0.00	0.00	0.00	1.11	1.75	0.00	0.00	0.00	0.00	0.00	0.61
455,46	321.78	202.69	83.77	27.10	220.43	1137.99	598.69	113.33	399.13	754.39	589.39	91.14	204.49	403.01	32.03	280.87	219.27	54.20	83.61	131.75	275.94	192.17	120.72	174.93	78.84	45.61
140	100	63	26	11	33	445	225	43	152	286	216	30	65	167	7	107	59	10	27	27	89	78	46	71	19	12
62	27	17	~	0	54	27	18	2	9	34	38	13	18	0	4	7	19	12	ر س	25	13	0	3	0	12	6
0	0	0	0	0	0	J.J.	0	1	1	0	0	0	0	0	2	0	11	0	1	0	10	0	0	0		0
121.20	76.20	48.00	20.40	6.60	52.20	285.00	145.80	27.60	97.20	192.00	152.40	25.80	49.80	100.20	7.80	68.40	53,40	13.20	19.80	31.20	67.20	46.80	29.40	42.60	19.20	10.80
	Sitapur 202 303.00 149.16 3.30 455.46 140 62 0	Sitapur 127 190.50 127.00 4.28 321.78 100 27 0 Sitapur 202 303.00 149.16 3.30 455.46 140 62 0	Sitapur 80 120.00 80.00 2.69 202.69 63 17 0 Sitapur 127 190.50 127.00 4.28 321.78 100 27 0 Sitapur 202 303.00 149.16 3.30 455.46 140 62 0	Shrawasti3451.0032.770.0083.772680Sitapur80120.0080.002.69202.6963170Sitapur127190.50127.004.28321.78100270Sitapur202303.00149.163.30455.46140620	SantKabir1116.5010.600.0027.101100Nagar3451.0032.770.0083.772680Shrawasti3451.0032.770.0083.772680Sitapur80120.0080.002.69202.6963170Sitapur127190.50127.004.28321.78100270Sitapur202303.00149.163.30455.46140620	Raebareilly.87130.50.87.00.2.93.220.43.33.54.0SantKabir1116.5010.600.00.27.1011.0.0Nagar3451.0032.770.00.83.77.26.8.0Shrawasti3451.0032.770.00.83.77.26.8.0Sitapur80120.0080.002.69.202.69.63.17.0Sitapur127190.50127.004.28.321.78.100.27.0Sitapur202303.00149.16.3.30.455.46.140.62.0	Pillibhit475712.50425.490.001137.99445273Raebareilly.87130.5087.002.93220.4333540SantKabir1116.5010.600.0027.101100Nagar3451.0032.770.0083.772680Shrawasti3451.0032.770.0083.772680Sitapur80120.0080.002.69202.6963170Sitapur202303.00149.163.30455.46140620	Pillibhit 243 364.50 234.19 0.00 598.69 225 18 0 Pillibhit 475 712.50 425.49 0.00 1137.99 445 27 3 Raebareilly 87 130.50 87.00 2.93 220.43 33 54 0 SantKabir 11 16.50 10.60 0.00 27.10 11 0 0 Nagar 34 51.00 32.77 0.00 83.77 26 8 0 Sirapur 80 120.00 80.00 2.69 202.69 63 17 0 Sirapur 202 303.00 149.16 3.30 455.46 140 62 0	Pillibhit 46 69.00 44.33 0.00 113.33 43 2 1 Pillibhit 243 364.50 234.19 0.00 598.69 225 18 0 Pillibhit 475 712.50 234.19 0.00 1137.99 445 27 3 3 Raebareilly $.87$ 130.50 425.49 0.00 2.93 220.43 33 54 0 0 SantKabir 11 16.50 10.60 0.00 27.10 11 0 0 0 Nagar 34 51.00 32.77 0.00 83.77 26 8 0 0 Shrawasti 34 127.00 80.00 2.70 0.00 83.77 26 8 0 0 Sitapur 202 303.00 149.16 3.30 45.46 140 62 0	Mirzapur 162 243.00 156.13 0.00 399.13 152 9 1 Pillibhit 46 69.00 44.33 0.00 113.33 43 2 1 Pillibhit 243 364.50 234.19 0.00 598.69 225 18 0 Pillibhit 475 712.50 234.19 0.00 113.33 43 2 1 Raebareilly 87 130.50 425.49 0.00 1137.99 445 27 3 SantKabir 11 16.50 10.60 2.93 220.43 33 54 0 Nagar 34 51.00 32.77 0.00 27.10 11 0 0 Sitapur 80 120.00 80.00 2.69 202.69 63 17 0 Sitapur 127 190.50 127.00 4.28 321.78 140 62 0	Mirzapur 320 480.00 274.39 0.00 754.39 286 34 0 Mirzapur 162 243.00 156.13 0.00 399.13 152 9 1 Pillibhit 46 69.00 44.33 0.00 399.13 152 9 1 Pillibhit 243 364.50 234.19 0.00 113.33 43 2 1 1 Pillibhit 475 712.50 234.19 0.00 113.799 245 18 0 Raebareilly 87 130.50 87.00 2.93 220.43 33 54 0 Nagar 11 16.50 10.60 0.00 27.10 11 0 0 Stapur 80 120.00 80.00 2.69 202.69 63 17 0 Stapur 127 190.50 127.00 4.28 321.78 100 27 0 Stapur 202 303.00 149.16 3.30 455.46 140 62 0	Mirzapur 254 381.00 208.39 0.00 589.39 216 38 0 Mirzapur 320 480.00 274.39 0.00 754.39 286 34 0 Pillibhit 162 243.00 156.13 0.00 399.13 152 9 1 2 Pillibhit 243 364.50 234.19 0.00 113.33 43 2 1 1 Pillibhit 475 712.50 425.49 0.00 113.79 225 18 0 Raebareilly 87 130.50 87.00 2.93 220.43 33 54 0 SantKabir 11 16.50 10.60 32.77 0.00 27.10 11 0 0 Stapur 80 120.00 80.00 2.69 202.69 63.3 17 0 Sitapur 127 190.50 127.00 4.28 321.78 100 27 0 Sitapur 202 303.00 149.16 3.30 455.46 140 62 0	Lucknow43 64.50 26.07 0.57 91.14 30 13 0 Mirzapur 254 381.00 208.39 0.00 589.39 216 38 0 Mirzapur 320 480.00 274.39 0.00 589.39 216 38 0 Pillibhit 162 243.00 156.13 0.00 399.13 152 9 1 1 Pillibhit 243 364.50 234.19 0.00 113.33 43 2 1 1 Pillibhit 475 712.50 425.49 0.00 113.79 445 217 3 6 Raebareilly 87 130.50 87.00 2.93 220.43 33.16 54 0 Nagar 11 16.50 10.60 32.77 0.00 83.77 26 8 0 Starbwasti 34 51.00 32.77 0.00 83.77 26 8 0 Siapur 127 190.50 127.00 80.00 2.59 202.69 63 17 0 Siapur 202 33.00 149.16 3.30 455.46 140 62 0	Kasganj83124.5079.990.00204.4965180Lacknow4364.5026.070.5791.1430130Mirzapur254381.00208.390.00589.39216380Mirzapur320480.00274.390.00599.39216340Pillibhit4669.00156.130.00399.1315291Pillibhit243364.50234.190.00113.334321Pillibhit475712.50425.490.00113.79245273Raebareilly87130.5087.002.93220.4333540Nagar1116.5010.6032.770.0083.772680Sirapur80120.0080.002.69202.6963170Sirapur202303.00149.163.30455.46140620	Kasgani 167 250.50 152.51 0.00 403.01 167 0 0 Kasgani 83 124.50 79.99 0.00 204.49 65 18 0 Lucknow 43 64.50 26.07 0.57 91.14 30 13 0 Mirzapur 254 381.00 208.39 0.00 589.39 216 38 0 Mirzapur 320 480.00 274.39 0.00 589.39 216 38 0 Mirzapur 162 243.00 274.39 0.00 589.39 216 38 0 Mirzapur 162 243.00 274.39 0.00 399.13 152 9 1 Pillibhit 445 50.00 44.33 0.00 113.33 43 2 1 Pillibhit 475 712.50 425.49 0.00 113.79 445 27 3 Nagar 11 16.50 10.60 0.00 27.10 11 0 0 Nagar 34 51.00 32.77 0.00 83.77 26 8 0 0 Sirapur 80 120.00 80.00 2.74 30.16 0 0 0 0 Sirapur 202 303.00 127.00 4.28 321.78 100 27 0 0 Sirapur 202 303.00 149.16 3.30 455.46 140 62 0 <td>Kasgani1319.5012.530.0032.03742Kasgani167250.50152.510.00403.01167000Kasgani83124.5079.990.00204.49651800Lucknow4364.5026.070.5791.1430130Mirzapur32.0480.00274.390.00589.39216380Mirzapur162243.00156.130.0039.1315291Pillibhit4669.0044.330.0013.334321Pillibhit243364.50234.190.00113.334321Pillibhit475712.50425.490.00113.79445273Nagar1116.5010.602.0127.101100Nagar3451.0032.770.0083.772680Sirapur80120.0080.002.69202.6963170Sirapur20230.00149.163.30455.40100270Sirapur20230.00149.163.30455.40140620</td> <td>Kasgani114171.00109.870.00280.8710770Kasgani1319.5012.530.0032.03742Kasgani167250.50152.510.00204.91167002Kasgani83124.5079.990.00204.496551800Lucknow4364.50206.770.5791.14301300Mirzapur320480.00274.390.00589.392163800Mirzapur162243.00156.130.00399.13152910Mirzapur162243.00156.130.00399.13152910Pillibit465712.50234.190.00113.3343210Pillibit243364.50234.190.00113.794452733Pillibit475712.50425.490.00113.794452733SantKabir1116.5010.60201.4333.7126800Stapur320120.0032.770.0083.7726800Stapur202303.00127.0023.21.7810027000Stapur202303.00149.163.30455.461406200<!--</td--><td>Kasgani89133.5085.770.00219.27591911Kasgani114171.00109.870.00280.8710770Kasgani1319.5012.530.0032.03742Kasgani167250.50152.510.00204.9165180Kasgani83124.5079.990.00204.9165180Lucknow4364.5026.070.5791.1430130Mirzapur32.0480.00274.390.00589.39216380Mirzapur162243.00136.130.00399.1315291Mirzapur162243.00136.130.00399.1315291Pillibhit243364.50234.190.00113.334321Pillibhit455712.50455.490.00113.334321Nagar1116.5010.602.93220.43335400Nagar3451.0032.770.0083.7726800Stapur80120.0042.912.0083.7726800Stapur202303.00127.002.69202.69631700Stapur202303.00149.163.30455.4614062</td><td>Kasgani 2.2 33.00 21.20 0.00 54.20 10 12 0 Kasgani 89 133.50 85.77 0.00 219.27 59 19 11 11 Kasgani 114 171.00 109.87 0.00 280.87 107 7 0 11 Kasgani 13 19.50 12.53 0.00 32.03 7 4 2 Kasgani 167 250.50 152.51 0.00 204.49 655 18 0 0 Kasgani 167 254 381.00 266.7 91.14 30 13 0 0 Mirzapur 162 243.00 274.39 0.00 399.13 152 9 1 0 Mirzapur 162 243.00 254.13 0.00 399.13 152 9 1 Mirzapur 162 243.00</td><td>Hardoi 33 49.50 33.00 1.11 83.61 27 5 1 Kasgani 22 33.00 21.20 0.00 54.20 10 12 0 Kasgani 89 133.50 85.77 0.00 219.27 59 19 11 0 12 0 13 0 12 0 12 12 12 12 12 12 12 12 12 12 12 12 12 12 12</td><td>Hardoi$52$$78.00$$52.00$$1.75$$131.75$$2.7$$2.5$$0.1$Hardoi$3.3$$49.50$$33.00$$1.11$$8.361$$2.7$$5$$1$Kasgani$2.2$$33.00$$21.20$$0.00$$54.20$$100$$12$$0$Kasgani$114$$171.00$$10.57$$0.00$$20.27$$59$$19$$11$Kasgani$113$$19.50$$12.53$$0.00$$20.07$$7$$4$$2$Kasgani$83$$124.50$$79.99$$0.00$$204.49$$65$$18$$0$Kasgani$83$$124.50$$79.99$$0.00$$204.49$$65$$18$$0$Lacknow$43$$64.50$$26.07$$0.57$$91.14$$30$$13$$0$Mirzapur$320$$480.00$$274.39$$0.00$$589.39$$216$$38$$0$Mirzapur$162$$243.00$$156.13$$0.00$$399.13$$152$$9$$1$Mirzapur$162$$243.00$$156.13$$0.00$$399.13$$152$$9$$1$Mirzapur$162$$243.00$$156.13$$0.00$$313.3$$43$$2$$1$Mirzapur$162$$243.00$$156.13$$0.00$$113.33$$43$$2$$1$Mirzapur$162$$243.00$$156.13$$0.00$$113.33$$43$$2$$1$Mirzapur$162$$364.50$</td><td>Gorakhpur 112 166.00 107.94 0.00 275.94 89 13 10 Hardoi 52 78.00 52.00 1.75 131.75 27 25 0 Hardoi 33 49.50 33.00 1.11 83.61 27 25 0 Kasgani 22 33.00 21.20 0.00 29.20 10 12 0 Kasgani 113 19.50 12.53 0.00 280.87 107 4 2 1 Kasgani 167 25.05 12.53 0.00 280.87 107 4 2 Kasgani 167 25.05 12.53 0.00 280.87 7 4 2 Kasgani 167 20.00 12.53 0.00 280.87 13 0 13 0 Kasgani 167 234 381.00 208.37 0.00 30.01 13 0 1 1 0 1<td>Gonda 78 117.00 75.17 0.00 192.17 78 0 0 0 Gonskhpur 112 166.00 107.94 0.00 275.94 89 13 10 Hardoi 52 78.00 52.00 1.17 13.16 27 2 10 Hardoi 33 49.50 53.00 1.11 83.61 27 2 1 Kasgani 12 13.00 21.20 0.00 54.20 107 12 0 Kasgani 13 19.50 12.53 0.00 32.03 7 4 2 Kasgani 167 250.50 152.51 0.00 32.03 7 4 2 Kasgani 167 260.70 26.67 0.11 30 13 0 Kasgani 167 26.00 26.67 0.00 32.03 14 2 Kasgani 167 26.00 27.33 0.00</td><td>Gonda 49 73.50 47.22 0.00 120.72 46 3 0 Gonda 78 117.00 75.17 0.00 192.17 78 0 13 10 Hardoi 52 78.00 107.94 0.00 192.17 78 0 13 10 Hardoi 33 49.50 33.00 21.20 0.00 131.75 27 5 1 1 Kasgani 114 171.00 19.50 12.53 0.00 24.02 10 12 0 Kasgani 167 25.05 12.53 0.00 280.87 107 4 2 Kasgani 167 25.05 12.55 0.00 280.87 0.0 2.05 13 0 Kasgani 167 260.50 12.551 0.00 280.57 9.14 2 2 Kasgani 162 24.43 381.00 20.67 0.15 9.12 13</td><td>Gonda 71 10.50 68.43 0.00 174.93 71 0 0 Gonda 49 73.50 47.22 0.00 120.72 46 3 0 1 Gonda 52 78.00 107.00 52.01 0.00 122.17 0.00 122.17 0.00 122.17 0.00 122.17 2.5 0 Hardoi 52 78.00 51.00 33.00 1.11 83.61 2.7 2.5 1 Hardoi 52 78.00 21.20 0.00 21.927 59.01 12 0 Kasgani 113 19.50 152.51 0.00 24.02 1.7 0 1.2 0 Kasgani 13 19.50 12.55 0.00 24.03 1.67 0 0 0 Kasgani 13 19.50 12.50 0.00 24.03 0 0 0 Kasgani 13 12.25.05 12.50</td><td>GB Nagar 32 48.00 30.84 0.00 78.94 19 12 1 Gonda 71 106.50 68.43 0.00 174.93 71 0 0 0 Gonda 78 117.00 75.17 0.00 121.71 78 0</td></td></td>	Kasgani1319.5012.530.0032.03742Kasgani167250.50152.510.00403.01167000Kasgani83124.5079.990.00204.49651800Lucknow4364.5026.070.5791.1430130Mirzapur32.0480.00274.390.00589.39216380Mirzapur162243.00156.130.0039.1315291Pillibhit4669.0044.330.0013.334321Pillibhit243364.50234.190.00113.334321Pillibhit475712.50425.490.00113.79445273Nagar1116.5010.602.0127.101100Nagar3451.0032.770.0083.772680Sirapur80120.0080.002.69202.6963170Sirapur20230.00149.163.30455.40100270Sirapur20230.00149.163.30455.40140620	Kasgani114171.00109.870.00280.8710770Kasgani1319.5012.530.0032.03742Kasgani167250.50152.510.00204.91167002Kasgani83124.5079.990.00204.496551800Lucknow4364.50206.770.5791.14301300Mirzapur320480.00274.390.00589.392163800Mirzapur162243.00156.130.00399.13152910Mirzapur162243.00156.130.00399.13152910Pillibit465712.50234.190.00113.3343210Pillibit243364.50234.190.00113.794452733Pillibit475712.50425.490.00113.794452733SantKabir1116.5010.60201.4333.7126800Stapur320120.0032.770.0083.7726800Stapur202303.00127.0023.21.7810027000Stapur202303.00149.163.30455.461406200 </td <td>Kasgani89133.5085.770.00219.27591911Kasgani114171.00109.870.00280.8710770Kasgani1319.5012.530.0032.03742Kasgani167250.50152.510.00204.9165180Kasgani83124.5079.990.00204.9165180Lucknow4364.5026.070.5791.1430130Mirzapur32.0480.00274.390.00589.39216380Mirzapur162243.00136.130.00399.1315291Mirzapur162243.00136.130.00399.1315291Pillibhit243364.50234.190.00113.334321Pillibhit455712.50455.490.00113.334321Nagar1116.5010.602.93220.43335400Nagar3451.0032.770.0083.7726800Stapur80120.0042.912.0083.7726800Stapur202303.00127.002.69202.69631700Stapur202303.00149.163.30455.4614062</td> <td>Kasgani 2.2 33.00 21.20 0.00 54.20 10 12 0 Kasgani 89 133.50 85.77 0.00 219.27 59 19 11 11 Kasgani 114 171.00 109.87 0.00 280.87 107 7 0 11 Kasgani 13 19.50 12.53 0.00 32.03 7 4 2 Kasgani 167 250.50 152.51 0.00 204.49 655 18 0 0 Kasgani 167 254 381.00 266.7 91.14 30 13 0 0 Mirzapur 162 243.00 274.39 0.00 399.13 152 9 1 0 Mirzapur 162 243.00 254.13 0.00 399.13 152 9 1 Mirzapur 162 243.00</td> <td>Hardoi 33 49.50 33.00 1.11 83.61 27 5 1 Kasgani 22 33.00 21.20 0.00 54.20 10 12 0 Kasgani 89 133.50 85.77 0.00 219.27 59 19 11 0 12 0 13 0 12 0 12 12 12 12 12 12 12 12 12 12 12 12 12 12 12</td> <td>Hardoi$52$$78.00$$52.00$$1.75$$131.75$$2.7$$2.5$$0.1$Hardoi$3.3$$49.50$$33.00$$1.11$$8.361$$2.7$$5$$1$Kasgani$2.2$$33.00$$21.20$$0.00$$54.20$$100$$12$$0$Kasgani$114$$171.00$$10.57$$0.00$$20.27$$59$$19$$11$Kasgani$113$$19.50$$12.53$$0.00$$20.07$$7$$4$$2$Kasgani$83$$124.50$$79.99$$0.00$$204.49$$65$$18$$0$Kasgani$83$$124.50$$79.99$$0.00$$204.49$$65$$18$$0$Lacknow$43$$64.50$$26.07$$0.57$$91.14$$30$$13$$0$Mirzapur$320$$480.00$$274.39$$0.00$$589.39$$216$$38$$0$Mirzapur$162$$243.00$$156.13$$0.00$$399.13$$152$$9$$1$Mirzapur$162$$243.00$$156.13$$0.00$$399.13$$152$$9$$1$Mirzapur$162$$243.00$$156.13$$0.00$$313.3$$43$$2$$1$Mirzapur$162$$243.00$$156.13$$0.00$$113.33$$43$$2$$1$Mirzapur$162$$243.00$$156.13$$0.00$$113.33$$43$$2$$1$Mirzapur$162$$364.50$</td> <td>Gorakhpur 112 166.00 107.94 0.00 275.94 89 13 10 Hardoi 52 78.00 52.00 1.75 131.75 27 25 0 Hardoi 33 49.50 33.00 1.11 83.61 27 25 0 Kasgani 22 33.00 21.20 0.00 29.20 10 12 0 Kasgani 113 19.50 12.53 0.00 280.87 107 4 2 1 Kasgani 167 25.05 12.53 0.00 280.87 107 4 2 Kasgani 167 25.05 12.53 0.00 280.87 7 4 2 Kasgani 167 20.00 12.53 0.00 280.87 13 0 13 0 Kasgani 167 234 381.00 208.37 0.00 30.01 13 0 1 1 0 1<td>Gonda 78 117.00 75.17 0.00 192.17 78 0 0 0 Gonskhpur 112 166.00 107.94 0.00 275.94 89 13 10 Hardoi 52 78.00 52.00 1.17 13.16 27 2 10 Hardoi 33 49.50 53.00 1.11 83.61 27 2 1 Kasgani 12 13.00 21.20 0.00 54.20 107 12 0 Kasgani 13 19.50 12.53 0.00 32.03 7 4 2 Kasgani 167 250.50 152.51 0.00 32.03 7 4 2 Kasgani 167 260.70 26.67 0.11 30 13 0 Kasgani 167 26.00 26.67 0.00 32.03 14 2 Kasgani 167 26.00 27.33 0.00</td><td>Gonda 49 73.50 47.22 0.00 120.72 46 3 0 Gonda 78 117.00 75.17 0.00 192.17 78 0 13 10 Hardoi 52 78.00 107.94 0.00 192.17 78 0 13 10 Hardoi 33 49.50 33.00 21.20 0.00 131.75 27 5 1 1 Kasgani 114 171.00 19.50 12.53 0.00 24.02 10 12 0 Kasgani 167 25.05 12.53 0.00 280.87 107 4 2 Kasgani 167 25.05 12.55 0.00 280.87 0.0 2.05 13 0 Kasgani 167 260.50 12.551 0.00 280.57 9.14 2 2 Kasgani 162 24.43 381.00 20.67 0.15 9.12 13</td><td>Gonda 71 10.50 68.43 0.00 174.93 71 0 0 Gonda 49 73.50 47.22 0.00 120.72 46 3 0 1 Gonda 52 78.00 107.00 52.01 0.00 122.17 0.00 122.17 0.00 122.17 0.00 122.17 2.5 0 Hardoi 52 78.00 51.00 33.00 1.11 83.61 2.7 2.5 1 Hardoi 52 78.00 21.20 0.00 21.927 59.01 12 0 Kasgani 113 19.50 152.51 0.00 24.02 1.7 0 1.2 0 Kasgani 13 19.50 12.55 0.00 24.03 1.67 0 0 0 Kasgani 13 19.50 12.50 0.00 24.03 0 0 0 Kasgani 13 12.25.05 12.50</td><td>GB Nagar 32 48.00 30.84 0.00 78.94 19 12 1 Gonda 71 106.50 68.43 0.00 174.93 71 0 0 0 Gonda 78 117.00 75.17 0.00 121.71 78 0</td></td>	Kasgani89133.5085.770.00219.27591911Kasgani114171.00109.870.00280.8710770Kasgani1319.5012.530.0032.03742Kasgani167250.50152.510.00204.9165180Kasgani83124.5079.990.00204.9165180Lucknow4364.5026.070.5791.1430130Mirzapur32.0480.00274.390.00589.39216380Mirzapur162243.00136.130.00399.1315291Mirzapur162243.00136.130.00399.1315291Pillibhit243364.50234.190.00113.334321Pillibhit455712.50455.490.00113.334321Nagar1116.5010.602.93220.43335400Nagar3451.0032.770.0083.7726800Stapur80120.0042.912.0083.7726800Stapur202303.00127.002.69202.69631700Stapur202303.00149.163.30455.4614062	Kasgani 2.2 33.00 21.20 0.00 54.20 10 12 0 Kasgani 89 133.50 85.77 0.00 219.27 59 19 11 11 Kasgani 114 171.00 109.87 0.00 280.87 107 7 0 11 Kasgani 13 19.50 12.53 0.00 32.03 7 4 2 Kasgani 167 250.50 152.51 0.00 204.49 655 18 0 0 Kasgani 167 254 381.00 266.7 91.14 30 13 0 0 Mirzapur 162 243.00 274.39 0.00 399.13 152 9 1 0 Mirzapur 162 243.00 254.13 0.00 399.13 152 9 1 Mirzapur 162 243.00	Hardoi 33 49.50 33.00 1.11 83.61 27 5 1 Kasgani 22 33.00 21.20 0.00 54.20 10 12 0 Kasgani 89 133.50 85.77 0.00 219.27 59 19 11 0 12 0 13 0 12 0 12 12 12 12 12 12 12 12 12 12 12 12 12 12 12	Hardoi 52 78.00 52.00 1.75 131.75 2.7 2.5 0.1 Hardoi 3.3 49.50 33.00 1.11 8.361 2.7 5 1 Kasgani 2.2 33.00 21.20 0.00 54.20 100 12 0 Kasgani 114 171.00 10.57 0.00 20.27 59 19 11 Kasgani 113 19.50 12.53 0.00 20.07 7 4 2 Kasgani 83 124.50 79.99 0.00 204.49 65 18 0 Kasgani 83 124.50 79.99 0.00 204.49 65 18 0 Lacknow 43 64.50 26.07 0.57 91.14 30 13 0 Mirzapur 320 480.00 274.39 0.00 589.39 216 38 0 Mirzapur 162 243.00 156.13 0.00 399.13 152 9 1 Mirzapur 162 243.00 156.13 0.00 399.13 152 9 1 Mirzapur 162 243.00 156.13 0.00 313.3 43 2 1 Mirzapur 162 243.00 156.13 0.00 113.33 43 2 1 Mirzapur 162 243.00 156.13 0.00 113.33 43 2 1 Mirzapur 162 364.50	Gorakhpur 112 166.00 107.94 0.00 275.94 89 13 10 Hardoi 52 78.00 52.00 1.75 131.75 27 25 0 Hardoi 33 49.50 33.00 1.11 83.61 27 25 0 Kasgani 22 33.00 21.20 0.00 29.20 10 12 0 Kasgani 113 19.50 12.53 0.00 280.87 107 4 2 1 Kasgani 167 25.05 12.53 0.00 280.87 107 4 2 Kasgani 167 25.05 12.53 0.00 280.87 7 4 2 Kasgani 167 20.00 12.53 0.00 280.87 13 0 13 0 Kasgani 167 234 381.00 208.37 0.00 30.01 13 0 1 1 0 1 <td>Gonda 78 117.00 75.17 0.00 192.17 78 0 0 0 Gonskhpur 112 166.00 107.94 0.00 275.94 89 13 10 Hardoi 52 78.00 52.00 1.17 13.16 27 2 10 Hardoi 33 49.50 53.00 1.11 83.61 27 2 1 Kasgani 12 13.00 21.20 0.00 54.20 107 12 0 Kasgani 13 19.50 12.53 0.00 32.03 7 4 2 Kasgani 167 250.50 152.51 0.00 32.03 7 4 2 Kasgani 167 260.70 26.67 0.11 30 13 0 Kasgani 167 26.00 26.67 0.00 32.03 14 2 Kasgani 167 26.00 27.33 0.00</td> <td>Gonda 49 73.50 47.22 0.00 120.72 46 3 0 Gonda 78 117.00 75.17 0.00 192.17 78 0 13 10 Hardoi 52 78.00 107.94 0.00 192.17 78 0 13 10 Hardoi 33 49.50 33.00 21.20 0.00 131.75 27 5 1 1 Kasgani 114 171.00 19.50 12.53 0.00 24.02 10 12 0 Kasgani 167 25.05 12.53 0.00 280.87 107 4 2 Kasgani 167 25.05 12.55 0.00 280.87 0.0 2.05 13 0 Kasgani 167 260.50 12.551 0.00 280.57 9.14 2 2 Kasgani 162 24.43 381.00 20.67 0.15 9.12 13</td> <td>Gonda 71 10.50 68.43 0.00 174.93 71 0 0 Gonda 49 73.50 47.22 0.00 120.72 46 3 0 1 Gonda 52 78.00 107.00 52.01 0.00 122.17 0.00 122.17 0.00 122.17 0.00 122.17 2.5 0 Hardoi 52 78.00 51.00 33.00 1.11 83.61 2.7 2.5 1 Hardoi 52 78.00 21.20 0.00 21.927 59.01 12 0 Kasgani 113 19.50 152.51 0.00 24.02 1.7 0 1.2 0 Kasgani 13 19.50 12.55 0.00 24.03 1.67 0 0 0 Kasgani 13 19.50 12.50 0.00 24.03 0 0 0 Kasgani 13 12.25.05 12.50</td> <td>GB Nagar 32 48.00 30.84 0.00 78.94 19 12 1 Gonda 71 106.50 68.43 0.00 174.93 71 0 0 0 Gonda 78 117.00 75.17 0.00 121.71 78 0</td>	Gonda 78 117.00 75.17 0.00 192.17 78 0 0 0 Gonskhpur 112 166.00 107.94 0.00 275.94 89 13 10 Hardoi 52 78.00 52.00 1.17 13.16 27 2 10 Hardoi 33 49.50 53.00 1.11 83.61 27 2 1 Kasgani 12 13.00 21.20 0.00 54.20 107 12 0 Kasgani 13 19.50 12.53 0.00 32.03 7 4 2 Kasgani 167 250.50 152.51 0.00 32.03 7 4 2 Kasgani 167 260.70 26.67 0.11 30 13 0 Kasgani 167 26.00 26.67 0.00 32.03 14 2 Kasgani 167 26.00 27.33 0.00	Gonda 49 73.50 47.22 0.00 120.72 46 3 0 Gonda 78 117.00 75.17 0.00 192.17 78 0 13 10 Hardoi 52 78.00 107.94 0.00 192.17 78 0 13 10 Hardoi 33 49.50 33.00 21.20 0.00 131.75 27 5 1 1 Kasgani 114 171.00 19.50 12.53 0.00 24.02 10 12 0 Kasgani 167 25.05 12.53 0.00 280.87 107 4 2 Kasgani 167 25.05 12.55 0.00 280.87 0.0 2.05 13 0 Kasgani 167 260.50 12.551 0.00 280.57 9.14 2 2 Kasgani 162 24.43 381.00 20.67 0.15 9.12 13	Gonda 71 10.50 68.43 0.00 174.93 71 0 0 Gonda 49 73.50 47.22 0.00 120.72 46 3 0 1 Gonda 52 78.00 107.00 52.01 0.00 122.17 0.00 122.17 0.00 122.17 0.00 122.17 2.5 0 Hardoi 52 78.00 51.00 33.00 1.11 83.61 2.7 2.5 1 Hardoi 52 78.00 21.20 0.00 21.927 59.01 12 0 Kasgani 113 19.50 152.51 0.00 24.02 1.7 0 1.2 0 Kasgani 13 19.50 12.55 0.00 24.03 1.67 0 0 0 Kasgani 13 19.50 12.50 0.00 24.03 0 0 0 Kasgani 13 12.25.05 12.50	GB Nagar 32 48.00 30.84 0.00 78.94 19 12 1 Gonda 71 106.50 68.43 0.00 174.93 71 0 0 0 Gonda 78 117.00 75.17 0.00 121.71 78 0

.

.

Z

4368.60	117	1461	5703	17,494.63	33.06	6540.07	10921.50	7281		
35.40	0	13	46	140.69	0.00	52.19	88.50	59	Lakhimpur Kheri	60
24.60	0	5	36	97.77	0.00	36.27	61.50	41	Lakhimpur Kheri	59
69.60	0	2	114	276.62	0.00	102.62	174.00	116	Lakhimpur Kheri	58
53,40	4	26	59	212.23	0.00	78.73	133.50	89	Lakhimpur Kheri	57
35,40	0	13	46	144.42	0.84	55.08	88.50	59	Hardoi	56
63.60	1	15	90	268.57	3.57	106.00	159.00	106	Hardoi	55
78.60	2	23	106	322.75	0.00	126.25	196.50	131	Behraich	54
174.00	0	4	286	714.49	0.00	279.49	435.00	290	Behraich	53
13.20	0	5	17	54.20	0.00	21.20	33.00	22	Behraich	52
13.20	0	0	22	54.20	0.00	21.20	33.00	22	Behraich	51
103.20	0	5	167	435.79	5.79	172.00	258.00	172	Sitapur	50
105.00	0	30	145	439.06	5.62	170.94	262.50	175	Sitapur	49

No. 4 دب Ν **---**Allahabad Development Development Authority) Development Board Development Board (Hapur-Pilkhuwa UP Housing and **Authority Name** UP Housing and Authority Total Total Allahabad Kanpur Dehat Hapur Banda City Govt Land/ Pvt Land Grand Total Govt Land Govt land Pvt Land Pvt land Nos. of EWS DUs 1756 1036 720 240 556 480 480 2634.00 1080.001554.00 Central Share 720.00 360.00 834.00 720.00 State Share 1756.00 556.00 720.00 480.00 240.00480.00 1036.00 Ben. Share 1440.00 3511.76 2071.76 960.00 1112.00 959.76 480.00 IA Share 1150.93 2944.93 1627.20 1051.20 1317.73 576.00 166.80 Project Cost 5979.49 10846.69 4867.20 1656.00 2668.80 3310.69 3211.20 instalment(40% of 1053.60432.00 288.00144.00 621.60 333.60288.00 Central Share lst

Minutes of the 43 CSMC/25.02.2019

Rs. in lakhs

Annexure XVIII-C: Details of AHP Projects submitted by Uttar Pradesh

4425.60	18500.33	51632.00	11064.00	81196.33	7376	TNSCB - AHP	
249.60	191.18	2912.00	624.00	3727.18	416	Rajapalayam	10
230,40	175.43	2688.00	576.00	3439.43	384	Rajapalayam	6
288.00	794.80	3360.00	720.00	4874.80	480	Thiruchendur TP	8
230,40	390.60	2688.00	576.00	3654.60	384	Anjugramam TP	7
1382.40	2089.00	16128.00	3456.00	21673.00	2304	Kumbakonam	6
108.00	111.90	1260.00	270.00	1641.90	180	Perundurai TP	Ś
122.40	2.27	1428.00	306.00	1736.27	204	Devatsola TP	4
840.00	6653.00	9800.00	2100.00	18553.00	1400	Chennai	J3
552.00	4578.00	6440.00	1380.00	12398.00	920	Chennai	2
422.40	3514.15	4928.00	1056.00	9498.15	704	Chennai	·
1st Instalment of Central Assistance	Beneficiary Share	GoTN Share	GoI Grant Share	Total Project cost	No or Beneficiaries	Name of the City/Town	No No
	Project Cost	Proje					3
Ks. in lakins							

Rs. in lakhs

Annexure XIX-A: Salient details of 10 AHP projects submitted by Tamil Nadu

		2	Beneficia	Beneficiary Details	8			Project Cost	Cost	
SI.	Name of the City/Town	Beneficiari es	General (including	sc	ST	Total Project	GoI Grant	GoTN	Beneficia rv Share	1st Instalment of Central Assistance
			OBC)			cost	Share	SHAIC	ту опате	(40%
	Chennai	158		158		474.00	237.00	94.80	142.20	94.80
2	Chennai	150	30	120		450.00	225.00	90.00	135.00	90.00
ω	Chennai	310				930.00	465.00	186.00	279.00	186.00
4	Chennai	90	37	53		270.00	135.00	54.00	81.00	54.00
ъ	Pallavaram	100	47	53		300.00	150.00	60.00	90.00	60.00
6	Chengalpattu	100	69	31		300.00	150.00	60.00	90.00	60.00
7	Walajapet	34	29	ر		102.00	51.00	20,40	30.60	20,40
8	Pernampattu	171	81	90	r P	513.00	256.50	102.60	153.90	102.60
6	Vaniyambadi	250	200	50		750.00	375.00	150.00	225.00	150.00
10	Ambur	250	200	50		750.00	375.00	150.00	225.00	150.00
11	Vellore	528	306	181	41	1584.00	792.00	316.80	475.20	316.80
12	Hostur	163	116	47		489.00	244.50	97.80	146.70	97,80
Minut	Minutes of the 43 CSMC/25.02.2019									Z

Annexure XIX-B: Salient details of 34 BLC projects submitted by Tamil Nadu

Rs. in lakhs

28	27	26	25	24	23	22	21	20	19	18	17	16	15	14	13
Pattanam TP	Ponneri TP	Arani TP	Kuzhithurai	Colachel	Nager coil	Salem	Cholapuram TP	Karur	Jambai TP	Appakudal TP	Kembanaickenpalayam TP	Nambiyur TP	Thirumuruganpoondi TP	Avinashi TP	Thiruvethipuram
10	48	35	100	125	400	1000	67	70	40	60	20	30	34	50	121
4	38	13	98	110	378	700	55	, 53	30	50	15	25	31	28	113
¢	6	22	14	15	22	250	12	17	10	10	'n	γ	Ş	22	80
	1							1							
30.00	144.00	105.00	300.00	375.00	1200.00	3000.00	201.00	210.00	120.00	180.00	60.00	90.00	102.00	150.00	363.00
15.00	72.00	52.50	150.00	187.50	600.00	1500.00	100.50	105.00	60.00	90.00	30.00	45.00	51.00	75.00	181.50
6.00	28.80	21.00	60.00	75.00	240.00	600.00	40.20	42.00	24.00	36.00	12.00	18.00	20.40	30.00	72.60
9.00	43.20	31.50	90.00	112.50	360.00	900.00	60.30	63.00	36.00	54.00	18.00	27.00	30.60	45.00	108.90
6.00	28.80	21.00	60.00	75.00	240.00	600.00	40.20	42.00	24.00	36.00	12.00	18.00	20.40	30.00	72.60

	34	33	32	31	30	29
Total BLC	Sundarapaniam TP	W.Pudupatti TP	Vadipatti TP	Thittakudi TP	Kattumanarkoil TP	Annamalainagar TP
4798	6	57	10	101	94	16
30,07	2	20	10	50	73	8
1,389	4	37	0	51	21	~~~~~~~~~~~~~~~~~~~~~~~~~~~~~~~~~~~~~~~
42						
14,394.00	18.00	171.00	30.00	303.00	282.00	48.00
7,197.00	9.00	85.50	15.00	151.50	141.00	24.00
2,878.80	3.60	34.20	6.00	60,60	56.40	9.60
4,318.20	5.40	51.30	9.00	90.90	84.60	14.40
2,878.80	3.60	34.20	6.00	60.60	56.40	9.60

5

and the second s
--

	∘ X s		2	ŝ	4	S	9	7	œ	9	10	11	12	13	14	15	16	17
	City	Adityapur	Adityapur	Chaibasa	Chaibasa	Chakardharp ur	Chatra	Chatra	Deoghar	Deoghar	Dumka	Garwha	Garwha	Garwha	Giridih	Giridih	Giridih	Hazaribagh
	CSMC No.	12	14	20	25	22	12	14	12	14	12	12	12	20	12	12	14	12
	No of EWS Beneficia ry as per DPR	213	482	644	132	575	122	123	1,725	356	59	157	892	570	362	718	92	447
38th CSMC	Houses Surrendered	65	119	121	8	19	15	5	17	5	6	2	77	115	22	68	4	25
	No. of EWS Beneficia ry of Revised DPR	148	363	523	124	556	107	118	1,708	351	50	155	815	455	340	650	88	422
	No of EWS Beneficiary as per DPR	213	482	644	132	575	122	123	1,725	356	59	157	892	570	362	718	92	447
43rd CSMC	Houses Surrendered	70	109	119	10	49	13	7	18	4	8	3	81	106	18	58	9	47
	No. of EWS Beneficia ry of Revised DPR	143	373	525	122	526	109	116	1,707	352	51	154	811	464	344	660	86	400
	Original Central Share	319.50	723.00	966.00	198.00	862.50	183.00	184.50	2587.50	534.00	88.50	235.50	1338.00	855.00	543.00	1077.00	138.00	670.50
Rs. in lakh	Central Share of Surrende red Houses	105.00	163.50	178.50	15.00	73.50	19.50	10.50	27.00	6.00	12.00	4.50	121.50	159.00	27.00	87.00	9.00	70.50
	Revised Central Share	214.50	559.50	787.50	183.00	789.00	163.50	174.00	2560.50	528.00	76.50	231.00	1216.50	696.00	516.00	990.00	129.00	600.00
	Net revision/ Surrender	Ϋ́	10	2	-2	-30	2	-2	-1	1	1	-1	-4	6	4	10	-2	-22

Annexure XX: Revision of houses surrendered in 38th CSMC State Government of Jharkhand



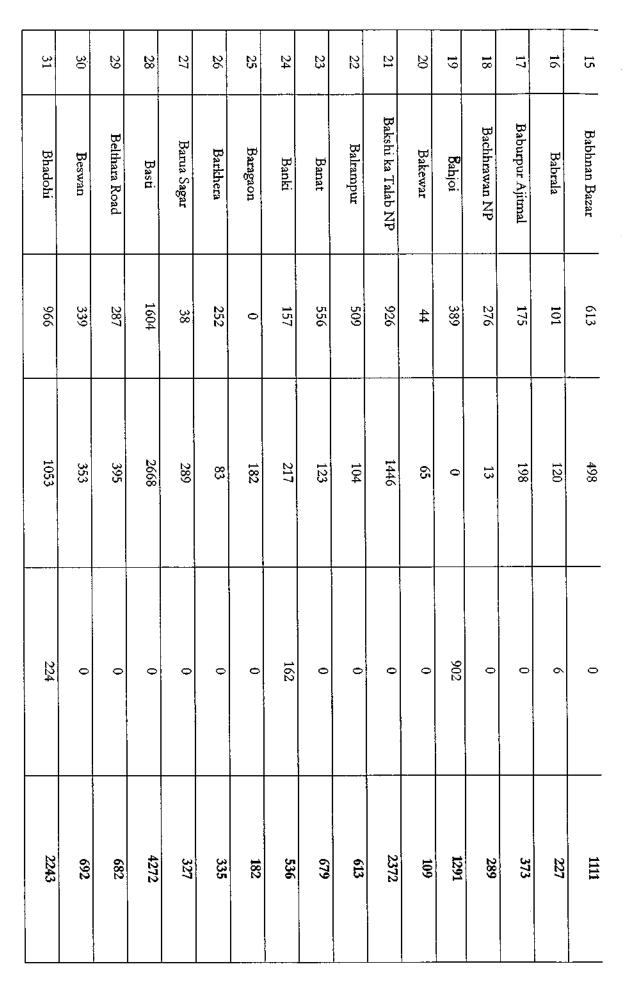
•••	4575.00	35517.00	20,628	3,050	23,678	20,443	3,235	23,678	Total		
532.50	136.50	669.00	355	91	446				4	Jamshedpur	37
	0.00	5		0		295	79	374	12	Adityapur	36
	0.00			0		65	7	72		Mango	35 5
39.00	1.50	40.50	26	1	27	25	2	27	25	Seraikela	34
5215.50	624.00	5839.50	3,477	416	3,893	3,536	357	3,893	14	Ranchi	33 33
7135.50	516.00	7651.50	4,757	344	5,101	4,707	394	5,101	12	Ranchi	32
1264.50	61.50	1326.00	843	41	884	834	50	884	12	Ranchi	31
45.00	121.50	166.50	30	81	111	27	84	111	14	Mihijam	30
63.00	162.00	225.00	42	108	150	34	116	150	12	Mihijam	29
334.50	414.00	748.50	223	276	499	240	259	499	22	Medininagar	28
715.50	28.50	744.00	477	19	496	425	71	496	12	Medininagar	27
133.50	222.00	355.50	89	148	237	107	130	237	25	Medininagar	26
850.50	450.00	1300.50	567	300	867	517	350	867	20	Medininagar	25
247.50	3.00	250.50	165	2	167	166	1	167	14	Medininagar	24
225.00	1.50	226.50	150	1	151	149	2	151	12	Medininagar	23
69.00	3.00	72.00	46	2	48	45	3	48	25	Mango	22
660.00	76.50	736.50	440	51	491	441	50	491	14	Mango	21
1198.50	10.50	1209.00	799	7	908	680	126	908	12	Majhiaon	20
196.50	40.50	237.00	131	27	158	139	19	158	14	Hazaribagh	19
1602.00	613.50	2215.50	1,068	409	1,477	1,038	439	1,477	12	Hazaribagh	18



1033	0	31	1002	Azmatgarh	14
663	0	73	590	Awagarh	13
1695	0	1203	492	Auraiya	12
351	0	262	68	Attasu	11
1144	0	1079	65	Atrauli	10
542	0	230	312	Ashrafpur	6
108	0	58	50	Amraudha	œ
1094	0	333	761	Amethi	7.
941	0	223	718	AliGanj	6
190	0	86	92	Akbarpur	5
5084	200	1907	2977	Akbarpur	4
609	0	168	441	Ailum	ω
1431	0	193	1238	Ahraura	2
161	0	123	38	Achhalda	1
Total	2019-20	2018-19	2017-18	Name of City/Town	S.No

Annexure XXI: HFAPoA considered by the CSMC

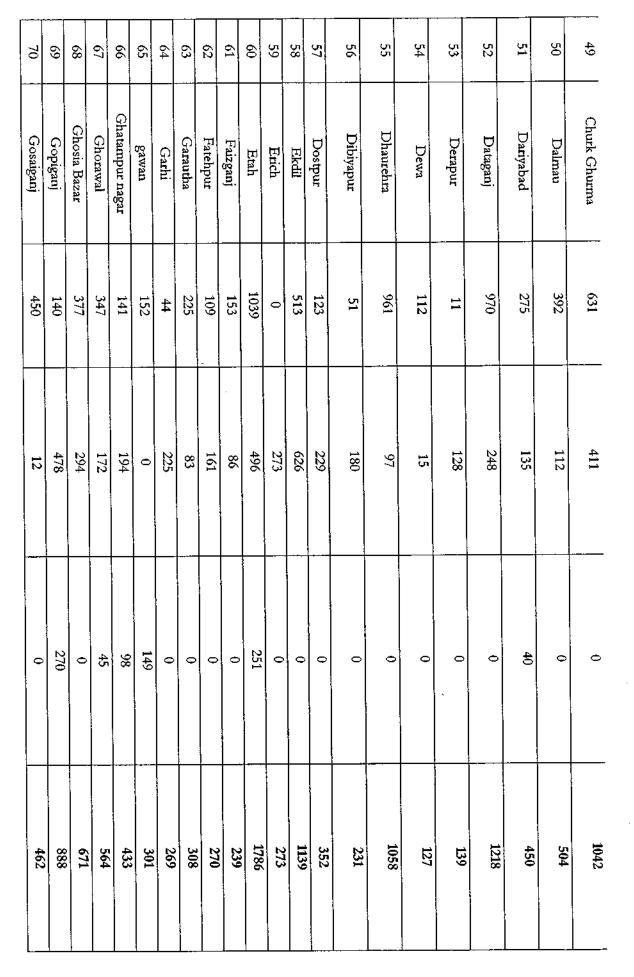
XXI-A: Uttar Pradesh : Year-wise phasing of Beneficiaries



And the second



48	47	46	45	44	43	42	41	6	39	38	37	36	35	34	33	32
Chunar	Chopan	Chirgaon	Chhibramau	Chharra	Charthawal	Chandausi	Budhana	Bithoor	Bisalpur	Bilsanda	Billariaganj	Bilahur	Bidhuna	Bhokarhedi	Bhinga	Bharthana
2524	414	50	399	904	97	437	437	274	1259	106	380	219	249	226	379	154
392	298	540	556	510	231	0	881	130	1308	140	6	18	340	149	224	674
230	136	0	135	0	0	2569	0	0	0	0	0	3	0	0	0	0
3146	848	590	1090	1414	328	3006	1318	404	2567	246	386	240	589	375	603	828



Kanter

Minutes of the 43 CSMC/25.02.2019

97	96	95	94	93	92		90	68	88	87	86	85	84	83	82	81	80	79	78	77	76	75	74	73	72	
Kadipur	Kachhwa	Jiyanpur	Jhinjhak	Jhanjhana	Jatari	Jaswantnagar	Jansath	Jalesar	Jalalpur	Jalali	Jalalabad	Jaithara	Jahanabad	Islamnagar	Iltifatganj	Ikauna	Iglas	Hata	Harraiya	Hariharpur	Harduaganj	Haidergarh	Gyanput	Gursarai	Gursahaiganj	Gulariya Ivagar
351	708	604	23	555	69	348	253	138	91	411	802	212	692	552	903	98	156	1667	294	660	56	4	207	60	494	1 VC
407	232	109	297	244	268	529	395	32	114	467	117	66	360	214	145	44	703	1786	164	340	1471	27	149	662	328	1.7
0	0	0	0	0	0	0	0	610	0	0	0	0	0	0	0	0	0	0	0	0	0	0	0	0	138	0
758	940	713	320	799	337	877	648	780	205	878	919	278	1052	766	1048	142	859	3453	458	1000	1527	31	356	722	960	J42

and the second

|--|

4040					
626	0	381	558	Mehdawal	123
1093	0	1093	0	Mauranipur	122
386	0	40	346	Malihabad NP	121
729	0	130	599	Mahul	120
236	0	41	195	Mahrajganj	119
964	340	164	460	Mahera	118
41	0	41	548	Maharajganj NP	117
1171	0	740	431	Maghar	116
941	0	139	802	Lalganj	115
297	0	168	129	Lakhna	114
7303	0	3758	3545	Lakhimpur	113
3221	0	929	2292	Kushinagar	112
86	0	00	26	Koeripur	111
2021	0	1209	812	Kheri	110
1880	0	1498	382	Khatauli	109
1530	0	069	840	Khamaria .	108
1112	0	795	317	Khalilabad	107
2264	0	1060	1204	Khair	106
1067	0	569	498	Khadda	105
813	0	299	514	Kauriaganj	104
6/7	0	413	264	Kathera	103
+CC	0	81	473	Katghar Lalganj	102
CK0Z	0	1682	411	Kaptanganj	101
/ 911	200	542	425	Kannuj	100
108	0	150	651	Kalinagar	66
953	0	120	813	Kakori	86

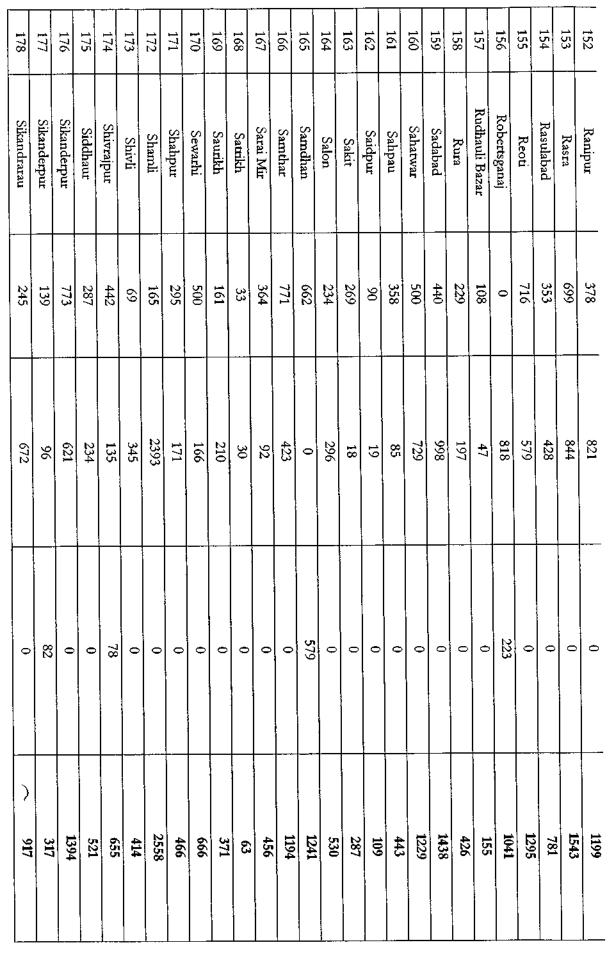
,

Minutes of the 43 CSMC/25.02.2019

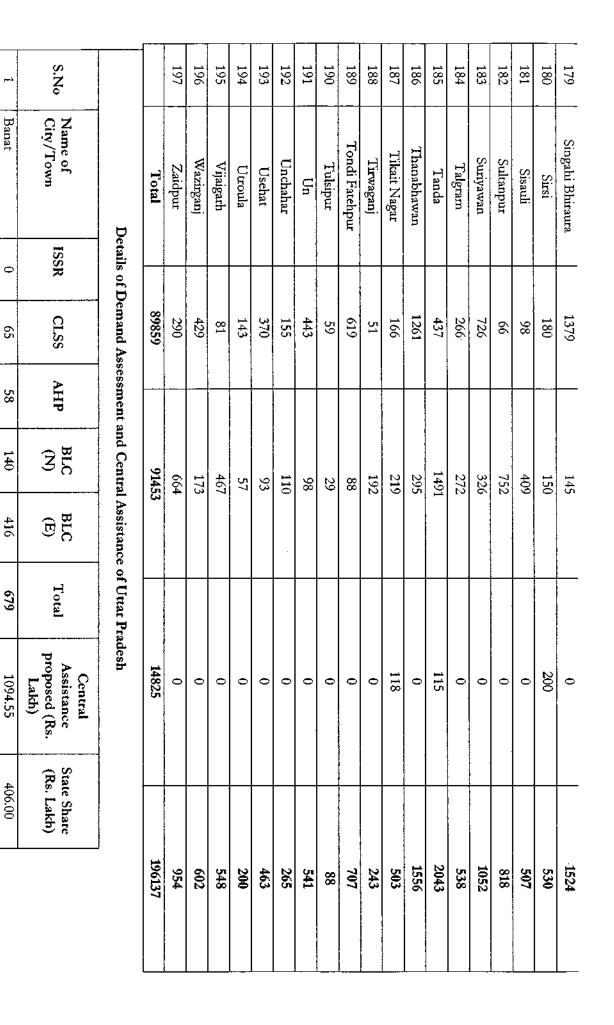
151	150	149	148	147	146	145	144	143	142	141	140	139	138	137	136	135	134	133	132	131	130	129	128	127	126	125
RamNagar	Ramkola	Raja Ka Rampur	Purquazi	Purdilnagar	Puranpur	Pukhrayan	Pilkhana	Pilibhit	Phaphund	Parsadpur	Paliyakalan	Padrauna	Pachperwa	Oel Dhakwa	Nyoria	Nidhauli Kalan	Nayi Bazar	Nawabganj	Narauli	Nagram	Muzaffatnagar Nagar	Mursan	Mundiya	Moth	Mohammadi	Miranpur
958	333	385	400	719	1527	116	136	1051	86	219	110	689	114	434	312	215	366	243	859	1055	1370	295	79	160	391	117
858	136	237	718	755	436	626	633	1951	158	105	2074	2090	33	150	594	89	212	999	324	179	7862	403	10	184	418	255
0	0	249	0	0	0	0	0	0	4	0	0	0	0	0	0	0	0	667	0	0	5762	0	0	0	0	0
1816	469	871	1118	1474	1963	742	769	3002	300	324	2184	2779	147	584	906	283	578	1576	1183	179	14994	869	89	344	608	372

Ro to

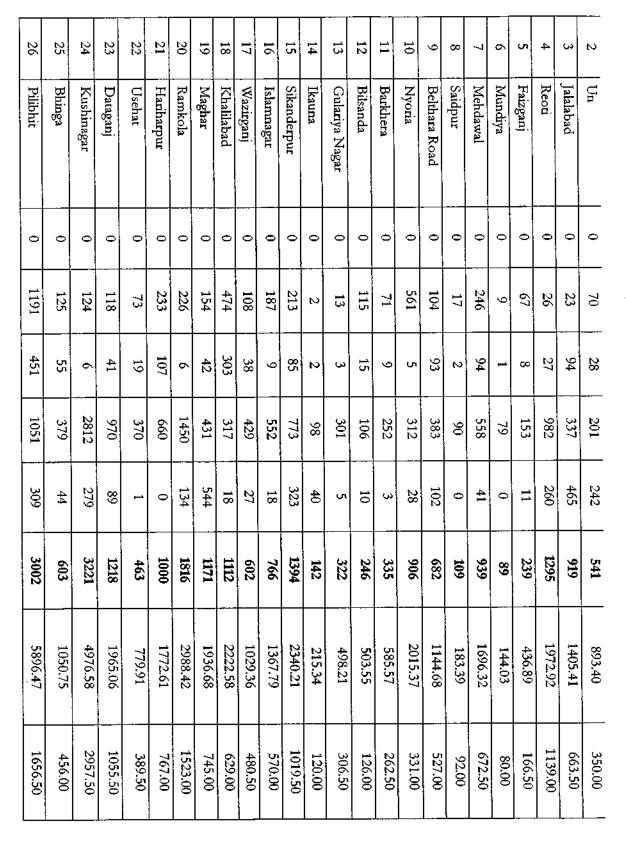
Minutes
of the
43 CSN
NC/25.0
1C/25.02.2019



and the



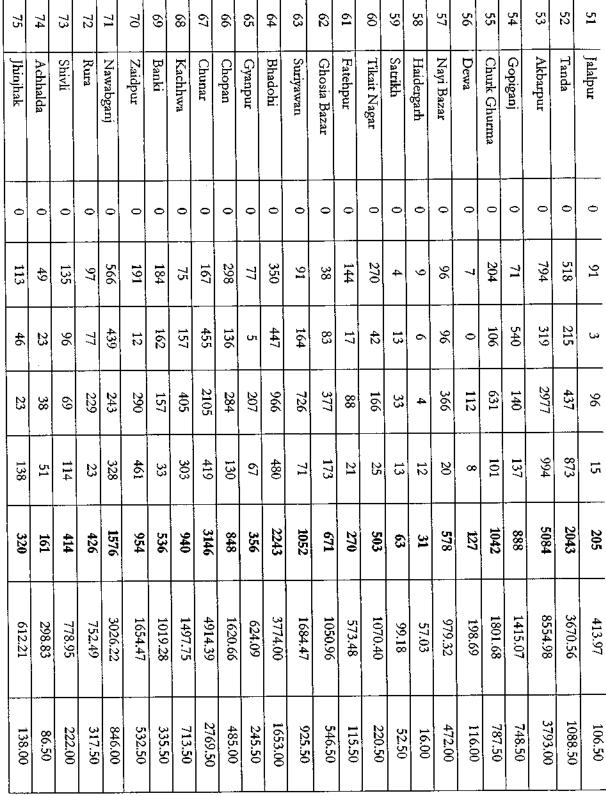
and the







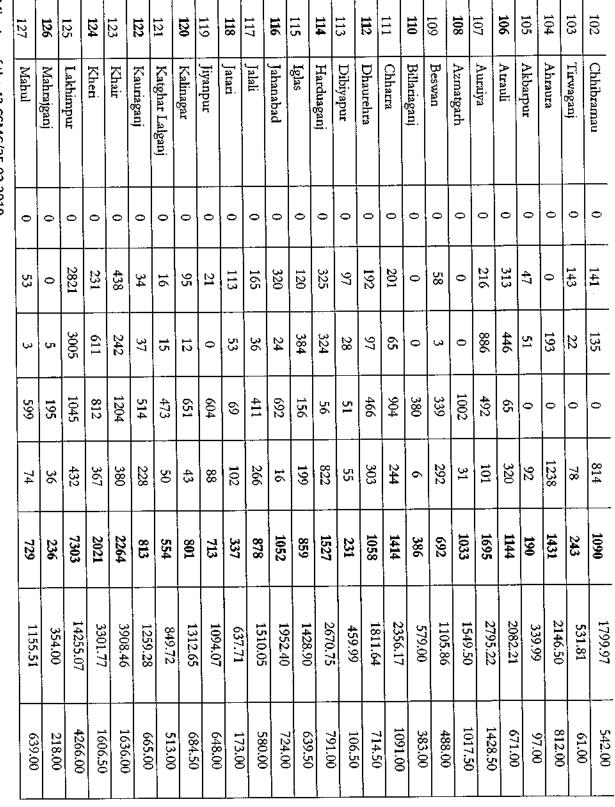
50	49	48	47	46	45	44	43	42	41	40	39	38	37	36	35	34	33	32	31	30	29	28	27
Ashrafpur	Ilufatganj	Shivrajpur	Bithoor	Amraudha	Derapur	Baragaon	Chirgaon	Jhanjhana	Barua Sagar	Garhi	Ailum	Samthar	Garautha	Shamli	Thanabhawan	Rasra	Sewarhi	Bisalpur	Padrauna	Hata	Khadda	Sahatwar	Kaptanganj
0	0	0	0	0	0	0	0	0	0	0	0	0	0	0	0	0	0	0	0	0	0	0	0
40	43	46	33	28	46	58	169	83	82	28	131	78	43	243	109	465	70	748	592	189	179	12	444
58	14	78	46	دري	3	29	193	161	131	55	37	214	33	1094	186	188	ω	68	11	15	4	<u></u> ح	21
312	913	447	274	54	11	55	50	174	38	44	245	771	225	165	876	669	500	1259	1160	2154	590	948	524
132	78	84	51	23	79	40	178	381	76	142	196	131	Τ	1056	385	191	93	471	1016	1095	294	264	1104
542	1048	655	404	108	139	182	590	799	327	269	609	1194	308	2558	1556	1543	999	2567	2779	3453	1067	1229	2093
859.80	1622.31	1036.32	644.61	194.76	262.32	340.86	1082.73	1295.61	586.44	436.26	1066.77	1882.26	512.31	4121.31	2461.53	2858.55	1080.90	4725.66	4861.14	5400.63	1809.93	1857,54	3658.98
436.00	966.00	567.00	345.50	68.50	53.50	104.00	332.00	525.50	207.00	170.00	380.00	1050.50	261.50	1787.00	1254.50	982.50	549.50	1583.50	1679.00	2716.50	741.00	1085.00	1097.00







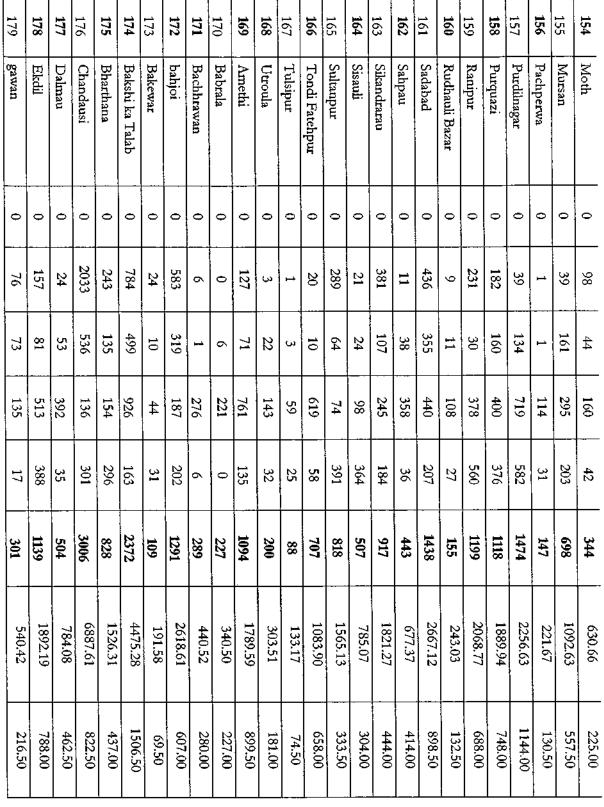
101	100	66	86	97	96	95	94	93	92	91	90	89	88	. 87	88	85	84	83	82	81	80	79	78	77	76
Saurikh	Dariyabad	Ghorawal	Samdhan	Gursahaiganj	Etah	Sakit	Sikanderpur	Bilhaur	Phaphund	Raja Ka Rampur	Ram Nagar	Nidhauli Kalan	Rasulabad	Jaithara	Kannuj	Attasu	Awagarh	AliGanj	Mahera	Baburpur Ajitmal	Robertsganj	Siddhaur	Bidhuna	Talgram	Jalesar
0	0	0	0	0	0	0	0	0	0	0	0	0	0	0	0	0	0	0	0	0	0	0	0	0	0
77	36	59	266	148	245	4	сл	3	44	237	64	17	258	47	260	27	44	161	183	80	392	104	119	65	138
90	4	45	13	138	502		164	6	41	249	2	15	66	6	65	9	29	62	164	5	223	25	25	81	32
0	0	•	0	0	0	0	0	0	0	0	0	0	0	0	0	0	0	0	0	0	Q	0	0	266	523
204	410	460	962	674	1039	283	148	231	215	385	403	251	424	225	842	315	590	718	617	288	426	392	445	126	87
371	450	564	1241	960	1786	287	317	240	300	871	469	283	781	278	1167	351	663	941	964	373	1041	521	589	538	780
646.59	717.12	915.03	2172.72	1613.16	2965.65	435.18	481.35	363.51	501.48	1583.79	778.38	444,39	1473.36	471.99	2054.70	558.09	1045.98	1599.87	1660.11	653.10	2020.14	903.18	1022.73	883.05	1331.46
192.00	209.00	275.00	494.00	475.00	1021.50	141.50	238.00	121.50	148.50	441.50	203.50	140.50	311.00	118.50	486.00	166.50	324.00	421.00	472.50	149.00	436.00	221.00	247.50	410.00	598.50 <u>.</u>





And and

Minutes of the 43 CSMC/25.02.2019







	197	961	195	194	193	192	191	190	189	188	187	186	185	184	183	182	181	180
Total	Unchahar	Sursi	Shahpur	Salon	Parsadpur	Narauli	Nagram	Muzaffarnagar Nagar	Miranpur	Malihabad	Maharajganj	Lalganj	Lakhna	Khamaria.	Kakori	Jaswantnagar	Gosaiganj	Ghatampur nagar
•	0	0	0	0	0	0	0	0	0	0	0	0	0	0	0	0	0	0
39396	7	150	101	16	16	194	5	4947	21	0	14	88	23	152	0	117	0	56
31932	33	157	58	18	12	130	25	6769	210	<u>ر</u>	Ļυ	44	91	159	دن	79	12	86
78248	155	180	295	243	222	653	1055	1370	117	346	548	802	129	840	813	348	450	141
46561	70	43	12	253	74	206	149	1908	24	35	24	7	54	379	117	333	0	138
196137	265	530	466	530	324	1183	1234	14994	372	386	589	941	297	1530	933	877	462	433
340298.82	405.69	970.50	817.17	813.72	504.72	2001.48	1856.85	20210.77	582.57	579.00	899.88	1514.46	472.41	2472.84	1399.50	1452.39	693.00	715.02
133460.50	223.00	358.50	359.00	387.50	271.00	886.00	1154.50	2023.00	339.00	368.50	563.00	849.50	247.00	1188.50	874.50	593.50	462.00	308.00

S.No	Name of City/Town	No.	of Benefici	No. of Beneficiaries (Demand Assessment)	and Assessi AHP	ment) BLC	Central Assistance proposed (Rs. Lakh)	Rs.
		Total	ISSR	CLSS	AHP	BLC		
	Islampur	794	0	88	620	86		1234.00
2	Rosers	1011	0	3	0	1,008	i i	1520.01
ω	Silao	1273	0	58	927	288	· ·	1977.39
4	Warisaliganj	3365	0	4	287	3,074		5052.18
ы	Bihiya	958	0	20	238	700		1460.41
6	Hilsa	2382	0	26	1,737	619		3603.43
7	Hisua	1381	0	210	293	878		2317.31
8	Kochas	901	0	18	11	872		1372.57
و	Nasriganj	1062	0	8	2	1052		1602.36
10	Nokha	1300	0	4	51	1245		
11	Rafiganj	951	0	77	75	799		1516.63 395.00
12	Rajgir	3296	0	126	2761	409		5091.48
13	Shahpur	1172	0	6	284	879		1768.53
14	Maharajganj	1557	0	0	0	1557		2335.50
15	Mahaura	1992	0	103	196	1693	-	3040.53
16	Barauli	1454	0	0	0	1454		2181.00
17	Bargania	2499	0	0	0	2499		3748.50
18	Belsand	2968	0	227	0	2741		4554.15
19	Dumra	854	0	278	0	576		1406.10
28	Kanti	4226	0	0	0	4226	6	6 6339.00
21	Kataiya	1234	0	0	0	1234		
22	Mairawa	847	0	0	0	847		1270.50
1 L	Minutes of the 43 CSMC/25.02.2019	/25.02.2019					2	2

•



XXI-B: State Governments of Bihar

20 Kanti	19 Dumra	18 Belsand	17 Bargania	16 Barauli	15 Mahaura	14 Maharajganj	13 Shahpur	12 Rajgir	11 Rafiganj	10 Nokha	9 Nasriganj	8 Kochas	7 Hisua	6 Hilsa	5 Bihiya	4 Warisaliganj	3 Silao	2 Rosers	
1561	411	670	51	0	0	0	84	300	500	150	0	0	160	508	100	325	0	0	ō
0	17	0	907	230	160	808	0	0	52	0	193	388	228	0	0	674	168	0	
0	0	0	0	0	0	237	0	70	56	0	194	0	222	0	0	1590	0	0	V
1866	426	1609	1079	857	1372	512	465	165	193	637	227	502	478	137	332	489	178	255	1.34
400	0	344	231	184	230	0	623	1381	150	513	151	11	293	698	526	287	927	252	040
399	0	345	231	183	230 .	0	0	1380	0	0	149	0	0	868	0	0	0	252	
0	0	0	0	0	0	0	0	0	0	0	148	0	0	0	0	0	0	252	Ċ
4226	854	2968	2499	1454	1992	1557	1172	3296	951	1300	1062	901	1381	2382	958	3365	1273	1011	194

23 Gopalganj 24 Sahebganj 25 Sitamarhi Total 2589 43916 2230 1620 0 φ 0 0 1,283 σ ¢ 19 7,482 0 φ 0 35,151 2225 1601 2589 3883.50 2438.55 66,867 3347.25 1294.50 800.50 21,042 1112.50

XXI-B : Bihar : Year-Wise Phasing of Beneficiaties

21	Kataiya	0	50	661	366	78	79	0	1234
52	Mairawa	105	173	0	398	86	85	0	847
23	Gopalganj	0	500	0	1463	313	313	0	2589
24	Sahebganj	0	78	260	897	193	192	0	1620
25	Sitamarhi	500	0	0	1213	259	258	0	2230
	Total	5465	4626	3290	16250	8921	4964	400	43916



Annexure XXI-C: State Governments of Andhra Pradesh

		Andhra	Andhra Pradesh Vertical Wise Demand for 52 ULBs	al Wise Demar	nd for 52 ULB	8	
S.No	Name of the ULB	AHP	BLC	CLSS	Total	Central Assistance proposed (Rs. In Crore)	State Contribution (Rs. In Crore)
1	Rayadurgam	1114	2613	0	3727	55.905	42.84
6	Ananathapur	25734	10348	3251	39333	628.0317	489.49
6	Tadipatri	13009	1900	1830	16739	272.496	214.135
4	Gooty	399	1158	13	1570	23.7021	17.565
Ś	Gundakkal	8133	7345	430	15908	243.651	195.445
9	Kalyandurgam	1526	1107	317	2950	47.9589	33.96
-	Kadiri	2599	1545	71	4215	64.0557	54.435
œ	Madakashira	0	2116	25	2141	32.4075	21.16
6	Pamidi	2599	545	12	3215	49.0557	44.435
10	Puttaparthi	1243	1507	Q	2750	41.25	33.715
11	Madanapalli	7848	7660	315	15823	241.0305	194.32
12	Nagari	1192	3805	102	5099	77.6784	55.93
13	Palamaneru	2582	1244	112	3938	60.3804	51.17

A

Minutes of the 43 CSMC/25.02.2019

 \geq

,

14	Punganur	2273	3747	123	6143	93.5841	71.565
15	Puttur	769	2214	0	2983	44.745	33.675
16	Srikalahasthi	9139	2217	68	11424	172.1556	159.255
17	Chittoot	7474	9028	1184	17686	279.1428	202.39
18	Badwel	405	3049	50	3504	53.145	36.565
19	Jmmalamadugu	1415	676	26	2117	32.0592	27.985
50	Kadapa	8614	4770	186	13570	205.7262	176.91
21	Mydukur	0	3828	26	3854	58.1142	38.28
ส	Proddatur	3399	7871	50	11290	169.584	129.695
23	Puliventula	2143	2281	96	4520	68.9232	54.955
24	Rajampet	2557	939	64	3560	54.1488	47.745
25	Rayachotty	4018	1328	64	5410	81.8988	73.55
26	Yerrakuntala	2056	635	116	2807	43.4622	37.19
27	Allagada	1939	1442	0	3381	50.715	43.505
28	Atmakkur-K	1000	3731	0	4731	70.965	52.31
29	Gudur-K	0	1832	0	1832	27.48	18.32
30	Yemmiganur	5264	3300	0	8564	128.46	111.96
31	Atmakkur	1966	2500	0	4466	66.99	54.49

And	

		<i>A</i>			2.2019	Minutes of the 43 CSMC/25.02.2019	Minut
139.69	149.5956	9959	18	1885	8056	Jaggaiahpeta	40
91.35	106.2963	6861	289	1446	5126	bivizuN	48
53.195	56.55	3770	0	671	3099	Repalle	47
89.64	100.767	6671	60	1905	4706	Macherla	46
93.59	98.715	6581	0	1025	5556	Vinukonda	45
137.25	149.1711	9880	83	1941	7856	Piduguralla	44
122.185	130.9113	8541	239	469	7833	Markaput	43
53.72	58.1307	3859	21	770	3068	Addanki	42
216.56	259.2	16500	1000	3188	12312	Hindpur	41
445.16	477.6162	31813	36	6299	25478	Dharmavaram	40
341.205	388.7187	25243	861	4905	19477	Ongole	39
165.305	179.0142	11719	276	1268	10175	Mangalagiri	38
63.07	76.2387	4918	211	1507	3200	Venkatagiri	37
37.475	43.131	2852	30	1/6	1851	Sullurpet	36
1085.52	1627.0542	97023	14676	29937	52410	Nellore	35
48.85	51.6252	3398	56	256	3086	Naidupet	34
168.26	181.065	12071	0	2561	9510	Kavali	33
104.955	115.8861	7544	233	942	6369	Gudur	32

20	50 Thiruvuru	3220	1989	40	5249	79.203	68.19
51	51 Nandigama	3481	2357	60	5898	89.172	75.785
52	52 Tadepalli	5855	398	17	6330	95.8509	91.805
	Total	324133	164971	26826	515930	8052.8142	6511.705

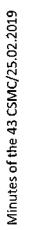
XXI-C: City-wise phasing plan – Andhra Pradesh

Name of Cities	2015- 16	2016-17	2017-18	2018-19	2019-20	2020-21	2021-22	Total
Rayadurgam	1307	0	2420	0	0	0	0	3727
Ananathapur	2000	0	9326	28007	0	0	0	39333
Tadipatri	3009	0	5772	7958	0	0	0	16739
Gooty	0	0	1570	0	0	0	0	1570
Guntakal	2000	0	8316	5592	0	0	0	15908
Kalyandurgam	0	0	2950	0	0	0	0	2950
Kadiri		1000	3215	0	0	0	0	4215
Madakashira	0	0	2141	0	0	0	0	2141
Pamidi	0	0	3215	0	0	0	0	3215
Puttaparthi	0	0	2750	0	0	0	0	2750
Madanapalli	1020	0	4891	9912	0	0	0	15823
Nagari	0	0	2841	2258	0	0	0	5099
Palamaneru	0	0	2003	1935	0	0	0	3938
Punganur	0	0	3642	2501	0	0	0	6143
Puttur	0	0	2983	0	0	0	0	2983
Srikalahasthi	3433	0	3684	4307	0	0	0	11424
Chittoor	1453	0	7014	9219	0	0	0	17686
Badwel	0	0	1985	1519	0	0	0	3504





19	Jammalamadugu	0	0	2117	0	0	0	0	2117
20	Kadapa	4326	0	4641	4603	0	0	0	13570
21	Mydukur	500	0	1476	1878	0	0	0	3854
22	Proddatur	2000	0	3440	5850	0	0	0	11290
23	Pulivendula	0	0	4520	0	0	0	0	4520
24	Rajampet	0	0	1871	1689	0	0	0	3560
55	Rayachotty	639	0	4771	0	0	0	0	5410
26	Yerrakuntla	0	0	2807	0	0	0	0	2807
27	Allagada	0	0	3381	0	0	0	0	3381
28	Atmakur-K	0	0	4731	0	0	0	0	4731
29	Gudur-K	0	0	1832	0	0	0	0	1832
30	Yemmiganur	3264	0	3500	1800	0	0	0	8564
31	Atmakur	1028	0	3438	0	0	0	0	4466
32	Gudur	5103	0	1926	515	0	0	0	7544
33	Kavali	4510	0	5561	2000	0	0	0	12071
34	Naidupet	0	0	3398	0	0	0	0	3398
35	Nellore	10040	0	23635	63348	0	0	0	97023
36	Sullurpet	0	0	2852	0	0	0	0	2852
37	Venkatagiri	0	0	4918	0	0	0	0	4918
38	Mangalagiri	3691	4263	3765					11719
39	Ongole	3924	0	11366	9953	0	0	0	25243
40	Hindupur	500		3976	12024	0	0	0	16500
41	Dharmavaram	25478	6299	36		0	0	0	31813
42	Addanki		· · · · ·	2487	1372				3859
43	Markapur	1126	0	4149	3266				8541
44 4	Piduguralla			5737	4143				9880
45	Vinukonda			6231	350				6581
46	Macherla			3837	2834				6671
47	Repalle			1885	1885				3770





	515930	0	0	0	203466	220551	11562	80351	Total	
peta 5729 1132 nu 5763 4196 nu 3418 1831 na 3935 1963	6330				3626	2704			Tadepalli	52
peta 5729 1132 na 5763 4196 na 3418 1831	0000									
peta 5729 1132 nu 5763 4196 nu 3418 1831	5898				1963	3935			Nandigama	51
5729 1132 Deta 5763 4196	5249				1831	3418			Thiruvuru	50
5729 1132 5763 4196						2012			јардананрена	è
5729 1132	9959				4196	5763			Tamiahata	40
	6861				1132	5729			Nuzivid	48

.

.

Annexure XXII-A: Salient details of 03 ISSR projects submitted by the State of Maharashtra

Rs. in lakhs

,					
1St instalment of Central Assistance	44.80	184.80	144.00	373.60	
Beneficiary Share (Rs. Lacs)	796.00	421.89	846	2063.89	
I/A Share (Rs. Lacs)	82.30	3674.77	1440.49	5197.56	
EWS Project Cost (Rs. Lacs)	1287.00	5020.66	3006.49	9314.15	
GoM Share (Rs. Lacs)	112.00	462	360	934	Jud
GoI Share (Rs. Lacs)	112.00	462	360	934	J.
EWS DUs	112	462	360	934	
ULB /IA	Wai Municipal Council	KulgaonBadlapur 2 Municipal Council	MalkapurMun. Council		
s. No	1	3	3		

(Rs. Lacs)
I/ A Share

Annexure XXII-B: Salient details of 20 AHP projects submitted by the State of Maharashtra

Rs. in lakhs

and -

Sangli $1 + 1 + 1 + 1 + 1 + 1 + 1 + 1 + 1 + 1 +$:							
a 34 51 34 488.07 0 403.07 a 34 459 306 1969.11 0 403.07 1 684 459 306 1969.11 0 1204.11 1 684 1026 684 4978.35 303.49 2264.86 1 616 924 616 5084.19 171.09 3373.102 1 70 105 70 598.025 0 423.025 1 4116 6174 4116 0 0 0 5000 7500 5000 0 0 0 0 4 5000 7500 5000 0 0 0 0 4 216 324.00 216.00 1898.12 0 1358.12 1358.12	10055.80	95459.747	2774.11	129575.925	21781.00	32671.50	21781	Total	
a 34 51 34 488.07 0 403.07 a 34 51 34 488.07 0 403.07 306 306 459 306 1969.11 0 1204.11 1 684 1026 684 4978.35 303.49 2964.86 294.86 1 616 924 616 5084.19 171.09 3373.102 1 70 105 70 598.025 0 423.025 41 6174 4116 0 0 0 423.025 5000 7500 5000 0 0 0 2 4 5000 7500 5000 0 0 0 0 2 4 5000 7500 5000 0 0 0 0 2	129.60	1358.12	0	1898.12	216.00	324.00	216	MalkapurMun. Council	20
a 34 51 34 488.07 0 403.07 a 34 51 34 488.07 0 403.07 a 306 459 306 1969.11 0 1204.11 a 684 1026 684 4978.35 303.49 2964.86 2964.86 1 616 924 616 5084.19 171.09 3373.102 3373.102 1 4116 6174 4116 5000 0 0 423.025 30 1 5000 7500 5000 0 0 0 29 1 4116 6174 4116 5000 0 0 29 1 4116 6174 4116 5000 0 0 29 1 400 7500 5000 0 0 0 2 1 4 4 4 4 4 4 4 4 4							n	Council	
a 34 51 34 488.07 0 403.07 a 34 51 34 488.07 0 403.07 306 459 306 1969.11 0 403.07 1 684 1026 684 4978.35 303.49 2964.86 11 616 924 616 5084.19 171.09 2964.86 31 70 105 70 598.025 0 423.025 31 70 105 70 598.025 0 0 423.025 31 700 7500 5000 0 0 0 23 5000 7500 5000 0 0 0 0 0								and Bhusaval Municipal	
a 34 51 34 488.07 0 403.07 a 34 51 34 488.07 0 403.07 a 34 459 306 1969.11 0 1204.11 306 459 306 1969.11 0 1204.11 1 a 616 924 616 5084.19 171.09 2964.86 31 70 105 70 598.025 0 423.025 4116 6174 4116 6174 4116 0 423.025 0 2 5000 7500 5000 0 0 0 0 2								Housing Corporation	
ngli. 34 51 34 488.07 0 403.07 Area 34 51 34 488.07 0 403.07 rd. 306 459 306 1969.11 0 1204.11 uncil 684 1026 684 4978.35 303.49 2964.86 ouncil 616 924 616 5084.19 171.09 3373.102 ouncil 70 105 70 598.025 0 423.025 . nhtra 4116 6174 4116 0 . . .	0	0	0	0	5000	7500	5000	Mharashtra Affordable	19
								Limited?	
ngli. 34 51 34 488.07 0 403.07 Area 34 51 34 488.07 0 403.07 rd. 306 459 306 1969.11 0 1204.11 uncil 684 1026 684 4978.35 303.49 2964.86 ouncil 616 924 616 5084.19 171.09 3373.102 0 htra 4116 6174 4116 0 0 0 22 20								housing corporation	
ngli. 34 51 34 488.07 0 403.07 Area 34 51 34 488.07 0 403.07 rd. 306 459 306 1969.11 0 403.07 uncil 684 1026 684 4978.35 303.49 2964.86 ouncil 616 924 616 5084.19 171.09 3373.102 ouncil 70 105 70 598.025 0 423.025	2469.60	0	0	0	4116	6174	4116	PMRDA? Maharashtra	18
ngli. 34 51 34 488.07 0 403.07 Area 34 51 34 488.07 0 403.07 rd. 306 459 306 1969.11 0 1204.11 uncil 684 1026 684 4978.35 303.49 2964.86 ouncil 616 924 616 5084.19 171.09 3373.102	42.00	423.025	0	598.025	70	105	70	Katol Municipal Council	17
ngli. Area 34 51 34 488.07 0 403.07 rd. 306 459 306 1969.11 0 1204.11 uncil 684 1026 684 4978.35 303.49 2964.86	369.60	3373.102	171.09	5084.19	616	924	616	Udgir Municipal Council	16
ngli. Area 34 51 34 488.07 0 403.07 rd. 306 459 306 1969.11 0 1204.11 1	410.40	2964.86	303.49	4978.35	684	1026	684	Wani Municipal council	15
ngli. Area 34 51 34 488.07 0 403.07 rd. 306 459 306 1969.11 0 1204.11 1								Karanja Lad	
34 51 34 488.07 0 403.07	183.60	1204.11	0	1969.11	306	459	306	Municipal Council	14
34 51 34 488.07 0 403.07								Development Board.	
Sangli.	20.40	403.07	0	488.07	34	51	34	Pune Housing and Area	13
Sangli.								DistSangli	
								circuit house, at Sangli.	
								117/3 behind sangli	

.

Curtury

13	12	11	10	6	8	7	6	5	4	3	2	1	SI. No.
MMRDA	Barshi	Pune	Nagpur	Nagpur	Pune	Pune	Pune	Pune	Pune	Pune	Pune	PMRDA	Ċiţy
Poddar Housing and Development Limited.	Sahayog Develop e rs	Kolte Housing and Infrastructure Pvt. Ltd	M/s Sandeep Dwellers Pvt Ltd.	M/s. Raj Krishna Construction Company Pvt. Ltd.	M/s Life seasons Development LLP	M/s Magarpatta City Development Co Pvt Ltd	M/s Nirvana Lifecity LLP	ULB/IA					
1494	276	1261	70	1724	109	487	553	276	326	481	392	499	EWS Dus
2241	414	1891.5	105	2586	163.5	730.5	829.5	414	489	721.5	588	748.5	Central Share
1494	276	1261	70	1724	109	487	553	276	326	481	392	499	State Share
0	0	0	0	0	0	0	0	0	0	0	0	0	I/A Share (Rs. Lacs)
15935.00	1719,48	11512.93	743.40	14975.36	7155.40	7835.83	16421.10	4440.84	5245.34	7739.29	6307.28	7489.99	Beneficiary Share (Rs. Lacs)
19670	2409.48	14665.43	918.4	19285.36	7427.90	9053,33	17803.60	5130.84	6060.34	8941.79	7287.28	7495.89	EWS Project cost (Rs. Lacs)
896.40	165.60	756.60	42.00	1034.40	65.40	292.20	331.80	165.60	195.60	288.60	235.20	299.40	1St instalment of Central Assistance

Annexure XXII-A: Salient details of 26 AHP (PPP) projects submitted by the State of Maharashtra

Rs. in lakhs

					>				[
15,153.00	398694.56	336,798.66	0	25255	37,882.5	25,255	TOTAL		
2720.40	76339	65004.00	0	4534	6801	4534	AMCON Developers, Pune	Pune	26
100.80	1778.12	1358.12	0	168	252	168	Shri Sai nirman Realty	Shirdi	25
134.40	2650.38	2090.38	0	224	336	224	Ezzy Enterprizes	Jalgaon	24
735.00	53593.75	50531.25	0	1225	1837.5	1225	Madhuban Green Spaces (Madhuban landmarks group of companies)	Mumbai	23
5505.60	113874.16	90934.16	0	9176	13764	9176	Veena Developers, Palghar	Palgarh	22
255.00	6595	5532.50	0	425	637.5	425	Gunina Builders and Moze Developers	PMRDA	21
201.60	3953.25	3113.25	0	336	504	336	Ramsina Construction Pvt Ltd.	Kolhaput	20
168.00	2986.13	2286.13	0	280	420	280	m/s Skyline enterprises	Jamkhed	19
49.20	1230.00	1025.00	0	82	123	82	Sri Sri Builders and Developers	Kolhapur	18
114.00	1487.28	1012.28	0	190	285	190	Prerna Construction	Daund	17
130.20	2346.87	1804.37	0	217	325.5	217	RajmudraVastunirman LLP.	Khandala, Satara	16
142.20	2844	2251.50	0	237	355.5	237	Vijit Infra Pvt Ltd.Cosnstruction of 237 T/s under PMAY on under AHP (PPP)	ichalkaranji	15
127.80	2866.98	2334.48	0	213	319.5	213	Swapnapurthi, Kolhapur	Kolhapur	14

ling

7 8 285,000 190,000 0.000 rss.+++ 1200,000 rss.+++ 1200,000 139,800 2964,620 4861,100 399,600 390,000 90,000 90,000 90,000 90,000 90,000 393,800 334,800 334,800 334,800 334,800 312,000 314,170		AT AL	Parli Parli Beed Vadwani Lakhandurna gar	9 8 7 6
8 285,000 190,000 0,000 0,000 1,000 0,000 1,000 <th< td=""><td></td><td>JRNA</td><td>Parli Parli Beed Vadwani Lakhandurna</td><td>6</td></th<>		JRNA	Parli Parli Beed Vadwani Lakhandurna	6
8 285.000 190.000 0.000 rossett 12 349.500 233.000 0.000 554.540 700.000 6 26 999.000 666.000 231.480 2964.620 700.000 35 225.000 150.000 0.000 639.300 639.300 700.000 12 837.000 143.000 0.000 645.073 712 837.000 558.000 0.000 1435.730 12 163.500 109.000 0.0000 1435.730 141.670 2 163.500 1207.000 0.000 3190.100 759.100			Parli Beed Vadwani	8 7 6
8 285.000 190.000 0.000 rossett 12 349.500 233.000 0.000 554.540 700.000 6 26 999.000 666.000 231.480 2964.620 700.000 35 225.000 150.000 0.000 639.300 639.300 700.000 12 214.500 143.000 0.000 645.073 730 730 12 837.000 558.000 0.000 1435.730 730 741.670 741.670 2 163.500 109.000 0.000 3190.100 3190.100			Parli Parli Beed Vadwani	6 7 6
8 285.000 190.000 0.000 100.000 100.000 12 349.500 233.000 0.000 554.540 554.540 554.540 554.540 554.540 554.540 554.540 554.540 554.540 554.540 554.540 554.540 554.540 555.000 554.540 555.000 554.540 555.000 555.000 555.000 555.000 555.000 555.000 639.300 645.073 555.000 558.000 0.000 645.073 558.000 1435.730 1435.730 1435.730 143.570 1435.730 1455.730 1455.730 1455.730 1455.730 1455.730 1455.730 1455.730	\$ 		Parli Beed	7 6
8 285,000 190,000 0,000 0,000 100,000 141,670 141,670 100,000 141,670 100,000 141,670 100,000 141,670 100,000 141,670 100,000 100,000 141,670 100,000 141,670 100,000 141,670 100,000 141,670 100,000 141,670 100,000 141,670 100,000 141,670 100,000 141,670 100,000 141,670 100,000 141,670 100,000 141,670 100,000 141,670 100,000 141,670 100,000 141,670 100,000 100,000 100,000 100,000 100,000 100,000 100,000 100,000 100,000 100,000 100,000 100,000 100,000<			Parli Beed	6
8 285.000 190.000 0.000 rossett 12 349.500 233.000 0.000 554.540 6 26 9999.000 666.000 231.480 2964.620 35 225.000 150.000 0.000 639.300 2 214.500 143.000 0.000 645.073 12 837.000 558.000 0.000 1435.730 2 163.500 109.000 0.000 441.670			p Parli	9
8 285,000 190,000 0,000 0,000 (o),000 (o),000 (o),444 12 349,500 233,000 0,000 554,540 554,540 6 26 999,000 666,000 231,480 2964,620 535,000 35 225,000 150,000 0,000 639,300 639,300 2 214,500 143,000 0,000 645,073 1435,730 12 837,000 558,000 0,000 1435,730 1435,730			Parli	6
8 285,000 190,000 0,000 0,000 (o),444 12 349,500 233,000 0,000 554,540 554,540 6 26 9999,000 666,000 231,480 2964,620 35 225,000 150,000 0,000 639,300 2 214,500 143,000 0,000 645,073 12 837,000 558,000 0,000 1435,730			Parli	6
8 285,000 190,000 0.000 0.000 / os.+++ 12 349.500 233.000 0.000 554.540 554.540 6 26 9999.000 . 666.000 231.480 2964.620 35 225.000 150.000 0.000 639.300 639.300 2 214.500 143.000 0.000 645.073 1435.730 12 837.000 558.000 0.000 1435.730 1435.730			Parli	6
8 285.000 190.000 0.000 1000 1000 12 349.500 233.000 0.000 554.540 6 26 999.000 666.000 231.480 2964.620 35 225.000 150.000 0.000 639.300 639.300 2 214.500 143.000 0.000 645.073 4425.730				
8 285,000 190,000 0.000 763,444 12 349,500 233,000 0.000 554,540 6 26 999,000 666,000 231,480 2964,620 35 225,000 150,000 0.000 639,300 2 214,500 143,000 0.000 645,073		COUNCIL	_	
8 285.000 190.000 0.000 703.444 12 349.500 233.000 0.000 554.540 6 26 9999.000 666.000 231.480 2964.620 35 225.000 150.000 0.000 639.300 2 214.500 143.000 0.000 645.073		MUNICIPAL		
8 285.000 190.000 0.000 763.444 12 349.500 233.000 0.000 554.540 6 26 9999.000 666.000 231.480 2964.620 35 225.000 150.000 0.000 639.300	143 126	3AD	Khuldabad	<u>م</u> ا
8 285,000 190,000 0.000 763,444 12 349,500 233,000 0.000 554,540 6 26 999,000 666,000 231,480 2964,620 35 225,000 150,000 0.000 639,300		COUNCIL		
8 285.000 190.000 0.000 100.000 100.000 12 349.500 233.000 0.000 554.540 6 26 999.000 666.000 231.480 2964.620 6 26 999.000 666.000 231.480 2964.620	150 90	ACHALPUR MINICIPAL	Achalpur	4
8 285.000 190.000 0.000 7 03.444 12 349.500 233.000 0.000 554.540 6 26 9999.000 666.000 231.480 2964.620	 	ION		
8 285.000 190.000 0.000 703.444 12 349.500 233.000 0.000 554.540 6 26 999.000 666.000 231.480 2964.620		MUNICIPAL		
8 285.000 190.000 0.000 763.444 12 349.500 233.000 0.000 554.540	666 294		Akola	ω
8 285.000 190.000 0.000 / os.+++ 12 349.500 233.000 0.000 554.540		CORPORATION		
8 285.000 190.000 0.000 / 0++++	233 198	AHMEDNAGAR	Ahmednagar	2
8 285.000 190.000 0.000 7.00.4444				
8 285.000 190.000 0.000 / 0 			0	
	190 175	SANGAMNER 1	Sanoamner	-
Lacs) Lacs) Lacs	OBC			•
(RS. (RS. Lacs) share (RS.	Dus including			No.
GUM I/A share Denenciary	EWS General	ULB/IA I	City	SI.

Annexure XXII-D: Salient details of 199 BLC (N) projects submitted by the State of Maharashtra

Rs. in lakhs

anna
1

	21	20	19	18	17	16	15	14	13	12	1	10
	<u> </u>			. <u></u>					<u>-</u>			
	Mouda	Nilanga	Ausa	Malkapur	Kagal	Jalgaon	Bhadgaon	Dondaicha	Sakhri	Mul	Jalgaon	Shindkhedraj a
	MOUDA NAGAR PANCHAYAT	NILANGA MUNICIPAL COUNCIL	AUSA MUNICIPAL COUNCIL	MALKAPUR MUNICIPAL COUNCIL	KAGAL MUNICIPAL COUNCIL	JALGAON MUNICIPAL CORPORATION	BHADGAON MUNICIPAL COUNCIL	DONDAICHA WARWADE MUNICIPAL COUNCIL	SAKHRI NAGAR PANCHAYAT	MUL MUNICIPAL COUNCIL	JALGAON - JAMOD MUNICIPAL COUNCIL	SHINDKHEDRAJ A MUNICIPAL COUNCIL
	18	42	129	33	89	211	123	85	42	87	102	149
>	17	37	127	23	64	188	85	78	29	84	86	41
	 د ـــر	ζ'n	<u>ح</u> ر	10	4	8	15	<u>ب</u>	6	2	13	107
	0	0	<u> </u>	0	0	15	23	N	7	–		
-	27.000	63.000	193,500	49,500	102.000	316.500	184.500	127.500	63.000	130.500	153.000	223.500
	18.000	42.000	129.000	33.000	68.000	211.000	123.000	85.000	42.000	87.000	102.000	149.000
	0.000	0.000	0.000	0.000	9.290	71.550	0.000	29.020	0.000	0.000	32.090	51.180
	59.650	190.680	568.245	113.900	294.180	903.560	300.120	367.840	141.460	290.600	386,980	651.150
	104.650	295.680	890.745	196.400	473.470	1502.610	607.620	609.360	246.460	508.100	674.070	1074.830
	10.800	25.200	77.400	19.800	40.800	126.600	73.800	51.000	25.200	52.200	61.200	89.400
L												

and

	33	32	31	30	29	28	27	26	25	24	23	22
	Murum	Mukhed	Degloor	Naigaon	Mahadulla	Nagpur	Bhivapur	Parseoni	Ramtek	Hingna	W2ndongri	WACI
	MUNICIPAL	MUKHED MUNICIPAL COUNCIL	DEGLOOR MUNICIPAL COUNCIL	NAIGAON NAGAR PANCHAYAT	MAHADULLA NAGAR PANCHAYAT	NAGPUR MUNICIPAL CORPORATION	BHIVAPUR NAGAR PANCHYAT	PARSEONI NAGAR PANCHAYAT	RAMTEK MUNICIPAL COUNCIL	HINGNA MUNICIPAL COUNCIL	WANDONGRI MUNICIPAL COUNCIL	MUNICIPAL COUNCIL
	278	500	700	500	67	113	76	161	128	383	127	ę
	264	497	508	375	42	84	76	121	116	313	84	đ
	13	دى	135	113	15	27	0	9	თ	17	28	5
ŀ	نيم ا	0	57	12	10	N	0	31	7	53	15	1
	417.000	750.000	1050.000	750.000	100.500	169.500	114.000	241.500	192.000	574.500	190.500	
	278.000	500.000	700.000	500.000	67.000	113.000	76.000	161.000	128.000	383.000	127.000	00.000
	0.000	0.000	0.000	0.000	0.000	0,000	0.000	0.000	0.000	0.000	0,000	
•	1220.420	2219.570	3097.620	2199.770	299.920	377.900	251.870	672.000	433.280	1697.450	550.350	
	1915.420	3469.570	4847.620	3449.770	316.670	660.400	441.870	10/4.500	753.280	2654.950	867.850	
	166.800	300.000	420.000	300.000	40.200	67.800	45.600	96.600	76.800	229.800	76.200	

	45		44		43		42		41			40			39			38			37		36		35			34	
Minutes of th	Venguria		Rahimatpur		Wai		Junnar		Bhor	ł		Lonavala			Parbhani			Manwath		C	Vikramgad		Vashi		Naldurg			Murum	
Minutor of the AS COMPINE ON TOTO	VENGURLA MUNICIPAL	COUNCIL	RAHIMATPUR	COUNCIL	WAI MUNICIPAL	MUNICIPAL	JUNNAR	COUNCIL	MUNICIPAT	COUNCIL	MUNICIPAL	LONAVALA	COUNCIL	MUNICIPAL	PARBHANI	COUNCIL	MUNICIPAL	MANWATH	PANCHAYAT	NAGAR	VIKRAMGAD	PANCHAYAT	VASHI NAGAR	COUNCIL	NALDURG	COUNCIL	MUNICIPAL	MURUM	COUNCIL
-	18		45		5		70		6/	ì		25			240			328			34		563		648			236	
	16		37		42		65		8			19			142			303			1		521		593			229	
ŀ	0		Ś		7		5		<u> </u>			5			98			14			0		34		48			0	
	C1		ŝ				0		C)		1	- ··		12			11			33		8		7	:		1	
	27.000		67.500		75.000		105.000		00500	•		37.500			360.000			492.000			51.000		844.500		972.000			354.000	
	18.000		45.000		50.000		70.000		07,000)		25.000			240.000			328.000			34.000		563.000		648.000			236.000	
	0.000		0.000		0.000		24.390		24.240			9.620			49.820	<u> </u>		0.000			0.000		0.000		0.000			0.000	
	60,790		151.400		167.970		312.710		517.278			129.970			1060.800	* ***		1384.816		•	112.680		2957.430		3403.940			1036.040	
	105.790		263.900		292.970		512.100		010'60C			202.090			1710.620			2204.816			197.680		4364.930		5023.940			1626.040	
	10.800		27.000		30.000		42.000		40.200			15.000			144.000			196.800			20.400		337.800		388.800			141.600	
	L	1		ł		<u> </u>				1			L													1.			

Curter-

019

47 46 54 4 52 <u>ح</u> Ş 49 48 56 ដ្ 53 Digras Ashti Karjat Ralegaon Wani Maregaon Zari Manora Kurduwadi Darwha Murbad ZARI (JAMNI) MUNICIPAL MUNICIPAL DIGRAS MANORA PANCHAYAT MURBAD COUNCIL MUNICIPAL KURDUWADI COUNCIL NAGAR PANCHAYAT NAGAR MAREGAON MUNICIPAL COUNCIL COUNCIL MUNICIPAL COUNCIL MUNICIPAL PANCHAYAT (KARJAT NAGAR PANCHAYAT RALEGAON COUNCIL MUNICIPAL WANI DPR-2)COUNCIL COUNCIL DARWHA ASHTI NAGAR 377 449 580 217 110 503 8 175 50 149 154 377 37 311422 144 101 105 ŝ 8 336 1144 1 ~1 4 30 34 4 13 14 ස 39 39 0 ŝ ω 4 ស្ត 112 \mathbf{N} 8 34 4 27 <u>نم</u> 27 75.000 99.000 673.500 262.500 565.500 870.000 754.500 231.000 325.500 223.500 165.000 66.000 50.000 377.000 580.000 110.000 449.000 175.000 217.000 149.000 503.000 154.000 0.000 0.000 0.000 0.000 0.000 0.000 34.610 0.000 45.880 0.000 0.000 679.960 417.340 652.810 233.480 2023.780 480.010 228.250 989.870 2360.470 1753.240 2611.610 963.390 353.250 1052.460 1037.810 398.480 3146.280 2695.740 726.950 3617.970 4061.610 1532.370 30.000 89.400 66.000 92.400 39.600 301.800 226.200 348.000 269.400 105.000 130.200

Carly

heren

67	99	65	64	63	62	61	6	59	58	57
Gangapur	Amravati	Warud	Barshi	Bhatkuli	Telhara	Akola	Shirdi	Shevgaon	Rahata	Pathardi
GANGAPUR NAGAR	AMRAVATI MUNICIPAL CORPORATION (DPR - 3)	WARUD MUNICIPAL COUNCIL	BARSHI TAKLI NAGAR PANCHAYAT	BHATKULI MUNICIPAL COUNCIL	TELHARA MUNICIPAL COUNCIL	AKOLA MUNICIPAL CORPORATION	SHIRDI NAGAR PANCHAYAT	SHEVGAON MUNICIPAL COUNCIL (DPR- 3)	RAHATA MUNICIPAL COUNCIL (2ND DPR)	PATHARDI MUNICIPAL COUNCIL (DPR- 2)
140	637	128	472	199	314	245	110	475	220	257
126	487	118	366	188	293	141	55	342	150	227
7	136	6	66	ω	17	91	26	32	30	4
7	14	4	7	8	4	13	29	101	40	26
210.000	955.500	192.000	708.000	298.500	471.000	367.500	165.000	712.500	330.000	385.500
140.000	637.000	128.000	472.000	199.000	314.000	245.000	110.000	475.000	220.000	257.000
0.000	0.000	41.290	0.000	0.000	0.000	84.700	0.000	0.000	0.000	0.000
505.540	1756.780	505.730	1584.680	691.280	1091.690	1081.450	389.960	2328.690	1067.000	1400.260
855.540	3349.280	867.020	2764.680	1188,780	1876.690	1778.650	664.960	3516.190	1617.000	2042.760
84.000	382.200	76.800	283.200	119.400	188.400	147.000	66.000	285.000	132.000	154.200

	77	76	75	74	73	72	71	70	69	89	
Minutes of th	Arjuni	Dondaicha	Nagbhid	Bhadravati	Sangrampur	Lonar	Parli	Sillod	Phulambri	Kannad	
Minutes of the 43 CSMC/25.02.2019	ARJUNI NAGAR PANCHAYAT (DONDAICHA WARWADE NAGAR PARISHAD	NAGBHID NAGAR PARISHAD	BHADRAVATI MUNICIPAL COUNCIL	SANGRAMPUR NAGAR PANCHAYAT	LONAR MUNICIPAL COUNCIL	PARLI VAIJNATH NAGAR PARISHAD	SILLOD MUNICIPAL COUNCIL (DPR- 3)	PHULAMBRI NAGAR PANCHAYAT (DPR - 3)	MUNICIPAL COUNCIL (DPR-	PARISHAD (DPR-
ίΟ	105	65	513	220	173	60	799	330	140	70	
	62	62	305	155	168	52	693	300	109	64	
	27	22	70	47	22		36	10	11	6	
2	16		138	18	ر ې		5	, 20	17	0	
	157.500	9/.500	769.500	330.000	259.500	90.000	1198.500	495.000	210.000	105.000	
	105.000		513.000	220.000	1/3.000	60.000	20 000 20 000	330.000	140.000	70.000	
	34.800	24.070	22 170	0.000	0.000		0,000	0.000	0.000	0.000	
	+ 3+,700	424 700	2203.040	780.340	373.170	E02 770	2000.110	1490.550	502.600	349.060	
	000.20	732 060	465.570	1330.340	TOPOLO	1026 270	354 520	2321-330 4865-910	852.600	524.060	
		63.000	39.000	107 900 2007 900		103 800	36.000	170.000	100 000	42.000	

le les

	8	8	84	83	82 82	<u>8</u>	8	79	78	
Minutes of th	Bhokardan	Badnapur	Savda	Pachora	Kalamnuri	Aundha	Tirora	Salekasa	Gondia	
Minutes of the 43 CSMC/25.02.2019	BHOKARDAN MUNICIPAL COUNCIL (DPR - 2)	BADNAPUR NAGAR PANCHAYAT (DPR-1)	SAVDA MUNICIPAL COUNCIL	PACHORA NAGAR PARISHAD (DPR-2)	KALAMNURI MUNICIPAL COUNCIL	AUNDHA NAGNATH NAGARPANCHA YAT	TIRORA MUNICIPAL COUNCIL (DPR- II)	SALEKASA NAGAR PANCHAYAT (DPR -2)	GONDIA MUNICIPAL COUNCIL (DPR-2	DPR-2)
	210	780	237	171	238	645	189	165	520	
	169	516	224	140	230	576	161	91	377	
B.	32	103	7	20	6	21	10	13	120	
hur	و	161	6	 	2	48	18	61	23	
J	315.000	1170.000	355.500	256.500	357.000	967.500	283.500	247.500	780.000	
	210.000	780.000	237.000	171.000	238.000	645.000	189.000	165.000	520.000	
	0.000	0.000	0.000	0.000	0.000	0.000	0.000	54,530	175.500	
	987,630	3611.010	623.070	475.640	911.540	1985.955	809.490	678.150	2210.000	
	1512.630	5561,010	1215.570	903.140	1506.540	3598.455	1281.990	1145.180	3685.500	
	126.000	468.000	142.200	102.600	142.800	387.000	113.400	99.000	312.000	
L		-		·					L	

1	98	97	96	95	94	93	92	91	06	68	88	87
Minutes of th	Dharmabad	Biloli	Bhokar	Kankan	Kuhi	Manwath	Deoni	Latut	Panhala	Mantha	Jafrabad	Ghansawangi
Minutes of the 43 CSMC/25.02.2019	DHARMABAD MUNICIPAL COUNCIL (2ND	BILOLI NAGAR PARISHAD (DPR-1)	BHOKAR MUNICIPAL COUNCIL (DPR-2)	KANKAN PIMPRI MUNICIPAL COUNCIL	KUHI NAGAR PANCHAYAT (DPR-3)	MANWATH NAGAR PARISHAD	DEONI NGAR PANCHAYAT	LATUR MUNICIPAL CORPORATION	PANHALA NAGAR PARISHAD (DPR -2)	MANTHA NAGAR PANCHAYAT	JAFRABAD NAGAR PANCHAYAT	GHANSAWANGI NAGAR PANCHAYAT
U	206	245	152	4	36	673	525	488	10	1500	750	850
	154	118	118	41	34	614	463	4/0	10	1164	500	560
	13	9	20	 	2	49	22	14	c	273	142	72
	39	118	14	22	0	10	8	4	. c	63	108	218
er l	309.000	367.500	228.000	66.000	54.000	1009.500	787.500	/32.000	15.000	2250.000	1125.000	1275.000
	206.000	245.000	152.000	44.000	36.000	673.000	525.000	400.UUU		1500.000	750.000	850.000
	0.000	0.000	0.000	0.000	0.000	0.000	0.000	0.000		0.000	0.000	0.000
·	1066.150	1195.970	657.400	145.820	122.710	2841.410	2206.950	1007.700	55.140 1627 700	7700.250	3314.630	4363.480
	1581.150	1808.470	1037.400	255.820	212./10	40 <u>2</u> 0.210	33/9.430		J0.1 TV	11450.250	060.6816	6488.480
	123.600	147.000	91.200	26,400	21.000	403.000	313,000	34 5 000	202 202	5 000.000		510.000

le

										=	, — —
	108	107	106	105	104	103	102	101	100	99	
Minutes of th	Gangakhed	Dahanu	Jawhar	Paranda	Tuljapur	Bhoom	Lohara	Mudkhed	Nanded	Kandhar	
Minutes of the 43 CSMC/25.02.2019	GANGAKHED MUNICIPAL COUNCIL (DPR - 2)	DAHANU MUNICIPAL COUNCIL	JAWHAR MUNICIPAL COUNCIL	PARANDA MUNICIPAL COUNCIL.	TULJAPUR MUNICIPAL COUNCIL	BHOOM MUNICIPAL COUNCIL	LOHARA NAGAR PANCHAYAT (DPR-1)	MUDKHED MUNICIPAL COUNCIL	NANDED WAGHALA MUNICIPAL CORPORATION	KANDHAR MUNICIPAL COUNCIL	DPR)
Ū.	150	121	61	665	200	512	291	113	2120	60	
	114		8	502	174	452	187	84	1647	55	
	12	0	6	105	21	54	53	26	436		
la	24	120	47	58	5	9	51	3	37	0	
14	225.000	181.500	91.500	997.500	300.000	768.000	436.500	169.500	3180.000	90.000	
	150.000	121.000	61.000	665.000	200.000	512.000	291.000	113.000	2120.000	60.000	
	0.000	0,000	0.000	0.000	0.000	0.000	0.000	0.000	219.100	0.000	
	461.330	401.000	206.700	2869.140	814.360	2689.530	1649.680	453.770	9306.800	296.506	
	836,330	703.500	359.200	4531.640	1314.360	3969.530	2377.180	736.270	14825.900	446.506	
	90.000	72.600	36,600	399.000	120.000	307.200	174.600	67.800	1272.000	36,000	
			L	·							

Res

Drake Drake <th< th=""><th>ſ</th><th></th><th>119</th><th>118</th><th>;</th><th></th><th>117</th><th>1</th><th></th><th>116</th><th></th><th>117</th><th>- - л л</th><th></th><th></th><th>114</th><th></th><th></th><th>113</th><th></th><th></th><th></th><th>112</th><th></th><th>-</th><th>111</th><th></th><th></th><th>110</th><th></th><th>109</th><th></th></th<>	ſ		119	118	;		117	1		116		117	- - л л			114			113				112		-	111			110		109	
$ \begin{array}{ c c c c c c c c c c c c c c c c c c c$			Samudrapur	Barshi	-		Solapur			Karmala		TOTORACI	Korenann		3	Karad		(Tasgaon				Kavthe			Pmrda			Parbhani		Palam	•
326 146 41 769.500 513.000 106.500 2267.460 3656.460 6 2319 109 8 3654.000 2436.000 0.000 2616.480 8706.480 51 14 8 109.500 73.000 0.000 462.160 644.660 51 14 8 109.500 70.000 0.000 246.50 421.650 60 9 1 105.000 70.000 0.000 246.650 421.650 60 14 30 75.000 50.000 0.000 246.650 421.650 18 1 1 30.000 20.000 0.000 73.310 123.310 178 8 0 279.000 186.000 9.300 746.000 1220.300 178 8 0 279.000 186.000 9.300 3428.460 5318.460 79 16		NAGAR PANCHAYAT	SAMUDRAPUR	MUNICIPAL COUNCIL		CORPORATION	SOLAPUR	COUNCIL	MUNICIPAL	KARMALA	PANCHAYAT	NAGAR	KOREGAON	COUNCIL	MUNICIPAL	KARAD	COUNCIL	MUNICIPAL	TASGAON	PANCHAYAT	NAGAR	MAHANKAL	KAVTHE	TALUKA	VELLE & BHOR	PMRDA IN	CORPORATION	MUNICIPAL	PARBHANI	DPR-2)	PALAM NAGAK PANCHAYAT (TAT ANANTA DAD
6 146 41 769.500 513.000 106.500 2267.460 3656.460 19 109 8 3654.000 2436.000 0.000 2616.480 8706.480 14 8 109.500 73.000 0.000 462.160 644.660 9 1 105.000 70.000 0.000 462.160 644.660 14 8 109.500 70.000 0.000 246.650 421.650 9 1 105.000 70.000 0.000 246.650 421.650 14 30 75.000 50.000 0.000 175.540 300.540 11 1 30.000 20.000 0.000 73.310 123.310 123.310 123.310 123.310 123.310 123.310 123.310 12 61 13 136.000 91.000 0.000 333.060 560.560 22 61 13 162.000 108.000 0.000 3428.460 5318.4			108	700	736		186			91		Į	20			S			70				73			2436			513		412	112
41 769.500 513.000 106.500 2267.460 3656.460 8 3654.000 2436.000 0.0000 2616.480 8706.480 8 109.500 73.000 0.000 261.6480 8706.480 1 105.000 70.000 0.000 462.160 644.660 30 75.000 70.000 0.000 246.650 421.650 1 105.000 70.000 0.000 246.650 421.650 30 75.000 50.000 0.000 175.540 300.540 1 30.000 20.000 0.000 73.310 123.310 1 30.000 91.000 0.000 333.060 560.560 3 136.500 91.000 0.000 3428.460 5318.460 13 1134.000 756.000 0.000 367.000 637.000 13 162.000 108.000 0.000 367.000 637.000			79	200	602		178			28		I	18			6			60				51			2319			326		212	170
769.500 513.000 106.500 2267.460 3656.460 3654.000 2436.000 0.000 2616.480 8706.480 109.500 73.000 0.000 462.160 644.660 105.000 70.000 0.000 246.650 421.650 105.000 70.000 0.000 175.540 300.540 30.000 20.000 0.000 73.310 123.310 136.500 91.000 0.000 333.060 560.560 279.000 186.000 9.300 746.000 1220.300 1134.000 756.000 0.000 3428.460 5318.460 162.000 108.000 0.000 367.000 637.000			16	Q,	-7		~~~~			دن			1	!		14			9				14			109			146	•	120	102
513.000 106.500 2267.460 3656.460 2436.000 0.000 2616.480 8706.480 73.000 0.000 462.160 644.660 70.000 0.000 246.650 421.650 70.000 0.000 175.540 300.540 20.000 0.000 175.540 300.540 91.000 0.000 73.310 123.310 186.000 9.300 746.000 1220.300 108.000 0.000 3428.460 5318.460 108.000 0.000 367.000 637.000			13	t	13		0			دس			1			30			1			-	~~~			¢			41		c	Ø
) 106.500 2267.460 3656.460 00 0.000 2616.480 8706.480 0.000 462.160 644.660 0.000 246.650 421.650 0.000 175.540 300.540 0.000 73.310 123.310 0.000 333.060 560.560 0 9.300 746.000 1220.300 0 0.000 3428.460 5318.460 0 0.000 367.000 637.000			162.000		1134 000		279.000			136.500			30.000			75.000			105.000		-		109.500			3654.000			769.500		010.000	618 000
2267.460 3656.460 2616.480 8706.480 462.160 644.660 246.650 421.650 175.540 300.540 73.310 123.310 746.000 1220.300 746.000 1220.300 3428.460 5318.460 367.000 637.000			108.000		756.000		186.000			91.000			20.000			50.000			70.000				73.000			2436.000			513.000			412 000
3656.460 8706.480 644.660 421.650 421.650 560.560 560.560 1220.300 1220.300 5318.460 637.000			0.000		0.000		9.300	>>>>>>>>>>>>>>>>>>>>>>>>>>>>>>>>>>>>>>>		0.000			0.000			0.000			0.000)))			0.000			0.000	>		106.500			0.000
			367.000		3428.460		/40.000			333.060			73.310			175.540			246.650				462.160			2616.480			2267.460			2171.240
307.800 1461.600 43.800 42.000 42.000 12.000 112.000 111.600 453.600 64.800			637,000		5318.460	E	1220,000	1000 2000		560.560	1 \> 1		123.310			300.540			421.650	121 / 72			044.060			8706.480	107 107		3656,460	2		3201.240
			64.800		453.600		111.000	111 600		34.000			12.000			30.000			42.000	**	_		45.800	22000		1401.000	11/1 /000	.	307.800	000 506		247.200

ſ		130			129		071	3		127			126			125				124		••···	123		_	122			121	120
		Akola			Akola		Washi	W7-1:		Bodwad			Pusad			Pusad				Umarkhed		c	Mahagaon		0	Manerulpir			Palus	Seloo
	MUNICIPAL CORPORATION (DPR 10)	AKOLA	(DPR 11)	CORPORATION	AKOLA	(DPR 2)	PANCHAYAT	COUNCIL	MUNICIPAL	BODWAD	COUNCIL	MUNICIPAL	PUSAD	COUNCIL	MUNICIPAL	PUSAD	3	COUNCIL (DPR -	MUNICIPAL	UMARKHED	PANCHAYAT	NAGAR	MAHAGAON	COUNCIL	MI INICIPAT	MANGRULPIR	COUNCIL	MUNICIPAL	PALUS	SELOO NAGAR PANCHAYAT
-		709			182		¢UC	300		75			98			96				221			401			181			43	62
		503			84			353	- , - •	63			2			78				194			319			177			4 0	61
		191			90			<u>.</u>		8			84			15				16			69			1			2	0
		15			80		1	 ວ		4			0			ω				11			13		1	ω			<u>н</u>	1
		1063.500			273.000		0,0,0,0			112.500			129.000			144.000				331.500			601.500			271.500			64.500	93.000
		709.000			182.000		202000	000		75.000			86.000			96.000				221.000			401.000			181.000			43.000	62.000
-		246.000			63.040	· · · · · · · · · · · · · · · · · · ·	0.000	2000		0.000			0.000			0.000			-	0.000			0.000			0.000			0.000	0.000
		3281.250			805.870		2007.270	2024 200		258.770			371.004			414.144				1046.320			1801,690			637.300			142.510	215.690
		5299.750			1323.910		2730.170	2056 700		446.270			586.004			654.144				1598.820			2804.190			1089.800			250.010	370.690
		425.400			109.200		221.TOO	771 400		45.000			51.600			57.600				132.600			240.600			108.600			25.800	37.200

and -

ander

	142	, ,41		140	139	138		137		136		135		134		133		132		131
	Shendurjanag hat	INALLOUTA	Mandura	Rahuri	Ghatanji	Ambejogai		Ambad		Partur		Akola		Kalamb		Achalpur		Nandura		Akkalkot
	SHENDURJANAG	MUNICIPAL COUNCIL (DPR 3)	NANDURA	RAHURI NAGAR PARISHAD	GHATANJI MUNICIPAL COUNCIL	AMBEJOGAI MUNICIPAL COUNCIL	COUNCIL	AMBAD	COUNCIL	PARTUR MUNICIPAL	CORPORATION	AKOLA MUNICIPAL	COUNCIL	KALAMB	COUNCIL	ACHALPUR	COUNCIL	NANDURA MUNICIPAL	COUNCIL	AKKALKOT
	159		101	460	275	4		656		902		600		27.2		81		85		109
	144		93	361	208	¥	2	536		782		010	2	224		75		72		104
+	22		6	56	35		, ,	64		23		102	3	35	1	0	, 	00		4
	13		2	43	32		>	У		9/			L L	13		0	>	 ک		F+
	238.500		151.500	000.069	412.500	111.000	111 000	984.000		1353.000		100:000		408.000		121.300	121 500	127.500		163.500
	159.000		101.000	400.000	2/3.000		04 000	000.000		902.000	2022			272.000		01.000	01 200	85.000		109.000
	00016	51 200	32.420	0.000			0000	0.000	2000	0.000			208.000	0.000	2000	0.000	0 000	71.720	000	14.320
	020.000	620 530	395.820	2010-20V	1221.010	1751 810	456.890	001-001-0	3436 460	TL/J.OLO	4175 810		2659.940	1247.000	1747 000		768 440	021.600	222 100	443.860
	1011.000	1077 330	680.740		3504 580	1030 310	691.890		5076.460		6430.810		4367.940	1741.000	1077 900		470 940		572 000	730.680
		95,400	60.000		276 000	165.000	56.400		393.600		541.200		360.000		163 200		48.600		51 000	65.400

and

152 151 150 153149 147 143 146 145 144 148 Nagpur Shrirampur Shirpur cq Shindkhedraj Goregaon Anjangaon Chalisgaon Akot Umri Mouda Anjangaon SHRIRAMPUR SHINDKHEDRAJ MUNICIPAL A MUNICIPAL NAGPUR RURAL MUNICIPAL SURJI MUNICIPAL SHIRPUR COUNCIL (NMR REGION) PANCHAYAT NAGAR GOREGAON ANJANGAON MUNICIPAL CHALISGAON WARWADE NMR REGION) MOUDA TEHSIL(DPR 2 COUNCI(DPR 2) COUNCIL (DPR 2) Nagar Parishadd (AKOT COUNCIL (DPR 2)COUNCIL(DPR 2) AnjangaonSurji COUNCIL **MUNICIPAL** MUNICIPAL UMRI DPR -3) COUNCIL 275£ 8 190 200 160 1026 340 835 386 100 225 50 134 16 109 141 3 920 198 767 258 **4**4 S 14 83 25 16 ы S 52 130 89 \$ 42 00 در) ŝ 54 4 12 13 30 63.000 412.500 99.000 300.000 285.000 240.000 510.000 579.000 150.000 1539.000 1252.500 42.000 66.000 275.000 190.000 200.000 160.000 1026.000 340.000 835.000 386.000 100.000 0.000 0.000 63.750 50.190 14.390 0.000 24.700 0.000 85.320 0.000236.360 218.730 182.750 799.900 754.800 569.360 367.500 3400.280 2639.660 1232.690 1912.630 1283.160 1920.190 302.140 383.730 1338.650 1304,990 969.360 642.200 5965.280 4963.520 2877.630 2218.480 96.000 39.600 25.200 60.000 165.000 114.000 120.000 615.600 501.000 231.600204.000

and

0.700	304.300	224.300	0.000	64.000	96.000	2	25	37	64	Hupari	Hupari	169
30 400	2042.000	3339.850	0.000	1004.000	1506.000	220	462	322	1004	Arvi	Arvi	168
61.800	598.850	341.350	0.000	103.000	154.500	102	0		103	Wada	Wada	167
31.800	319.490	186.990	0.000	53.000	79.500	30	6	14	53	Niphad	Niphad	166
66.000	639.550	364.550	0.000	110.000	165.000	0	—	109	110	Mowad	Mowad	165
60.000	581.410	331.410	0.000	100.000	150.000	10	19	71	100	Narkhed	Narkhed	164
45.600	441.870	251.870	0.000	76.000	114.000	7	4	65	76	Ramtek	Ramtek	163
106,200	1080.160	637.660	0.000	177.000	265.500	18		159	177	Warota	Watora	162
162.600	1588.100	910.600	0.000	271.000	406.500	J		265	271	Mohol	Mohol	161
29.400	284.890	162.390	0.000	49.000	73.500	1	6	42	49	Murgud	Murgud	160
60.000	587.080	337.080	0.000	100.000	150.000	2	J	93	100	Maindargi	Maindargi	159
45.000	442.870	255.370	0.000	75.000	112.500	0	11	64	75	Maindargi	Maindargi	158
69.600	680.110	390.110	0.000	116.000	174.000	0	27	89	116	Desaiganj	Desaiganj	157
39.000	377.920	215.420	0.000	65.000	97.500	4	0	61	65	Mohadi	Mohadi	156
314.400	3695.420	2385.420	0.000	524.000	786.000	49	89	386	524	GHATANJI MUNICIPAL COUNCIL (DPR 3)	Ghatanji	155
319.200	3706.040	2376.040	0.000	532.000	798.000	126	178	228	532	MAHADULLA NAGAR PANCHAYAT	Mahadulla	154

170 171	171	172	173	174	175	176	177	178	179	180	181	182	
]ejuri Madha	Madha	Pauni	Mohpa	Mahur	Sailu	Bhokar	Shirol	Karanja	Wada	Sadak	Ner	Ner	Minutes of th
Jejuri Madha	Madha	Pauni	Mohpa	Mahur Nagat panchayat	Sailu Municipal council	Bhokar Municipal Council	SHIROL MUNICIPAL COUNCIL	KARANJA MUNICPAL COUNCIL	WADA NAGAR PANCHAYAT	SADAK ARJUNI NAGAR PANCHAYAT	NER NABABPUR MUNICIPAL COUNCIL (DPR-2)	NER NABABPUR MUNICIPAL COUNCIL (DPR-3)	Minutes of the 43 CSMC/25.02.2019
26 132	132	142	53	265	220	48	178	208	54	137	138	105	U III
20 81	81	134	53	250	144	40	152	206	0	126	125	53	
49 6	49		0	8	56	5	20	0	0	ۍ ا	7	48	him
2 0	2	7	0	7	20	3	6	2	54	6	6	4	J_
39.000 198.000	198.000	213.000	79.500	397.500	330.000	72.000	267.000	312.000	81.000	205.500	207.000	157.500	
26.000	132.000	142.000	53.000	265.000	220.000	48,000	178.000	208.000	54.000	137.000	138.000	105.000	
0.000	0.000	0.000	0.000	0.000	0.000	0.000	0.000	0.000	0.000	0.000	0.000	0.000	
88.440	440.870	477.310	179.050	1173.950	1071.620	207.600	623.950	722.240	178.960	466.510	582.360	443.100	
153.440 770.870	770.870	832.310	311.550	1836.450	1621.620	327.600	1068.950	1242.240	313.960	809.010	927.360	705.600	
15.600	79.200	85.200	31.800	159.000	132.000	28.800	106.800	124.800	32.400	82.200	82.800	63.000	
	·	0.000 477.310 832.310	0.000 179.050 311.550	0.000 1173.950 1836.450	0.000 1071.620 1621.620	0.000 207.600 327.600	0.000 623.950 1068.950	0.000 722.240 1242.240	0.000 178.960 313.960	0.000 466.510 809.010	0.000 582.360 927.360	0.000 443.100 705.600	

					<u>.</u>	0			~	Minutes of the 43 CSMC/25.02.2019	Minutes of th	
54.000	598.140	373.140	0.000	90.000	135.000	0	22	88	06	MHASWAD MUNICIPAL COUNCIL	Mhaswad	193
18.000	1/4.420	99,420	0.000	30.000	45.000	<u> </u>	0	29	30	GADHINGLAJ MUNICIPAL COUNCIL	Gadhinglaj	192
58.800	574.320	329.320	0.000	98.000	147.000	12	23	63	86	JEJURI MUNICIPAL COUNCIL	Jejuri	191
85.200	966.460	565.440	46.020	142.000	213.000	8	13	121	142	AHMEDPUR MUNICIPAL COUNCIL	Ahmedpur	190
24.000	277.200	164.000	13.200	40.000	60.000	1	0	39	40	MOTALA NAGAR PANCHAYAT	Motala	189
133.200	1290.730	735.730	0.000	222.000	333.000	16	14	192	222	KAMPTEE TEHSIL(NMR REGION)	Kamptee	188
9.600	98.700	58.700	0.000	16.000	24.000	0	2	14	16	JAISINGPUR MUNICIPAL COUNCIL	Jaisingpur	187
31.200	340.840	216.840	0.000	52.000	78.000		7	4	52	MANGALVEDAM UNICIPAL COUNCIL	Mangalveda municipal	186
76.800	841.340	521.340	0.000	128.000	192.000	12	16	100	128	MURTIJAPUR MUNICIPAL COUNCIL (DPR-2)	Murtijapur	185
	1318.800	818.800	0.000	200.000	300.000	8	40	120	200	PATHRI MUNICIPAL COUNCIL (DPR-3)	Pathri	184
150,000	1653.750	1028.750	0.000	250.000	375.000	37	27	186	250	BARAMATI MUNICIPAL COUNCIL (DPR 2)	Baramati	183

lent

									`			
31950.00	349311.615	213799.955	2537.41	53250.00	79875.00	4309	7288	41653	53,250 41653	TOTAL	Total	
46.800	453.500	258.500	0.000	78.000	117.000	6	U	67	8/	(KuhiTahsil)	Nmrda	199
							ľ	ì	,		•	
145.200	1407.010	802.010	0.000	242.000	363.000	.24	33	185	242	NMRDA(HinganaT	Nmrda	198
										sil)		
139.200	1348.870	768.870	0.000	232.000	348.000	9	18	208	232	NMRDA(Umredtah	Nmrda	197
										COUNCIL		
	722.360	477.360	0.000	98.000	147.000				86	MUNICIPAL		
58.800						0	13	85		HADGAON	Hadgaon	196
										COUNCIL		
										MUNICIPAL		
80.400	782.490	447.490	0.000	134.000	201.000	13	19	102	134	VADGAON	Vadgaon	195
	-									COUNCIL		
										MUNICIPAL		_
111.000	1086.960	624.460	0.000	185.000	277.500	5	31	149	185	MALSHIRAS	Malshiras	194
				-								

and for

.

Minutes of the 43 CSMC/25.02.2019

,

SI. No. ы Region. Region. Gut No. 384/2, Village Bhawandi Haveli Dist Pune within PMRDA Through M/s Zen Spaces Co Haveli Dist Pune within PMRDA Gut No. 384/2, Village Bhawandi Through M/s Zen Spaces Co Name of Project Total DUs EWS 180 180 360 **EWS** Project (Rs. Lacs) 5536.80 2768.40 2768.40 Cost Assistance (Rs. Lacs) Central 270.00 540.00 270.00 360.00 180.00 Share 180.00 State (Rs. Lacs) Beneficiary (Rs. Lacs) Share 4636.80 2318.40 2318.40 **1st Installment** Assistance of Central (40%) 108.00108.00 216.00

and -

Minutes of the 43 CSMC/25.02.2019

Rs. in lakhs

Annexure XXIII: Salient details of 2AHP (PPP) projects submitted by the State of Maharashtra

ander

	0			J	7		6		ر ک		 4			<u>_</u>		<u>-</u> -							
					1						<u>+</u>		ن 			N		<u>د م</u>			•	°	ŝ.
otar frantiat f y 1 L110	Smart city Developers	CORPORATION S.V	MUNICIPAL	M/s Sai Essen	PCMC	Deeparth Infrastructure	PMRDA	P M Infraventures	MHADA NAGPUR	M/S. Madhav Infra	MHADA NAGPUR	Builders Pvt. Ltd	M/s.Sirsikar Develoners &		Pyt.Ltd	MHADA NAGPUR	Nıralalnlracıty(Ajmer) Pvt. Ltd	MHADA NAGPUR M/s					ULB/IA
25 in Meeting dated 25/06/2018	35 th Montine		39th 19/11/2018		39th 19/11/2018	26/09/2018	38 th	26/09/2018	38 th	25/06/2018	35 th	0102 / FO / FO	36 th 24/04/2018	2/ .1	0107 /00 /C7	35 th	25/06/2018	35 th				of CSMC	NO and Date
5U4	2		240		1188		937		1050		1000		800	2000		409		660	approval by CSMC	principle	per	houses as	EWS
1000	1600		240		822		703		1050		1140		232			475		324		DPR	per actual	proposed as	EWS DU"s
2400	2100		360		1233		1054.5		1575		1710		348			712.5		486			nce	Assista	Central
1600	1600		240		822		703		1050		1140		232			475		324				Share	State
123467.7	1001/77		2329.92		6056.759		5511.52		6163.5		9471.9		253228			4228.298		3006.691				Share	Beneficiary
52800	50000		2929.92		8111.76		7269.02		8788.50		12321.9		253808.00			5415.80		3816.69		Lacs	cost (Rs.	Project	EWS
960.00			144.00		493.20		421.80		630.00		684.00		139.20			285.00		194.40	(40%)	Assistance	of Central	Instalment	Ist

Annexure XXIV: Salient details of AHP-PPP projects submitted for ratification by the State Government of Maharashtra

Rs. in lakhs

		11			10
	M/s Sandeep Dwellers Pvt. Ltd	MHADA NAGPUR			Poddar Habitat pvt. Ltd
Total	26/09/2018	38 th	30/05/2015	dated	34 th meeting
9734		246		-	2700
14652		246			7820
21978		369			11730
14652		246			7820
468878.8		2614.57		_	123467.7
501508.83		3229.57			143017.67
8791.20		147.60			4692.00

Culen

м[.]